

Santa Clara County Office of Education

2021-2022
ANNUAL CHARTER
SCHOOLS DATA BOOK

CHARTER SCHOOLS DEPARTMENT OFFICE OF THE SUPERINTENDENT



2021-2022

ANNUAL CHARTER SCHOOLS DATA BOOK

Santa Clara County Board of Education



Victoria Chon
Board Vice President
Area 5: Majority portion of Santa Clara Unified,
Milpitas Unified, Orchard, Berryessa Union,
and corresponding portion of East Side
Union High school districts



Joseph Di Salvo
Board Member
Area 4: Majority portion of San José Unified,
a portion of Oak Grove and corresponding portion
of East Side Union High school districts



Grace H. Mah
Board Member

Area 1: Palo Alto Unified, Los Altos, Mountain View
Whisman, Mountain View-Los Altos Union High school
districts and a majority portion of Sunnyvale school
district and the corresponding portions of
Fremont Union High school district



Rosemary Kamei
Board Member
Area 3: Campbell Union, Luther Burbank,
Moreland Union and Campbell Union High school
districts and a small portion of San José Unified
and Santa Clara Unified



Peter Ortiz
Board President
Area 6: Alum Rock, Mt. Pleasant, and
Franklin-McKinley and corresponding portion
of East Side Union High school districts and
a small portion of San José Unified



Board Member

Area 7: Morgan Hill Unified, Gilroy Unified, Evergreen, and a portion of Oak Grove and corresponding portion of East Side Union High school districts

Claudia Rossi



Board Member

Area 2: Cupertino Union, Lakeside Joint, Loma Prieta
Joint Union, Los Gatos Union, Saratoga Union, and
Los Gatos-Saratoga Joint High school district and
small portions of Santa Clara Unified and Sunnyvale
and the corresponding portion of Fremont Union High



A Message from the Santa Clara County Board of Education and the County Superintendent of Schools

Charter schools are public schools funded by the state. County Boards of Education such as the Santa Clara County Board of Education (SCCBOE) have the authority to approve or deny charter school petitions on appeal from school districts, authorize countywide charter schools, and renew charter petitions. The SCCBOE is currently the authorizing agency for 22 charter schools in Santa Clara County.

For the educators, students, parents/guardians, and communities of these 22 schools, the 2019–20 and 2020–21 school years presented unprecedented challenges, as the schooling experience was disrupted and different from any other year due to the impacts of the novel coronavirus disease 2019 (COVID-19) pandemic. Like its charter school partners, the Santa Clara County Office of Education (SCCOE) remained committed to serving, inspiring, and promoting student and public school equity and success. In support of this effort, the County Office of Education coordinated COVID-19 testing, vaccines, and personal protective equipment for students and educators. SCCOE also worked to ensure all public schools, including charter schools, had the information and guidance needed to safely return to in-person learning for the 2021-22 school year. SCCOE also maintained its oversight and monitoring duties to ensure students enrolled at SCCBOE-authorized charter schools continued to have access to high-quality education.

Despite the truly remarkable efforts of SCCBOE-authorized charter schools on behalf of the approximately 10,900 students they serve, the collection of evidence regarding student academic performance was no exception to the disruption caused by the pandemic. While all public schools were required to report the assessment results about student performance for the 2020-21 school year, California, recognizing the challenges schools faced in administering the state assessment during the pandemic, allowed flexibility to schools and districts that could not viably administer the CAASPP test. To collect evidence of how students fared during the pandemic, schools were required to either administer the CAASPP or one of several local assessments that met specific criteria.

In the ninth edition of our Annual Charter School Data Book (2021-22), we highlight information of vital interest to the performance and progress of the SCCBOE-authorized charter schools. The information and data provided has been obtained from the California Department of Education and the respective charter schools. Due to the flexibility offered to schools in 2020-21 in gathering student performance data, the summative assessment data from the Smarter Balance Assessment Consortium (SBAC) and the 2020 and 2021 California Schools Dashboard data are not available. Where appropriate, we have used current demographic data and the most up-to-date student performance data available from the California Department of Education (DataQuest). The self-reported data contributed by individual charter is current as of February 2022.

In this time of disrupted data and assessment flexibility, we caution against making comparisons among the data for different schools or comparing the 2020-21 data to the results for prior years. Interpretations regarding the 2020-21 ELA, mathematics, and science assessment results should be made with explicit caution, keeping in mind the specific context and conditions of the learning experience at each school.

Sincerely,

Dr. Mary Ann Dewan

County Superintendent of Schools

Wary an Dewan

Peter Ortiz, President
County Board of Education

Contents

SCCOE Charter Schools Snapshot
Charter School Enrollment
Charter School Demographics
Santa Clara County District Demographics
Student Performance
Student Performance
2018-19 California School Dashboard Charter Information
2018-19 California School Dashboard District Information
Special Education: Students with Individualized Education Plans (IEPs)
Charter School Suspension & Expulsion Report
2020-2021 Charter School Financial Status
Santa Clara County Enrollment
ACE Empower Academy
Alpha Public Schools: Cornerstone Academy Preparatory School
Alpha Public Schools: José Hernández School
Bullis Charter School
Discovery Charter School I
Discovery Charter School II
Downtown College Prep (DCP): Alum Rock
Opportunity Youth Academy (OYA)
Rocketship Alma Academy
Rocketship Academy for Brilliant Minds
Rocketship Discovery Prep
Rocketship Fuerza Community Prep
Rocketship Los Sueños Academy
Rocketship Mateo Sheedy
Rocketship Rising Stars Academy
Rocketship Sí Se Puede
Summit Public Schools: Denali
Summit Public Schools: Tahoma
Sunrise Middle School
University Prep Academy
Voices College-Bound Language Academy at Morgan Hill
Voices College-Bound Language Academy at Mt. Pleasant
SCCBOE Authorizer Petition History
Selected Text From Charter School-Related Education Codes
Acronyms
Informational Sources
Acknowledgements
2021-22 SCCOE Charter Schools Directory

SCCOE Charter Schools Snapshot























For the current school year (2021-22), the SCCBOE did not review renewal petitions due to the Governor's approval of Assembly Bill 130 which extends the terms of all charter schools whose terms expire on or between January 1, 2022, and June 30, 2025, inclusive, by two years.

Authorized Grade Level

1	TK-4	
7	TK-5	
5	TK-8	
2	K-8	
2	5-8	
2	6-12	
1	7-12	
2	9-12	

22 Charter Schools 10,888 Students Enrolled

3.5%	African American
20.9%	Asian
58.8%	Hispanic
9.0%	White
37.6%	English Learners
55.3%	Socioeconomically Disadvantaged

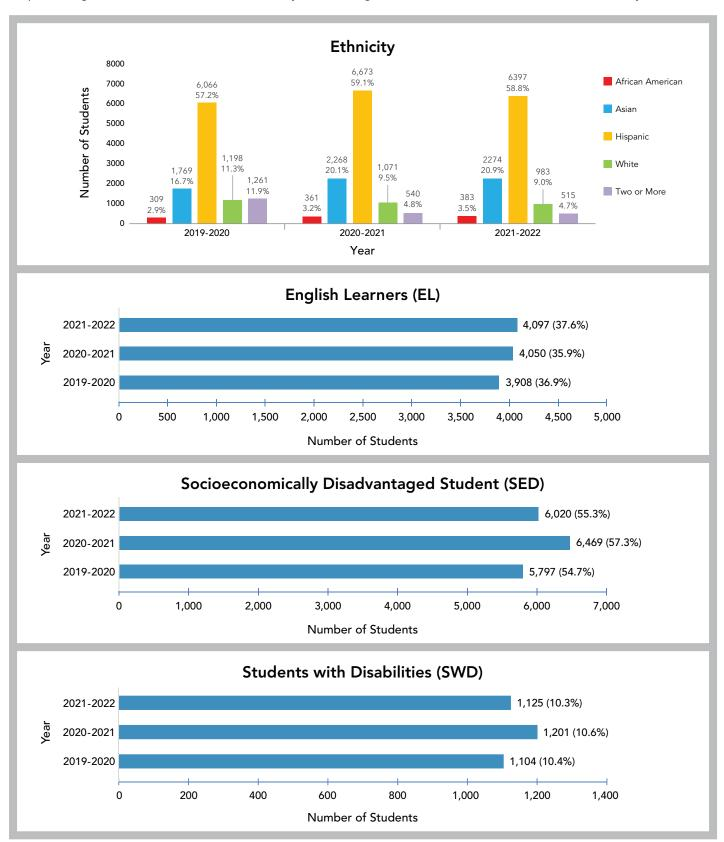
Total Charter School Revenues \$157,320,123**

Total Charter School Expenditures \$142,747,905**

Source: 2021-22 California Department of Education, available at http://dq.cde.ca.gov/dataquest ** Refer to chart on page 14 "2020-21 School Financial Status"

Charter School Enrollment

SCCBOE-authorized charter school enrollment generally reflects a higher percentage of students who are identified as Hispanic, English Learners, and socioeconomically disadvantaged than enrollment in other Santa Clara County districts.



Source: California Department of Education, available at http://dq.cde.ca.gov/dataquest

Charter School Demographics

		E	nrollme	ent	Africa	an Ame	rican		Asian		ŀ	lispani	С		White			SED			EL	
	Grades				19-20	20-21	21-22	19-20	20-21	21-22	19-20	20-21	21-22	19-20	20-21	21-22	19-20	20-21	21-22	19-20	20-21	21-22
School	Served	19-20	20-21	21-22		%			<u>%</u>			%			%			L			%	
ACE Empower Academy ²	5 to 8	244	223	208	0.0	0.4	0.0	0.8	0.9	0.5	98.0	97.3	98.1	0.4	0.4	0.5	96.7	92.4	88.5	57.8	52.5	59.1
Alpha: Cornerstone ²	TK to 8	543	521	521	0.7	1.3	1.5	53.8	55.1	56.8	31.5	32.6	29.9	4.1	1.7	2.3	69.4	59.3	51.4	39.0	30.7	32.6
Alpha: José Hernández ²	TK-2, 5 to 8	339	378	412	0.6	0.5	0.5	4.1	4.2	3.2	58.7	90.5	92.7	33.3	2.1	1.0	92.0	92.3	93.2	65.8	57.1	61.9
Bullis Charter ²	TK to 8	1039	1093	1067	0.5	0.4	0.2	51.9	55.1	56.8	3.9	3.3	4.4	22.5	21.3	19.6	1.4	1.7	1.3	5.7	6.7	5.7
Discovery I ²	K to 8	714	669	614	2.2	1.0	1.0	3.4	4.8	4.2	88.9	89.2	88.1	1.3	1.0	1.1	77.9	80.0	79.3	28.6	33.0	34.5
Discovery II ²	TK to 8	569	553	537	4.6	6.5	7.4	36.9	33.3	35.6	15.1	14.5	12.7	36.9	34.4	31.7	7.2	9.4	8.0	13.7	13.0	15.5
DCP-Alum Rock ²	6 to 12	535	574	541	3.4	3.8	4.3	16.1	19.2	20.9	26.0	22.6	24.0	40.2	37.8	34.4	10.1	11.0	10.2	8.8	8.0	7.6
Opportunity Youth Academy ¹	9 to 12	367	310	308	4.9	4.8	5.5	1.1	2.6	1.0	88.3	87.4	87.7	3.3	2.6	2.6	77.9	80.6	89.0	31.1	27.7	21.1
Rocketship Alma Academy ¹	TK to 5	509	514	516	6.3	8.0	8.7	3.3	2.9	3.3	86.1	84.8	83.5	2.0	2.1	2.3	80.4	82.7	77.1	53.8	55.6	59.7
Rockesthip Brilliant Minds ¹	TK to 5	635	606	524	1.3	1.3	1.3	11.3	14.9	15.6	79.1	77.6	77.9	0.6	0.5	1.3	80.3	82.5	76.7	55.6	56.6	57.8
Rocketship Discovery Prep ¹	TK to 5	506	521	464	1.0	1.9	1.9	12.8	15.2	14.7	79.6	77.0	79.7	1.4	1.3	1.5	80.6	79.3	74.1	59.9	58.0	61.4
Rocketship Fuerza ²	TK to 5	623	631	578	0.2	0.6	0.5	12.5	15.1	14.7	80.1	77.3	77.9	1.0	1.1	1.4	81.9	76.7	71.8	62.0	61.2	64.9
Rocketship Los Sueños¹	TK to 5	452	452	400	0.7	1.3	0.5	7.3	6.6	6.5	86.7	87.8	89.8	0.9	0.4	1.0	87.4	88.5	86.0	56.2	52.7	62.8
Rocketship Mateo Sheedy ²	TK to 5	532	511	479	10.0	11.9	13.4	4.5	6.5	5.2	79.7	77.5	77.5	0.4	0.6	1.9	85.0	82.6	76.6	50.8	55.6	57.8
Rocketship Rising Stars ²	TK to 4	630	616	608	1.6	1.5	2.1	28.4	29.2	32.6	63.8	64.0	62.3	1.0	0.8	0.2	67.3	74.7	72.4	56.2	54.5	60.0
Rocketship Sí Se Puede ²	TK to 5	400	379	330	1.0	1.3	1.8	7.0	7.9	7.9	86.8	86.5	83.6	1.8	1.8	3.6	86.3	85.8	83.6	62.8	65.2	68.8
Summit: Denali ¹	6 to 12	609	634	677	1.0	1.1	1.0	18.2	19.9	22.3	32.7	32.3	33.4	30.2	27.8	25.1	28.7	29.8	25.6	9.7	10.3	8.6
Summit: Tahoma ²	9 to 12	340	470	371	2.9	2.8	3.2	12.9	14.3	13.2	46.5	51.5	49.6	22.6	18.9	21.8	32.4	34.7	29.4	9.4	12.6	8.9
Sunrise Middle School ²	5 to 8	267	260	289	1.1	1.5	0.7	0.4	2.3	3.1	91.0	91.5	91.7	0.4	2.3	2.1	91.4	92.3	87.5	54.3	51.2	50.2
University Prep Academy ¹	7 to 12	698	702	716	12.5	13.8	15.9	38.7	39.0	40.1	26.1	25.2	22.9	12.3	10.4	8.7	30.4	34.0	32.5	4.3	5.3	5.6
Voices: Morgan Hill ²	TK to 7	309	363	392	0.3	0.3	0.0	0.0	0.3	0.5	97.4	97.8	98.2	1.9	1.4	1.0	75.7	71.3	78.1	61.8	55.6	60.5
Voices: Mount Pleasant ²	TK to 7	286	315	336	0.3	0.3	0.3	0.3	0.3	0.0	95.5	96.2	98.5	1.4	1.3	0.9	77.3	53.0	74.7	49.0	44.8	54.5
		11146	11295	10888	2.6	3.0	3.3	14.8	15.9	16.3	65.5	66.6	66.6	10.0	7.8	7.5	64.4	63.4	62.1	40.7	39.5	41.8

Source: California Department of Education, available at http://dq.cde.ca.gov/dataquest

¹Countywide - Defined in Education Code Section 47605.5 or see page 67.

 $^2\mbox{District}$ Appeal - Defined in Education Code Section 47605(k) or see page 64.

Santa Clara County District Demographics

	ı	Enrollmer	nt	Africa	an Ame	rican		Asian		ŀ	lispani	C		White			SED			EL	
				19-20	20-21	21-22	19-20	20-21	21-22	19-20	20-21	21-22	19-20	20-21	21-22	19-20	20-21	21-22	19-20	20-21	21-22
District	19-20	20-21	21-22		%			%			%			%			%			%	
Alum Rock Union Elementary	10,264	9,850	9,226	1.2	1.0	1.1	12.1	12.1	11.9	78.0	78.5	78.6	2.1	1.6	1.5	82.7	79.1	78.3	36.5	37.1	42.0
Berryessa Union Elementary	6,842	6,534	6,258	1.3	1.2	1.4	52.8	53.6	52.4	23.5	22.9	24.0	4.7	4.5	4.6	31.2	28.9	30.2	30.3	23.8	27.3
Cambrian	3,366	3,172	2,985	2.2	2.2	2.0	20.4	21.8	22.1	22.9	23.7	26.0	39.8	37.1	34.3	15.9	13.6	13.7	12.8	11.4	13.0
Campbell Union	6,974	6,622	6,230	3.3	3.3	3.7	15.5	16.4	16.3	46.9	47.1	47.0	23.1	22.3	22.5	42.1	42.2	41.1	26.0	24.3	28.8
Campbell Union High	8,465	8,606	8,583	2.5	2.7	2.5	18.3	18.7	19.5	34.1	33.8	34.8	36.5	35.9	32.7	29.3	27.7	39.1	6.6	7.0	7.2
Cupertino Union	16,718	15,663	14,084	0.5	0.5	0.7	72.5	72.4	71.5	5.2	5.3	5.9	14.1	13.3	12.6	4.1	5.9	13.1	15.8	14.0	17.5
East Side Union High	26,537	25,946	25,174	1.8	1.8	1.7	32.7	33.0	32.3	51.2	50.9	52.1	4.8	4.7	4.6	54.6	51.8	50.6	20.1	19.1	21.1
Evergreen Elementary	10,426	9,789	9,165	1.3	1.3	1.3	55.9	56.9	56.9	24.5	24.5	25.0	5.3	4.9	4.4	31.1	27.6	28.9	23.9	23.6	26.1
Franklin-McKinley Elementary	9,775	8,980	8,402	1.7	1.7	1.4	31.3	31.2	31.3	59.4	59.8	60.2	1.8	2.0	2.0	74.6	73.8	71.1	43.3	41.3	48.4
Fremont Union High	11,071	10,836	10,296	0.7	0.8	0.9	58.9	58.0	56.8	14.7	14.7	15.8	15.7	15.4	14.6	15.0	14.3	15.3	7.6	7.7	8.4
Gilroy Unified	11,672	11,360	11,164	1.3	1.4	1.4	4.2	4.2	4.5	70.3	70.8	70.5	15.7	14.8	13.8	56.2	56.8	56.1	23.1	21.6	25
Lakeside Joint	74	66	67	0.0	0.0	0.0	14.9	16.7	11.9	10.8	9.1	4.5	58.1	57.6	65.7	5.4	6.1	9	14.9	15.2	13.4
Loma Prieta Elementary	493	441	424	0.2	0.5	0.2	3.7	2.9	2.4	11.2	12.2	16.0	72.0	70.7	68.6	5.1	5.9	8.3	3.0	3.6	4.5
Los Altos Elementary	3,999	3,576	3,347	0.6	0.6	0.6	34.4	34.8	36.3	8.0	8.4	9.6	43.2	41.1	38.8	6.0	6.7	7.0	11.1	9.5	10.2
Los Gatos Union Elementary	2,978	2,710	2,618	0.6	0.6	0.8	19.8	22.1	24.2	6.1	6.8	6.7	65.1	60.4	57.2	4.5	4.1	4.6	4.5	4.1	6.5
Los Gatos-Saratoga Joint Union High	3,542	3,470	3,382	0.2	0.2	0.2	32.0	32.0	32.8	7.6	7.8	8.0	46.8	46.3	44.0	4.2	5.2	6.7	0.8	1.0	1.4
Luther Burbank	517	475	437	2.7	2.5	2.5	1.0	1.3	1.4	90.9	90.1	92.0	2.3	2.9	1.1	87.8	87.4	87.6	61.1	48.8	49.9
Milpitas Unified	10,308	10,413	10,072	1.8	1.7	1.8	50.9	52.9	53.0	20.3	19.7	19.8	4.5	4.2	4.0	31.2	29.2	30.0	27.2	22.7	24.0
Moreland	4,683	4,364	4,043	3.3	3.0	2.9	31.9	33.3	33.3	30.1	29.8	30.9	23.3	21.9	20.5	28.8	26.1	32.3	27.3	24.2	27.1
Morgan Hill Unified	9,022	8,894	8,664	1.4	1.4	1.4	8.7	8.9	8.5	49.8	50.5	52.1	30.2	28.6	27.0	37.2	36.8	38.8	15.5	15.3	16.7
Mountain View Whisman	5,082	4,753	4,522	1.4	1.3	1.3	18.1	20.5	21.2	35.0	35.6	37.1	29.7	26.7	24.9	31.5	29.3	27.2	21.8	18.9	21.6
Mountain View- Los Altos Union High	4,548	4,563	4,539	1.2	1.2	1.3	23.2	24.9	25.2	25.8	25.6	26.1	37.2	37.6	36.5	18.4	15.6	15.4	5.5	5.4	6.3
Mt. Pleasant Elementary	2,110	1,929	1,710	1.8	1.7	2.0	14.0	13.9	14.3	75.0	75.7	75.2	2.7	2.6	2.8	72.7	63.6	63.1	45.9	42.5	46.2
Oak Grove Elementary	9,757	9,362	8,860	3.1	2.9	2.8	20.6	22.2	22.0	48.4	47.6	49.2	16.0	15.3	13.9	39.8	29.0	28.5	23.7	20.5	23.9
Orchard Elementary	853	815	765	4.8	4.9	4.3	37.9	40.6	37.0	34.6	33.0	34.9	7.3	6.7	6.3	49.8	32.9	45.8	34.5	33.3	38.0
Palo Alto Unified	11,745	10,754	10,509	1.8	1.7	1.8	36.9	37.5	3.8	13.2	13.9	14.9	35.8	33.9	32.1	10.2	11.0	11.7	9.4	8.6	9.0
Santa Clara COE	11,959	12,508	11,935	3.1	3.4	3.6	17.7	20.7	21.4	59.1	57.8	57.6	11.8	10.1	9.6	57.4	57.5	54.8	37.1	36.1	37.5
Santa Clara Unified	15,306	14,808	14,028	2.5	2.5	2.6	30.2	31.7	31.2	34.3	33.8	35.0	19.7	19.0	18.3	37.2	37.8	30.2	24.2	22.0	25.8
San José Unified	30,172	28,710	26,901	2.5	2.5	2.4	13.6	13.7	13.5	52.8	52.9	53.8	23.0	22.4	21.7	45.1	41.0	41.3	23.3	19.6	22.3
Saratoga Union Elementary	1,705	1,657	1,596	0.2	0.2	0.2	57.3	57.0	59.6	4.5	5.2	4.4	25.5	24.2	21.9	2.3	3.4	2.8	6.4	5.1	7.1
Sunnyvale	6,426	5,950	5,480	1.4	1.3	1.3	29.2	29.8	28.1	29.3	29.7	33.8	23.0	21.4	19.9	34.0	27.0	30.3	29.7	25.7	29.5
Union Elementary	5,860	5,727	5,447	1.3	1.1	1.1	31.4	34.3	37.0	15.6	15.4	14.6	40.4	38.6	36.9	9.7	9.9	9.5	11.7	10.4	14.4
Santa Clara County	263,249	253,303	240,913	1.7	1.7	1.7	28.2	29.1	27.9	34.2	34.1	34.9	24.4	23.4	22.5	33.0	30.9	32.0	21.4	19.5	21.9

Source: California Department of Education, available at http://dq.cde.ca.gov/dataquest

Student Performance

The Local Control Funding Formula (LCFF) determines how all local education agencies (LEAs) in the state are funded, how they are measured for results, and the services and supports they receive to allow all students to succeed to their greatest potential. California's accountability system is based on multiple measures that assess how LEAs and schools meet the needs of their students. Performance on these measures is reported on the California School Dashboard. The measures displayed on the Dashboard are based on factors that contribute to a quality education including high school graduation rates, college/career readiness, student test scores, English Learner (EL) progress, suspension rates, and parent engagement. Due to COVID-19, all statewide testing was cancelled or optional for 2019-21. The table below reflects the year-to-year student performance for Santa Clara County Board of Education (SCCCBOE)-authorized charter schools on the Smarter Balanced Summative Assessments (SBAC) in ELA for the three most recent years of available data. School district information has been also added to allow for comparison between the charter school and the district in which it is located.

	ENGLISH LANGUAGE ARTS (ELA)											
		All			SED			EL		Hispanic		
	16-17	17-18	18-19	16-17	17-18	18-19	16-17	17-18	18-19	16-17	17-18	18-19
School	% met/	exceed stan	dards	% met/	exceed sta	ndards	% met	exceed sta	ndards	% met	/exceed sta	ndards
ACE Empower Academy	21	17	19	20	16	19	10	6	6	21	16	18
Alpha: José Hernández	34	31	32	33	29	31	18	14	14	32	29	31
Bullis Charter	94	93	90	*	*	*	70	73	31	81	79	90
Discovery Charter I	69	73	72	32	50	42	14	*	53	43	45	60
Discovery Charter II	57	65	61	29	*	24	*	25	31	46	44	40
Downtown College Prep - Alum Rock	35	35	36	36	32	31	12	6	3	33	33	34
Opportunity Youth Academy	19	10.5	13	22	12.5	16	*	*	0	11	10	13
Rocketship Alma Academy	41	47	63	38	46	61	14	24	42	36	43	61
Rocketship Academy Brilliant Minds	37	41	41	35	41	36	16	25	11	32	35	34
Rocketship Discovery Prep	46	45	38	46	53	37	27	28	30	42	38	31
Rocketship Fuerza Community Prep	39	56	54	38	52	51	22	44	32	35	51	50
Rocketship Los Sueños Academy	37	41	39	35	39	37	15	23	9	33	39	35
Rocketship Mateo Sheedy Elementary	47	49	58	45	48	56	22	25	36	43	46	56
Rocketship Rising Stars	39	46	61	39	42	56	28	37	44	30	38	52
Rocketship Sí Se Puede Academy	37	37	38	33	34	33	16	25	22	31	31	35
Summit Public School: Denali	72	73	80	39	37	52	11	13	28	49	43	59
Summit Public School: Tahoma	83	76	63	69	64	43	*	*	*	74	67	49
Sunrise Middle	41	46	48	42	46	47	15	18	23	41	46	49
University Preparatory Academy Charter	79	79	74	60	60	57	12	35	7	62	58	43
Voices College-Bound Language Academy at Morgan Hill	*	39	42	*	36	35	*	30	24	*	36	39
Voices College-Bound Language Academy at Mt.Pleasant	*	43	43	*	38	41	*	27	25	*	44	42
								1				
Alum Rock School District	38	39	38	34	35	34	10	7	5	32	34	32
Franklin-McKinley School District	45	45	45	40	38	39	8	8	12	30	30	31
San José Unified School District	54	56	55	33	34	33	9	11	14	35	37	36
East Side Union High School District	66	61	62	56	48	50	12	9	8	48	44	43
Morgan Hill Unified School District	50	49	49	39	29	29	3	6	9	34	34	34
COUNTY	62	63	63	38	39	39	18	18	17	37	38	38
STATE	48	50	51	36	38	39	12	13	13	37	39	41

^{*}Amount not available or subgroup not numerically significant Source: 2018-19 https://caaspp.cde.ca.gov/sb2019/default

Student Performance

The Local Control Funding Formula (LCFF) determines how all local education agencies (LEAs) in the state are funded, how they are measured for results, and the services and supports they receive to allow all students to succeed to their greatest potential. California's accountability system is based on multiple measures that assess how LEAs and schools meet the needs of their students. Performance on these measures is reported on the California School Dashboard. The measures displayed on the Dashboard are based on factors that contribute to a quality education including high school graduation rates, college/career readiness, student test scores, English Learner (EL) progress, suspension rates, and parent engagement. Due to COVID-19, all statewide testing was cancelled or optional for 2019-21. The table below reflects the year-to-year student performance for Santa Clara County Board of Education (SCCCBOE)-authorized charter schools on the Smarter Balanced Summative Assessments (SBAC) in Math for the three most recent years of available data. School district information has been also added to allow for comparison between the charter school and the district in which it is located.

	MATHEMATICS											
		All			SED			EL		Hispanic		
	16-17	17-18	18-19	16-17	17-18	18-19	16-17	17-18	18-19	16-17	17-18	18-19
School	% met/	exceed star	ndards	% met	exceed sta	ndards	% met	/exceed sta	ndards	% met	/exceed sta	ndards
ACE Empower Academy	20	23	18	20	22	17	8	11	7	20	22	17
Alpha: José Hernández	26	20	23	26	18	18	13	8	13	23	16	22
Bullis Charter	94	93	91	*	*	*	85	73	39	73	79	72
Discovery Charter I	72	73	68	32	63	56	38	*	40	49	43	53
Discovery Charter II	49	60	51	29	*	22	*	25	23	30	48	32
Downtown College Prep - Alum Rock	20	16	22	20	13	20	5	1	3	17	14	20
Opportunity Youth Academy	0	0	0	0	0	0	*	*	0	0	0	0
Rocketship Alma Academy	52	44	66	49	43	63	24	28	44	47	39	64
Rocketship Academy Brilliant Minds	43	46	45	41	44	40	29	32	23	37	40	37
Rocketship Discovery Prep	49	57	52	49	54	49	27	39	45	44	50	46
Rocketship Fuerza Community Prep	47	57	60	45	54	56	24	46	50	41	52	57
Rocketship Los Sueños Academy	51	46	55	50	43	53	31	30	32	49	43	52
Rocketship Mateo Sheedy Elementary	60	62	64	48	63	65	38	43	47	58	60	63
Rocketship Rising Stars	44	69	74	42	70	69	35	60	61	36	63	66
Rocketship Sí Se Puede Academy	52	56	57	48	53	53	35	46	46	46	51	51
Summit Public School: Denali	65	68	68	25	30	36	15	16	22	30	30	37
Summit Public School: Tahoma	46	40	38	17	28	17	*	*	*	22	17	19
Sunrise Middle	25	26	19	26	26	19	9	12	6	24	25	19
University Preparatory Academy Charter	68	69	65	41	45	48	0	21	14	29	37	30
Voices College-Bound Language Academy at Morgan Hill	*	58	55	*	56	56	*	52	42	*	56	54
Voices College-Bound Language Academy at Mt.Pleasant	*	59	53	*	57	51	*	38	43	*	61	54
	1	1		1			1			1		
Alum Rock School District	31	30	29	27	27	26	13	8	7	24	24	23
Franklin-McKinley School District	40	38	36	35	32	31	13	12	12	23	21	20
San José Unified School District	44	44	44	20	21	21	7	9	10	22	22	22
East Side Union High School District	41	40	42	31	27	28	11	12	10	16	15	17
Morgan Hill Unified School District	40	40	39	21	20	20	4	7	7	23	24	24
COUNTY	55	56	57	29	31	30	21	21	20	26	27	28
STATE	38	39	40	25	26	28	12	13	13	25	27	28

^{*}Amount not available or subgroup not numerically significant

Source: 2018-19 https://caaspp.cde.ca.gov/sb2019/default

2018-19 California School Dashboard - Charters

This information reflects the performance of SCCBOE-authorized charter schools on the state and local measures as reported on the California School Dashboard. The California accountability system reflects a clear expectation that all LEAs and schools improve and emphasizes equity by focusing on student group performance. Although performance level (color) is not available, the percentage of EL students making progress towards English language proficiency is provided. The 2018-19 California School Dashboard is the most current information, as the 2019-20 and 2020-21 California School Dashboards were cancelled due to COVID-19.

	Priority 1 Basics	Priority 2 State Standards	Priority 3 Parent Engagement		Priority 4 hieveme			ority 5 ngagement	Priori School C		Priority 7 Access	Priority 8 Outcomes
Charter School Name	LOCAL	LOCAL	LOCAL	ELA	Math	EL	*Grad Rate	**Chronic Absence	Suspension Rate	LOCAL	College Career	*College Career
ACE Empower Academy	MET	MET	MET	Ţ	Ţ	49	N/A	16.6%	10%	MET	MET	N/A
Alpha Schools: José Hernández	MET	MET	MET	\leftrightarrow	1	49	N/A	15.1%	12.9%	MET	MET	N/A
Bullis Charter School	MET	MET	MET	1	Ţ	45	N/A	1.3%	0.7%	MET	MET	N/A
Discovery Charter School I	MET	MET	MET	1	Ţ	53.1	N/A	5.8%	0.9%	MET	MET	N/A
Discovery Charter School II	MET	MET	MET	\leftrightarrow	Ţ	64.3	N/A	10%	1%	MET	MET	N/A
Downtown College Prep - Alum Rock	MET	MET	MET	\leftrightarrow	Ţ	46.2	85.3%	13.3%	5.5%	MET	MET	N/A
Opportunity Youth Academy (OYA)	MET	MET	MET	N/A	N/A	47.7	33.8%	N/A	0.3%	MET	MET	.5%
Rocketship Alma Academy	MET	MET	MET	1	1	54.1	N/A	12.1%	0%	MET	MET	N/A
Rocketship Brilliant Minds	MET	MET	MET	1	\leftrightarrow	36.4	N/A	14.9%	0.5%	MET	MET	N/A
Rocketship Discovery Prep	MET	MET	MET	\leftrightarrow	Ţ	49.1	N/A	14.7%	2%	MET	MET	N/A
Rocketship Fuerza	MET	MET	MET	1	1	43.8	N/A	8.8%	0%	MET	MET	N/A
Rocketship Los Sueños	MET	MET	MET	1	1	22.3	N/A	10.3%	0.6%	MET	MET	N/A
Rocketship Mateo Sheedy	MET	MET	MET	1	\leftrightarrow	39.4	N/A	8.7%	1%	MET	MET	N/A
Rocketship Rising Stars	MET	MET	MET	1	1	42	N/A	11.4%	0.6%	MET	MET	N/A
Rocketship Sí Se Puede	MET	MET	MET	1	1	44	N/A	13.2%	2.2%	MET	MET	N/A
Summit Public Schools: Denali	MET	MET	MET	1	1	50	N/A	10.9%	1.8%	MET	MET	N/A
Summit Public Schools: Tahoma	MET	MET	MET	ļ	Ţ	64.5	83.6%	N/A	3.2%	MET	MET	61.6%
Sunrise Middle School	MET	MET	MET	\leftrightarrow	Ţ	64.2	N/A	11.5%	7.5%	MET	MET	N/A
University Prep Academy	MET	MET	MET	Ţ	Ţ	55	100%	0%	0.1%	MET	MET	91.8%
Voices College-Bound Language Academy at Morgan Hill	MET	MET	MET	1	\leftrightarrow	38.4	N/A	9.6%	0%	MET	MET	N/A
Voices College-Bound Language Academy at Mt. Pleasant	MET	MET	MET	1	↔	36	N/A	13.3%	0.4%	MET	MET	N/A

^{*} High School Only ** Elementary Only

Source: https://www.caschooldashboard.org/#/Home

Report shows the performance of all students and each student group on the state and local indicators. Arrows represent whether performance levels (indicated by colors) for ALL students increased, decreased, or maintained status from 2017-2018 to 2018-2019.

- Blue/Green (i.e., meeting and exceeding standard)
 Yellow (near standard)
- Red/Orange (below standard)

- → Maintained
- 1 Increased
- ↓ Decreased
- 11 Increased significantly
- ↓↓ Decreased significantly

2018-19 California School Dashboard - Districts

This information reflects the performance of local school districts on state and local measures as reported on the California School Dashboard. The California accountability system reflects a clear expectation that all LEAs and schools improve and emphasizes equity by focusing on student group performance. California has transitioned to a new English Learner proficiency assessment. Although performance level (color) is not available, the percentage of EL students making progress towards English language proficiency is provided. The 2018-19 California School Dashboard is the most current information, as the 2019-20 and 2020-21 California School Dashboards were cancelled due to COVID-19.

	Priority 1 Basics	Priority 2 State Standards	Priority 3 Parent Engagement		Priority 4 hieveme			ority 5 ngagement	Priority 6 School Climate		Priority 7 Access	Priority 8 Outcomes
School District/High School District	Local	Local	Local	ELA	Math	EL	*Grad Rate	**Chronic Absence	Suspension Rate	Local	College Career	*College Career
Alum Rock Union Elementary SD	MET	MET	MET	\leftrightarrow	\leftrightarrow	41.2	N/A	14%	1.4%	MET	MET	N/A
Berryessa Union Elementary SD	MET	MET	MET	1	1	54.3	N/A	5.8%	1.9%	MET	MET	N/A
Cambrian Elementary SD	MET	MET	MET	1	1	61.4	N/A	2.3%	0.6%	MET	MET	N/A
Campbell Union Elementary SD	MET	MET	MET	1	1	37.9	N/A	8.2%	3%	MET	MET	N/A
Campbell Union High SD	MET	MET	MET	\leftrightarrow	1	52.4	91.6%	N/A	3.1%	MET	MET	58.5%
Cupertino Union Elementary SD	MET	MET	MET	\leftrightarrow	\leftrightarrow	71.8	N/A	2.4%	0.6%	MET	MET	N/A
East Side Union HS District	MET	MET	MET	1	1	45.7	87.8%	N/A	3.4%	MET	MET	47.9%
Evergreen Elementary SD	MET	MET	MET	1	\leftrightarrow	53.8	N/A	6.5%	1.8%	MET	MET	N/A
Franklin-McKinley Elementary SD	MET	MET	MET	\leftrightarrow	Ţ	52.7	N/A	8.7%	1.6%	MET	MET	N/A
Fremont Union HS District	MET	MET	MET	1	1	58.1	95.6%	N/A	2.1%	MET	MET	77.9%
Gilroy Unified SD	MET	MET	MET	\leftrightarrow	\leftrightarrow	43.6	92.1%	11.7%	5.%	MET	MET	52.6%
Lakeside Joint Elementary SD	MET	MET	MET	1	Ţ	*	N/A	4%	2.6%	MET	MET	N/A
Loma Prieta Joint Union Elementary SD	MET	MET	MET	1	↔	61.5	N/A	8.3%	2.4%	MET	MET	N/A
Los Altos Elementary SD	MET	MET	MET	1	↔	69.3	N/A	3.7%	0.6%	MET	MET	N/A
Los Gatos Union Elementary SD	MET	MET	MET	\leftrightarrow	\leftrightarrow	85.2	N/A	.9%	0.9%	MET	MET	N/A
Los Gatos-Saratoga Joint Union HS District	MET	MET	MET	1	1	64.3	97.7%	N/A	2%	MET	MET	77.7%
Luther Burbank Elementary SD	MET	MET	MET	1	1	51.5	N/A	7%	0.5%	MET	MET	N/A
Milpitas Unified SD	MET	MET	MET	\leftrightarrow	\leftrightarrow	63	94%	5.3%	1.9%	MET	MET	63.5%
Moreland SD	MET	MET	MET	\leftrightarrow	1	51	N/A	5.9%	1.7%	MET	MET	N/A
Morgan Hill Unified SD	MET	MET	MET	\leftrightarrow	\leftrightarrow	45.6	84.7%	12.1%	4.8%	MET	MET	54.7%
Mount Pleasant Elementary SD	MET	MET	MET	1	1	48	N/A	0%	5.7%	MET	MET	N/A
Mountain View Whisman Elementary SD	MET	MET	MET	1	↔	56.6	N/A	5.6%	1%	MET	MET	N/A
Mountain View-Los Altos Union HS District	MET	MET	MET	1	1	52.2	92.4%	N/A	2.4%	MET	MET	70.1%
Orchard Elementary SD	MET	MET	MET	1	\leftrightarrow	51.3	N/A	9.7%	2.3%	MET	MET	N/A
Palo Alto Unified SD	MET	MET	MET	\leftrightarrow	\leftrightarrow	63.7	95.4%	5.9%	0.9%	MET	MET	74.2%
San José Unified SD	MET	MET	MET	\leftrightarrow	\leftrightarrow	50.9	90.7%	9.8%	2.9%	MET	MET	38.6%
Santa Clara Unified SD	MET	MET	MET	1	1	54.1	88.6%	8.3%	3.3%	MET	MET	46%
Saratoga Union Elementary SD	MET	MET	MET	1	Ţ	67.8	N/A	4.1%	0.5%	MET	MET	N/A
Sunnyvale Elementary SD	MET	MET	MET	\leftrightarrow	Ţ	50	N/A	5.6%	1.4%	MET	MET	N/A
Union Elementary SD	MET	MET	MET	\leftrightarrow	1	57.2	N/A	3.8%	1.2%	MET	MET	N/A

^{*} High School Only ** Elementary Only

Source: https://www.caschooldashboard.org/#/Home

Report shows the performance of all students and each student group on the state and local indicators. Arrows represent whether performance levels (indicated by colors) for ALL students increased, decreased, or maintained status from 2017-18 to 2018-19.

Blue/Green (i.e., meeting and exceeding standard)
 Yellow (near standard)
 Red/Orange (below standard)

→ Maintained

1 Increased

Decreased

11 Increased significantly

□ Decreased significantly

Special Education: Students with Individualized Education Plans (IEPs) Enrolled in SCCBOE-Authorized Charter Schools 2020-22

As public schools, charter schools are required to enroll and serve students with disabilities in the same manner as traditional public schools. From 2020-22, six charter schools used the SCCOE for Special Education purposes, with the delivery of Special Education services coordinated and monitored by the SCCOE. Fourteen schools are Local Education Agencies (LEAs) for Special Education purposes and are members of the El Dorado Charter Special Education Local Plan Area (SELPA), which is directly responsible for Special Education services and oversight. Two charter schools are LEAs for the purpose of Special Education services and are members of the Sonoma County Office of Education SELPA from which they receive Special Education services and oversight. Overall, 1,118 (10.3%), Santa Clara County students with IEPs attended charter schools.

		2020	-21	
	Charter School Enrollment		r School with IEPs	District Students with IEPs
School	#	#	%	%
Bullis Charter	1,093	73	6.7%	9.4%
Discovery I	553	70	12.7%	11.3%
Discovery II	574	79	13.8%	11.6%
DCP-Alum Rock	669	90	13.5%	11.0%
OYA	310	75	24.2%	11.2%
University Prep Academy	702	26	3.7%	11.6%
Subtotal (SCCOE Spe.Ed.)	3,901	413	10.6%	11.0%
ACE Empower Academy	223	31	13.9%	12.2%
Alpha: Cornerstone Academy	521	29	5.6%	11.5%
Alpha: José Hernández	378	41	10.8%	12.2%
Rocketship Alma Academy	514	55	10.7%	11.6%
Rockesthip Brilliant Minds	606	59	9.7%	12.2%
Rocketship Discovery Prep	521	44	8.4%	11.6%
Rocketship Fuerza	631	43	6.8%	12.2%
Rocketship Los Sueños	452	58	12.8%	12.2%
Rocketship Mateo Sheedy	511	46	9.0%	11.6%
Rocketship Rising Stars	616	48	7.8%	11.5%
Rocketship Sí Se Puede	379	43	11.3%	12.2%
Summit: Denali	634	96	15.1%	9.4%
Summit: Tahoma	470	77	16.4%	11.0%
Sunrise Middle School	260	35	13.5%	11.6%
Subtotal (El Dorado SELPA)	6,716	705	10.5%	11.6%
Voices: Morgan Hill	363	43	11.8%	12.6%
Voices: Mount Pleasant	315	40	12.7%	15.5%
Subtotal (Sonoma COE SELPA)	678	83	12.2%	14.1%
Total	11,295	1,201	10.6%	11.2%

2021-22											
Charter School Enrollment		School with IEPs	District Students with IEPs								
#	#	%	%								
1,067	75	7.0%	9.7%								
537	56	10.4%	11.4%								
541	67	12.4%	12.2%								
614	87	14.2%	11.9%								
308	63	20.5%	11.5%								
716	28	3.9%	12.2%								
3,783	376	9.9%	11.5%								
208	31	14.9%	12.1%								
521	40	7.7%	11.5%								
412	41	10.0%	12.1%								
516	53	10.3%	12.2%								
524	46	8.8%	12.1%								
464	41	8.8%	12.2%								
578	44	7.6%	12.1%								
400	45	11.3%	12.1%								
479	38	7.9%	12.2%								
608	48	7.9%	11.5%								
330	38	11.5%	12.1%								
677	99	14.6%	9.9%								
371	67	18.1%	11.9%								
289	35	12.1%	12.2%								
6,377	666	10.4%	11.9%								
392	43	11.0%	12.8%								
336	33	9.8%	14.8%								
728	76	10.4%	13.8%								
10,888	1,118	10.3%	11.2%								

 ${\color{red} \textbf{Source: California Department of Education, available at http://dq.cde.ca.gov/dataquest}}$

Charter School Suspension and Expulsion Report

This report provides an unduplicated count of students who were involved in one or more incidents during the academic year and were subsequently suspended or expelled from school. Students who were suspended or expelled multiple times are counted only once in the totals.

					2018	8-19	201	9-20	2020	0-21
School	Grades	2018-19 Enrollment	2019-20 Enrollment	2020-21 Enrollment	Suspension Rate	Expulsion Rate	Suspension Rate	Expulsion Rate	Suspension Rate	Expulsion Rate
ACE Empower Academy	5 to 8	301	244	223	10.0	0.00	6.3	0.00	0.0	0.00
Alpha: Cornerstone Academy	K-8	*	*	521	*	*	*	*	0.0	0.00
Alpha: José Hernández	TK-2, 5-8	277	339	378	12.9	0.00	5.4	0.00	0.0	0.00
Bullis Charter	TK to 8	915	1039	1093	0.7	0.00	0.6	0.00	0.0	0.00
Discovery I	K to 8	566	569	553	0.9	0.00	1.0	0.00	0.0	0.00
Discovery II	TK to 8	584	535	574	1.0	0.00	0.2	0.00	0.2	0.00
DCP-Alum Rock	6 to 12	668	714	669	5.5	0.00	5.0	0.00	0.0	0.00
Opportunity Youth Academy	Ages 16-24	291	367	310	0.3	0.00	0.0	0.00	0.0	0.00
Rocketship Alma	TK to 5	522	509	514	0.0	0.00	0.0	0.00	0.0	0.00
Rockesthip Brilliant Minds	TK to 5	586	635	606	0.5	0.00	0.0	0.00	0.0	0.00
Rocketship Discovery Prep	TK to 5	524	506	521	2.0	0.00	0.4	0.00	0.0	0.00
Rocketship Fuerza	TK to 5	628	623	631	0.0	0.00	0.0	0.00	0.0	0.00
Rocketship Los Suenos	TK to 5	454	452	452	0.6	0.00	0.0	0.00	0.0	0.00
Rocketship Mateo Sheedy	TK to 5	554	538	511	1.0	0.00	0.2	0.00	0.0	0.00
Rocketship Rising Stars	TK to 4	631	630	616	0.6	0.00	0.3	0.00	0.0	0.00
Rocketship Si Se Puede	TK to 5	430	400	379	2.2	0.00	0.0	0.00	0.0	0.00
Summit Denali	6 to 12	575	609	634	1.8	0.00	0.6	0.00	0.0	0.00
Summit Tahoma	9 to 12	379	340	470	3.2	0.25	2.7	0.00	0.0	0.00
Sunrise Middle School	5 to 8	243	267	260	7.5	0.00	6.9	0.00	0.4	0.00
University Prep Academy	7 to 12	684	698	702	0.1	0.44	0.8	0.14	0.3	0.00
Voices Morgan Hill	TK to 8	247	309	363	0.0	0.00	0.0	0.00	0.0	0.00
Voices Mount Pleasant	TK to 8	261	286	315	0.4	0.00	0.3	0.00	0.0	0.00
SCCOE Authorized Total		10,333	10,603	11,295	2.4	0.03	1.5	0.01	0.0	0.00
Santa Clara County		267,135	263,249	253,303	2.5	0.04	1.7	0.02	0.1	0.00
State		6,329,883	6,306,934	6,002,523	3.5	0.08	2.5	0.05	0.1	0.00

 ${\color{red} \textbf{Source: California Department of Education, available at http://dq.cde.ca.gov/dataquest}}$

^{*} No data provided for Alpha: Cornerstone Academy Preparatory School as it was not an SCCBOE authorized school in the listed school years.

2020-21 Charter School Financial Status

School	Annual ADA	Revenues	Expenditures	Change in Net Assets	Beginning Net Assets	Ending Net Assets	Expenditures/ ADA	District of Physical Location	District General Fund Expenditures/ ADA	Expenditures/ ADA \$ Difference
ACE Empower Academy ²	233.62	\$3,804,770	\$4,001,642	(\$196,872)	\$254,936	\$58,064	\$17,129	Alum Rock Union Elementary School District	\$15,142	\$1,987
Alpha: Cornerstone ²	520.33	\$6,679,468	\$6,049,804	\$629,664	\$4,086,175	\$4,715,839	\$11,627	Franklin-Mckinley Elementary	\$16,535	(\$4,908)
Alpha: José Hernández²	346.70	\$5,418,863	\$5,431,841	(\$12,978)	\$1,335,893	\$1,322,915	\$15,667	Alum Rock Union Elementary School District	\$15,142	\$525
Bullis Charter School ²	1,043.90	\$15,283,928	\$14,091,370	\$1,192,558	\$742,581	\$1,935,139	\$13,499	Los Altos School District	\$16,612	(\$3,113)
Discovery I ²	544.19	\$6,814,089	\$5,583,707	\$1,230,382	\$3,456,710	\$4,687,092	\$10,261	Moreland School District	\$12,773	(\$2,512)
Discovery II ²	537.80	\$6,788,368	\$5,509,224	\$1,279,144	\$56,096	\$1,335,240	\$10,244	San Jose Unified School District	\$13,430	(\$3,186)
DCP- Alum Rock ²	669.04	\$10,002,882	\$9,072,535	\$930,347	\$3,947,931	\$4,878,278	\$13,561	Alum Rock Union Elementary School District	\$15,142	(\$1,581)
Opportunity Youth Academy ^{1,3}	183.35	\$4,447,688	\$4,380,494	\$67,194	\$0	\$0	\$23,891	Santa Clara County Office of Education	\$14,562	\$9,329
Rocketship: Alma ¹	487.60	\$6,900,210	\$6,622,924	\$277,286	\$2,318,167	\$2,595,453	\$13,583	San Jose Unified School District	\$13,430	\$153
Rocketship: Brilliant Minds ¹	591.39	\$8,967,958	\$8,043,719	\$924,239	\$2,988,963	\$3,913,202	\$13,601	Alum Rock Union Elementary School District	\$15,142	(\$1,541)
Rocketship: Discovery Prep ¹	496.10	\$6,951,597	\$6,434,370	\$517,227	\$390,153	\$907,380	\$12,970	San Jose Unified School District	\$13,430	(\$460)
Rocketship: Fuerza ²	594.64	\$9,404,345	\$7,862,551	\$1,541,794	\$1,769,945	\$3,311,739	\$13,222	Alum Rock Union Elementary School District	\$15,142	(\$1,920)
Rocketship: Los Suenos¹	424.40	\$6,577,787	\$6,242,337	\$335,450	\$3,017,512	\$3,352,962	\$14,709	Alum Rock Union Elementary School District	\$15,142	(\$433)
Rocketship: Mateo Sheedy ²	498.16	\$7,121,874	\$6,433,477	\$688,397	\$3,044,443	\$3,732,840	\$12,914	San Jose Unified School District	\$13,430	(\$515)
Rocketship: Rising Star ²	594.25	\$8,754,215	\$7,243,977	\$1,510,238	\$3,515,572	\$5,025,810	\$12,190	Alum Rock Union Elementary School District	\$15,142	(\$2,952)
Rocketship: Si Se Puede ²	370.28	\$5,817,990	\$5,599,058	\$218,932	\$3,438,008	\$3,656,940	\$15,121	Alum Rock Union Elementary School District	\$15,142	(\$21)
Summit: Denali ¹	600.60	\$9,335,365	\$9,091,443	\$243,922	\$23,024	\$266,946	\$15,137	Fremont Union High School District	\$16,072	(\$935)
Summit: Tahoma ²	430.50	\$6,131,979	\$5,313,795	\$818,184	\$994,072	\$1,812,256	\$12,343	East Side Union High School District	\$12,741	(\$398)
Sunrise Middle School ²	251.86	\$4,059,420	\$3,518,455	\$540,965	\$702,859	\$1,243,824	\$13,970	San Jose Unified School District	\$13,430	\$540
University Prep Academy ¹	678.84	\$8,858,446	\$8,051,857	\$806,589	\$3,897,951	\$4,704,540	\$11,861	San Jose Unified School District	\$13,430	(\$1,569)
Voices: Morgan Hill ²	346.70	\$4,689,500	\$3,699,150	\$990,350	\$1,383,784	\$2,374,134	\$10,670	Morgan Hill Unified School District	\$11,380	(\$710)
Voices: Mt. Pleasant ²	300.80	\$4,509,381	\$4,470,175	\$39,206	\$587,069	\$626,275	\$14,861	Mt. Pleasant Elementary School District	\$14,909	(\$48)

TOTAL \$157,320,123 \$142,747,905

¹Countywide - Defined in Education Code Section 47605.5. See page 67. ²District Appeal - Defined in Education Code Section 47605(k). See page 64.

³Locally Funded Charter School - Funding disbursed through the LEA that granted the charter (SCCBOE).

Source: Charter information obtained from FY 2020-21 financial audit

District Information obtained from the California Department of Education (CDE)

"Charter Schools in California" Ed-Data 2021. https://www.ed-data.org/article/Charter-Schools-in-California#A2

Santa Clara County Enrollment

Approximately 4.5% percent of students in Santa Clara County are enrolled in SCCBOE-authorized charter schools. When charter school enrollment is taken as a whole, SCCBOE-authorized Charter Schools are the sixth largest district of the 31 districts in the county. Santa Clara County District Enrollment, listed below, is sorted from greatest to least.

		Enrollment	
District	2019-20	2020-21	2021-22
San José Unified	30,172	28,710	26,901
East Side Union High	26,537	25,946	25,174
Cupertino Union	16,718	15,663	14,084
Santa Clara Unified	15,306	14,808	14,028
Gilroy Unified	11,672	11,360	11,164
SCCOE Authorized Charter Schools	10,603	11,295	10,888
Palo Alto Unified	11,745	10,754	10,509
Fremont Union High	11,071	10,836	10,296
Milpitas Unified	10,308	10,413	10,072
Alum Rock Union Elementary	10,264	9,850	9,226
Evergreen Elementary	10,426	9,789	9,165
Oak Grove Elementary	9,757	9,362	8,860
Morgan Hill Unified	9,022	8,894	8,664
Campbell Union High	8,465	8,606	8,583
Franklin-Mckinley Elementary	9,775	8,980	8,402
Berryessa Union Elementary	6,842	6,534	6,258
Campbell Union	6,974	6,622	6,230
Sunnyvale	6,426	5,950	5,480
Union Elementary	5,860	5,727	5,447
Mountain View-Los Altos Union High	4,548	4,563	4,539
Mountain View Whisman	5,082	4,753	4,522
Moreland	4,683	4,364	4,043
Los Gatos-Saratoga Joint Union High	3,542	3,470	3,382
Los Altos Elementary	3,999	3,576	3,347
Cambrian	3,366	3,172	2,985
Los Gatos Union Elementary	2,978	2,710	2,618
Mt. Pleasant Elementary	2,110	1,929	1,710
Saratoga Union Elementary	1,705	1,657	1,596
SCCOE Schools	813	1,213	1,047
Orchard Elementary	853	815	765
Luther Burbank	517	475	437
Loma Prieta Elementary	493	441	424
Lakeside Joint	74	66	67
Santa Clara County	263,249	253,303	240,913

Source: California Department of Education, available at http://dq.cde.ca.gov/dataquest



ACE Empower Academy

Academic Year 2021-2022 • Current Grade Span: 5-8



Fast Facts



District Appeal or Countywide: District Appeal (ARUSD)



Authorization by SCCBOE: 2007



Year Opened: 2008



Renewal Year(s): 2011, 2016, 2020



Current Charter Term: 2021-2026

Financial Data

Average Site Administrator Salary	\$115,000
Average Teacher Salary	\$65,300
Average Classified Staff Salary	\$45,031
Average per Pupil Cost	\$14,316
CMO Rate	16%
CMO Fee	\$401,480
Facility Cost	\$532,068
Facility - Leased/Owned	Leased
Participates in STRS	Yes
Participates in PERS	No
Other Retirement Benefits	401(k)
Annual Teacher Attrition Rate	50%
(Teachers Not Returning/Total Teachers)	

Data reported by school as of February 1, 2022.

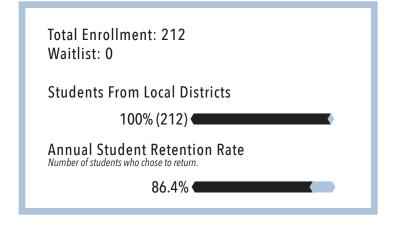
Student to Teacher Ratio Grades 4-8 29:1

Teachers		Administrators		Support Staff	
African American	0	African American	1	African American	0
Asian	3	Asian	0	Asian	2
White	1	White	0	White	0
Hispanic	6	Hispanic	2	Hispanic	7
Other	1	Other	0	Other	0
Two or More Races	0	Two or More Races	0	Two or More Races	0
Total	11	Total	3	Total	9
Average Tenure Teaching	3	Average Tenure at Site	3.3	Average Tenure at Site	4
Average Tenure at Site	3				

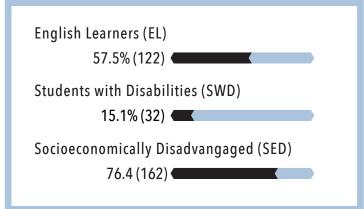
Principal: Lisamarie Reid CMO: ACE Charter Schools

625 S. Sunset Ave. • San José, CA 95116 • Tel: 408-729-3920 • E-mail: Ireid@acecharter.org

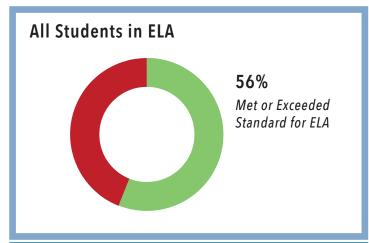
STUDENT ENROLLMENT



STUDENT GROUPS

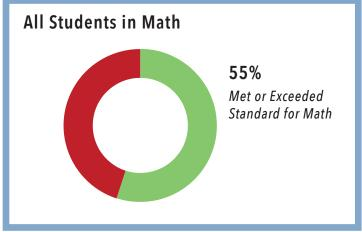


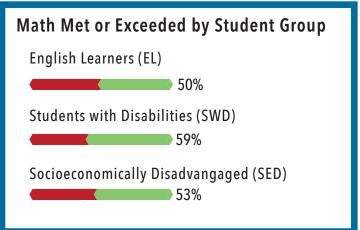
ELA: STAR READING



ELA Met or Exceeded by Student Group English Learners (EL) 50% Students with Disabilities (SWD) 55% Socioeconomically Disadvangaged (SED) 57%

MATH: STAR MATH







Alpha Public Schools: Cornerstone Academy Preparatory School

Academic Year 2021-2022 • Current Grade Span: K-8



Fast Facts



District Appeal or Countywide: District Appeal (FMSD)



Authorization by SCCBOE: 2020



Year Opened: 2010



Renewal Year(s): 2020



Current Charter Term: 2020-2027

Financial Data

Average Site Administrator Salary Average Teacher Salary Average Classified Staff Salary Average per Pupil Cost CMO Rate CMO Fee Facility Cost Facility - Leased/Owned Participates in STRS Participates in PERS Other Retirement Benefits Annual Teacher Attrition Rate	\$109,000 \$72,3440 \$52,644 \$11,612 17% \$976,351 \$227,943 Leased Yes No 403(b) 16%
Annual Teacher Attrition Rate (Teachers Not Returning/Total Teachers)	16%

Data reported by school as of February 1, 2021.

Student to Teacher Ratio

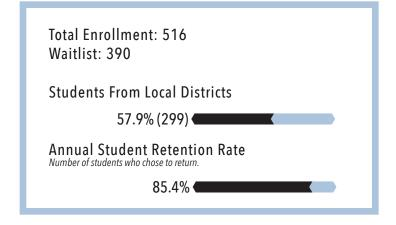
Grade K 29:1 Grades 1-3 29:1 Grades 4-8 28:1

Teachers		Administrators		Support Staff	
African American	1	African American	0	African American	1
Asian	4	Asian	2	Asian	3
White	9	White	2	White	2
Hispanic	5	Hispanic	0	Hispanic	9
Other	4	Other	0	Other	4
Two or More Races	3	Two or More Races	0	Two or More Races	2
Total	26	Total	4	Total	21
Average Tenure Teaching	5	Average Tenure at Site	6	Average Tenure at Site	3.5
Average Tenure at Site	4.5				


Principal: Marion Dickel CMO: Alpha Public Schools

1598 Lucretia Ave. • San José, CA 95122 • Tel: 408-361-3876 • E-mail: mariondickel@alphapublicschools.org

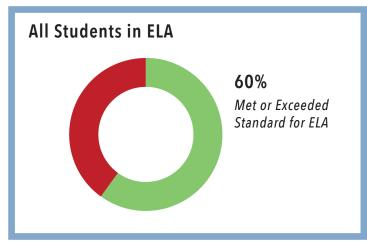
STUDENT ENROLLMENT

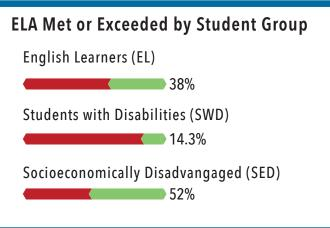


STUDENT GROUPS

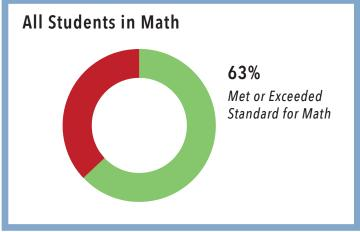


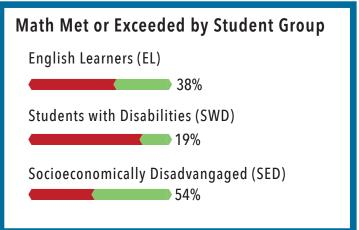
ELA: NWEA MAP





MATH: NWEA MAP







Alpha Public Schools: José Hernández School

Academic Year 2021-2022 • Current Grade Span: TK-2, 5-8



Fast Facts



District Appeal or Countywide: District Appeal (ARUSD)



Authorization by SCCBOE: 2013



Year Opened: 2014



Renewal Year(s):

2016



Current Charter Term: 2017-2024

Financial Data

Average Site Administrator Salary	\$105,900
Average Teacher Salary	\$69,069
Average Classified Staff Salary	\$54,933
Average per Pupil Cost	\$14,370
CMO Rate	17%
CMO Fee	\$836,879
Facility Cost	\$130,609
Facility - Leased/Owned	Leased
Participates in STRS	No
Participates in PERS	No
Other Retirement Benefits	403(b)
Annual Teacher Attrition Rate	5.8%
(Teachers Not Returning/Total Teachers)	

Data reported by school as of February 1, 2022.

Student to Teacher Ratio

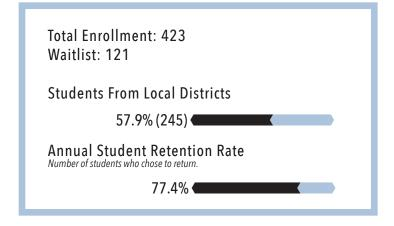
Grades TK-K 21:1 Grades 1-3 28:1 Grades 4-8 28:1

Teachers		Administrators		Support Staff	
African American	1	African American	0	African American	1
Asian	5	Asian	1	Asian	2
White	7	White	2	White	1
Hispanic	8	Hispanic	2	Hispanic	10
Other	1	Other	0	Other	0
Two or More Races	0	Two or More Races	1	Two or More Races	1
Total	22	Total	6	Total	15
Average Tenure Teaching	3	Average Tenure at Site	5	Average Tenure at Site	2
Average Tenure at Site	3				


Principal: Dr. Rosie Carlson CMO: Alpha Public Schools

1601 Cunningham Ave. • San José, CA 95122 • Tel: 408-780-1551 (ext. 303) • E-mail: rcarlson@alphapublicschools.org

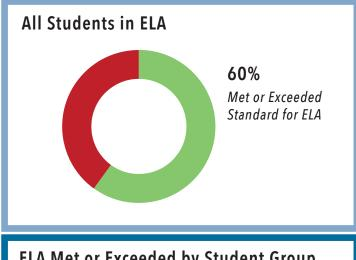
STUDENT ENROLLMENT

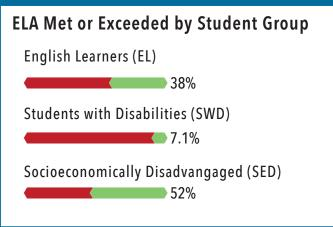


STUDENT GROUPS

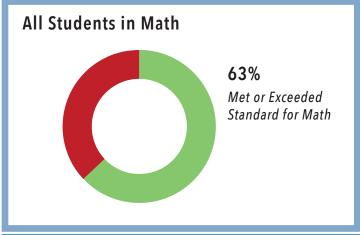


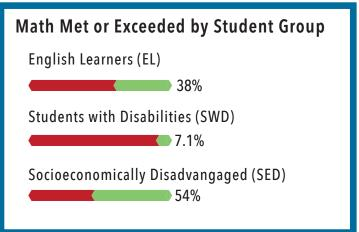
ELA: NWEA MAP





MATH: NWEA MAP







Bullis Charter School

Academic Year 2021-2022 • Current Grade Span: TK-8



Fast Facts



District Appeal or Countywide: District Appeal (LASD)



Authorization by SCCBOE: 2003



Year Opened: 2004



Renewal Year(s): 2007, 2012, 2016



Current Charter Term: 2017-2024

Financial Data

Average Site Administrator Salary	\$168,844
Average Teacher Salary	\$79,765
Average Classified Staff Salary	\$87,913
Average per Pupil Cost	\$14,777
CMO Rate	N/A
CMO Fee	N/A
Facility Cost	\$260,804
Facility - Leased/Owned	Leased
Participates in STRS	Yes
Participates in PERS	No
Other Retirement Benefits	403(b)
Annual Teacher Attrition Rate	26%
(Teachers Not Returning/Total Teachers)	

Data reported by school as of February 1, 2022.

Stuc	der	t to	Teac	her	Ratio	
_				_	-	

Grades TK-K 8:1 Grades 1-3 11:1 Grades 4-8 13:1

Teachers		Administrators		Support Staff	
African American	0	African American	0	African American	1
Asian	13	Asian	0	Asian	4
White	53	White	5	White	13
Hispanic	11	Hispanic	0	Hispanic	4
Other	2	Other	0	Other	3
Two or More Races	4	Two or More Races	0	Two or More Races	0
Total	83	Total	5	Total	25
Average Tenure Teaching	9.9	Average Tenure at Site	12.8	Average Tenure at Site	5.2
Average Tenure at Site	3.9	o The state of the			


Superintendent/Principal: Maureen Israel CMO: None

102 W. Portola Ave. / 11204 Covington Rd. • Los Altos, CA 94022/94024 Tel: 650-947-4100E-mail: misrael@bullischarterschool.org

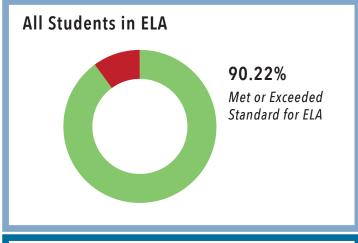
STUDENT ENROLLMENT

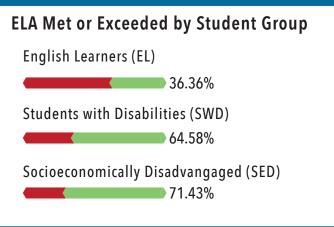
Total Enrollment: 1057 Waitlist: 612 Students From Local Districts 92.2% (975) Annual Student Retention Rate Number of students who chose to return. 88.9%

STUDENT GROUPS

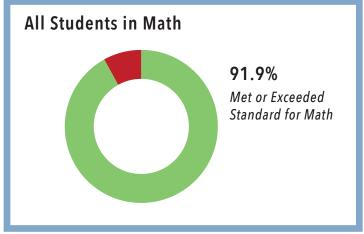


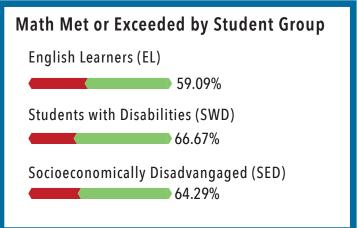
ELA: CAASPP





MATH: CAASPP







Discovery Charter School I

Academic Year 2021-2022 • Current Grade Span: K-8



Fast Facts



District Appeal or Countywide: District Appeal (MSD)



Authorization by SCCBOE: 2006



Year Opened: 2006



Renewal Year(s): 2009, 2014, 2019



Current Charter Term: 2019-2026

Financial Data

Average Site Administrator Salary	\$152,760
Average Teacher Salary	\$85,292
Average Classified Staff Salary	\$44,359
Average per Pupil Cost	\$6,363
CMO Rate	N/A
CMO Fee	N/A
Facility Cost	\$429,500
Facility - Leased/Owned	Leased
Participates in STRS	Yes
Participates in PERS	No
Other Retirement Benefits	403(b)
Annual Teacher Attrition Rate	14.3%
(Teachers Not Returning/Total Teachers)	

Data reported by school as of February 1, 2022.

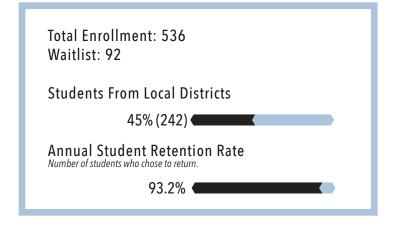
Student to Te	acher Ratio		
Grade K	21:1	Grades 1-3	21:1
Grades 4-8	25:1		

Teachers		Administrators		Support Staff*	
African American	0	African American	0	African American	0
Asian	3	Asian	0	Asian	3.2
White	23	White	1	White	11.3
Hispanic	2	Hispanic	0	Hispanic	1.3
Other	0	Other	0	Other	0
Two or More Races	0	Two or More Races	0	Two or More Races	0
Total	28	Total	1	Total	25
Average Tenure Teaching	10	Average Tenure at Site	15	Average Tenure at Site	5.32
Average Tenure at Site	6.6			*Data reported by school based on FTE	


Superintendent/Executive Director: Debby Perry CMO: Discovery Charter Schools

4021 Teale Ave. • San José, CA 95117 • Tel: 408-243-9800 • E-mail: dperry@discoveryk8.org

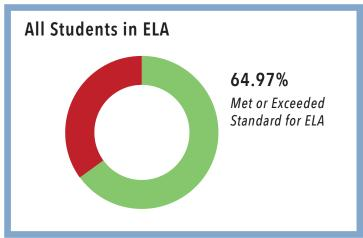
STUDENT ENROLLMENT

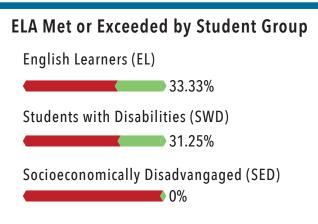


STUDENT GROUPS

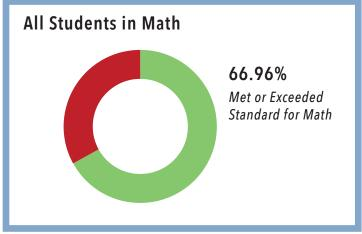


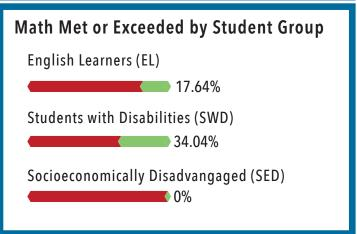
ELA: CAASPP





MATH: CAASPP








Discovery Charter School II

Academic Year 2021-2022 • Current Grade Span: TK-8



Fast Facts



District Appeal or Countywide: District Appeal (SJUSD)



Authorization by SCCBOE: 2013



Year Opened: 2013



Renewal Year(s):

2018



Current Charter Term: 2018-2025

Financial Data

Average Site Administrator Salary	\$100,312
Average Teacher Salary	\$77,831
Average Classified Staff Salary	\$41,132
Average per Pupil Cost	\$5,533
CMO Rate	N/A
CMO Fee	N/A
Facility Cost	\$941,983
Facility - Leased/Owned	Leased
Participates in STRS	Yes
Participates in PERS	No
Other Retirement Benefits	403(b)
Annual Teacher Attrition Rate	21.4%
(Teachers Not Returning/Total Teachers)	

Data reported by school as of February 1, 2022.

Student to reac	ner Katio		
Grades TK-K	25:1	Grades 1-3	23:1
Grades 4-8	26:1		

Teachers		Administrators		Support Staff*	
African American	3	African American	0	African American	0
Asian	5	Asian	1	Asian	3.6
White	19	White	0	White	3.5
Hispanic	1	Hispanic	0	Hispanic	1.8
Other	0	Other	0	Other	0
Two or More Races	0	Two or More Races	0	Two or More Races	0
Total	28	Total	1	Total	27
Average Tenure Teaching	6.5	Average Tenure at Site	9	Average Tenure at Site	2.6
Average Tenure at Site	4.1			*Data reported by school based on FTE	


Director: Miki Walker CMO: Discovery Charter Schools

762 Sunset Glen • San José, CA 95123 • Tel: 408-300-1358 • E-mail: mwalker@discoverytwo.org

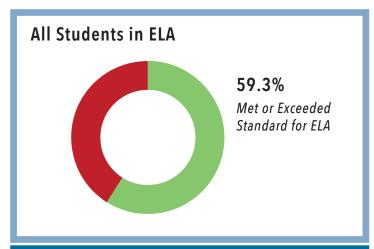
STUDENT ENROLLMENT

Total Enrollment: 519 Waitlist: 0 Students From Local Districts 47.9% (249) Annual Student Retention Rate Number of students who chose to return. 88.8%

STUDENT GROUPS

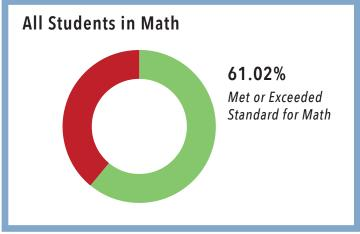


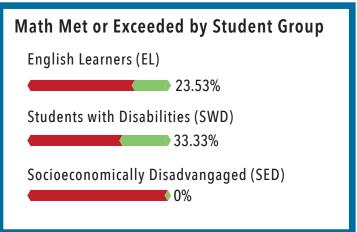
ELA: CAASPP



ELA Met or Exceeded by Student Group English Learners (EL) 17.64% Students with Disabilities (SWD) 26.19% Socioeconomically Disadvangaged (SED) 0%

MATH: CAASPP







Downtown College Prep (DCP): Alum Rock

Academic Year 2021-2022 • Current Grade Span: 6-12



Fast Facts



District Appeal or Countywide: District Appeal (ESUHSD)



Authorization by SCCBOE: 2009



Year Opened: 2011



Renewal Year(s): 2016, 2020



Current Charter Term: 2021-2026

Financial Data

Average Site Administrator Salary	\$117,698 \$71,207
Average Teacher Salary	\$71,207
Average Classified Staff Salary	\$44,523
Average per Pupil Cost	\$12,729
CMO Rate	14.7%
CMO Fee	\$1,286,766
Facility Cost	\$1,108,827
Facility - Leased/Owned	Leased
Participates in STRS	Yes
Participates in PERS	Yes
Other Retirement Benefits	403(b)/457(b)
Annual Teacher Attrition Rate	13.3%
(Teachers Not Returning/Total Teachers)	

Data reported by school as of February 1, 2022.

Student to Teacher Ratio

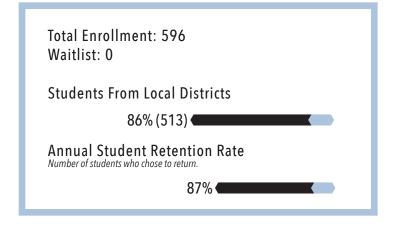
Grades 4-8 32:1 Grades 9-12 22:1

Teachers		Administrators		Support Staff	
African American	1	African American	0	African American	1
Asian	1	Asian	1	Asian	1
White	17	White	2	White	0
Hispanic	17	Hispanic	3	Hispanic	23
Other	0	Other	0	Other	0
Two or More Races	0	Two or More Races	0	Two or More Races	0
Total	36	Total	6	Total	25
Average Tenure Teaching	5.9	Average Tenure at Site	5.5	Average Tenure at Site	1.8
Average Tenure at Site	3.3				


Co-Principals: Leticia Villa-Gascon (6-8), Terri Furton (9-12) CMO: Downtown College Prep

2800 Ocala Rd. / 1776 Educational Park Dr., Bldg H • San José, CA 95148 / 95122 Tel: 408-942-7000 / 408-384-4554 • E-mail: tfurton@dcp.org / lvilla@dcp.org

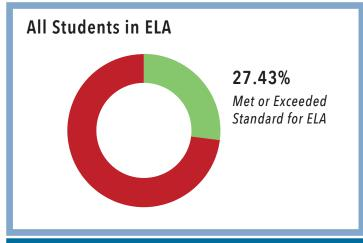
STUDENT ENROLLMENT



STUDENT GROUPS

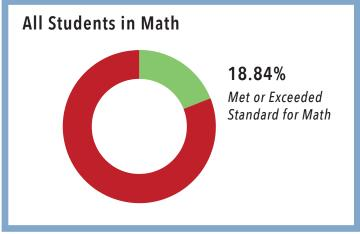


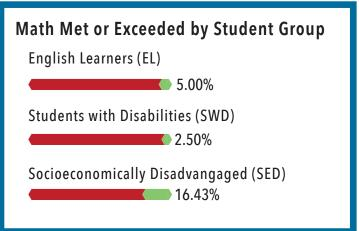
ELA: CAASPP



ELA Met or Exceeded by Student Group English Learners (EL) 5.17% Students with Disabilities (SWD) 4.76% Socioeconomically Disadvangaged (SED) 24.73%

MATH: CAASPP







Opportunity Youth Academy (OYA)

Academic Year 2021-2022 • Current Grade Span: 9-12 (ages 16-24 years)



Fast Facts



District Appeal or Countywide: Countywide



Authorization by SCCBOE: 2016



Year Opened: 2016



Renewal Year(s):

2021



Current Charter Term: 2021-2026

Financial Data

A C: A I : : C I	¢470.40E
Average Site Administrator Salary	\$178,135
Average Teacher Salary	\$147,000
Average Classified Staff Salary	\$63,294
Average per Pupil Cost	\$18,325
CMO Rate	N/A
CMO Fee	N/A
Facility Cost	\$58,469
Facility - Leased/Owned	Leased
Participates in STRS	Yes
Participates in PERS	Yes
Other Retirement Benefits	N/A
Annual Teacher Attrition Rate	0%
(Teachers Not Returning/Total Teachers)	

Data reported by school as of February 1, 2022.

Student to Teacher Ratio Grades 9-12 38:1

Teachers		Administrators		Support Staff	
African American	1	African American	0	African American	1
Asian	1	Asian	0	Asian	0
White	4	White	1	White	2
Hispanic	3	Hispanic	1	Hispanic	11
Other	1	Other	0	Other Other	1
Two or More Races	0	Two or More Races	0	Two or More Races	0
Total	10	Total	2	Total	15
Average Tenure Teaching	14	Average Tenure at Site	4	Average Tenure at Site	4
Average Tenure at Site	7				

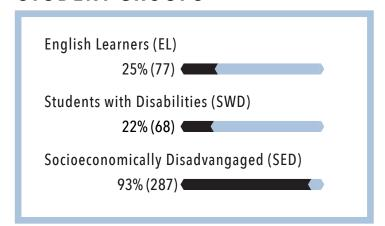
Director: Phil Morales SCCOE Dependent Charter

Main Office - OYA Snell - 3550 Snell Ave. • San José, CA 95136 • Tel: 408-573-3260 • E-mail: pmorales@sccoe.org

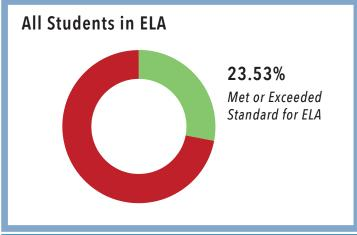
STUDENT ENROLLMENT

Total Enrollment: 307 Waitlist: 0 Students From Local Districts 100% (307) Annual Student Retention Rate Number of students who chose to return.

STUDENT GROUPS

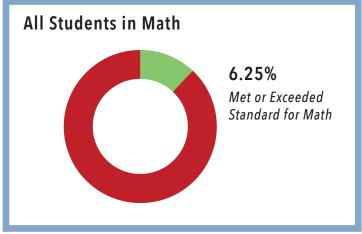


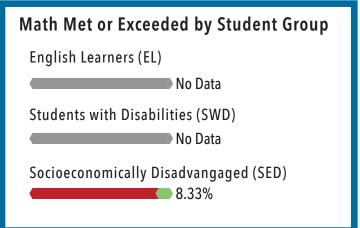
ELA: CAASPP



ELA Met or Exceeded by Student Group English Learners (EL) No Data Students with Disabilities (SWD) No Data Socioeconomically Disadvangaged (SED) 33.33%

MATH: CAASPP







Rocketship Alma Academy

Academic Year 2021-2022 • Current Grade Span: TK-5



Fast Facts



District Appeal or Countywide: Countywide



Authorization by SCCBOE: 2011



Year Opened: 2012



Renewal Year(s):

2017



Current Charter Term: 2017-2024

Financial Data

Average Site Administrator Salary \$103,922 Average Teacher Salary \$76,918 Average Classified Staff Salary \$41,011 \$12,902 Average per Pupil Cost CMO Rate 15% CMO Fee \$1,134,509 Facility Cost \$721,536 Facility - Leased/Owned Leased Participates in STRS Yes Participates in PERS Nο 403(b) Other Retirement Benefits Annual Teacher Attrition Rate 24% (Teachers Not Returning/Total Teachers)

Data reported by school as of February 1, 2022.

Student to Tea	cher Ratio		
Grades TK/K	28:1	Grades 1-3	29:1
Grades 4-8	23:1		

Teachers		Administrators		Support Staff	
African American	1	African American	1	African American	3
Asian	3	Asian	0	Asian	2
White	6	White	2	White	4
Hispanic	10	Hispanic	3	Hispanic	11
Other	0	Other	0	Other	0
Two or More Races	0	Two or More Races	0	Two or More Races	2
Total	20	Total	6	Total	22
Average Tenure Teaching	2.52	Average Tenure at Site	4.79	Average Tenure at Site	4.05
Average Tenure at Site	2.3				


Principal: Carley Reiss CMO: Rocketship Public Schools

198 W. Alma Ave. • San José, CA 95110 • Tel: 408-931-6838 • E-mail: creiss@rsed.org

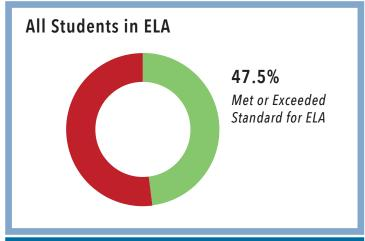
STUDENT ENROLLMENT

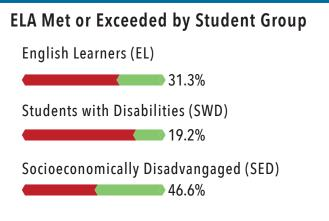
Total Enrollment: 510 Waitlist: 62 Students From Local Districts 53.3% (272) Annual Student Retention Rate Number of students who chose to return. 86.6%

STUDENT GROUPS

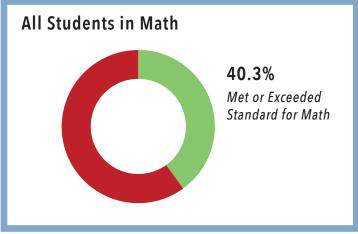


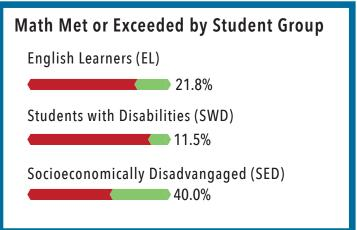
ELA: NWEA MAP





MATH: NWEA MAP







Rocketship Academy for Brilliant Minds

Academic Year 2021-2022 • Current Grade Span: TK-5



Fast Facts



District Appeal or Countywide: Countywide



Authorization by SCCBOE: 2011



Year Opened: 2012



Renewal Year(s):

2016



Current Charter Term: 2017-2024

Financial Data

Average Site Administrator Salary	\$99,208
Average Teacher Salary	\$71,643
Average Classified Staff Salary	\$37,063
Average per Pupil Cost	\$13,411
CMO Rate	15%
CMO Fee	\$1,268,734
Facility Cost	\$1,103,935
Facility - Leased/Owned	Leased
Participates in STRS	Yes
Participates in PERS	No
Other Retirement Benefits	403(b)
Annual Teacher Attrition Rate	17%
(Teachers Not Returning/Total Teachers)	

Data reported by school as of February 1, 2022.

Student to Teacher Ratio

Grades TK/K 28:1 Grades 1-3 28:1 Grades 4-8 28:1

Teachers		Administrators		Support Staff	
African American	1	African American	0	African American	1
Asian	4	Asian	2	Asian	4
White	5	White	3	White	2
Hispanic	10	Hispanic	1	Hispanic	20
Other	0	Other	0	Other	0
Two or More Races	2	Two or More Races	0	Two or More Races	0
Total	22	Total	6	Total	27
Average Tenure Teaching	2.3	Average Tenure at Site	1.7	Average Tenure at Site	3.1
Average Tenure at Site	1.7				

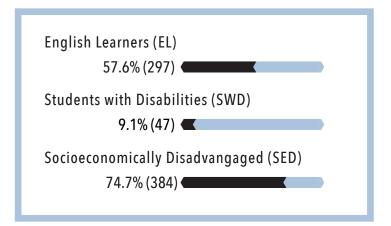
Principal: Lisa Greene CMO: Rocketship Public Schools

2962 Story Rd. • San José, CA 95127 • Tel: 408-708-5650 • E-mail: lgreene@rsed.org

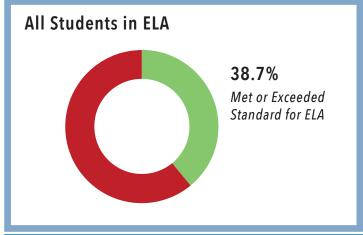
STUDENT ENROLLMENT

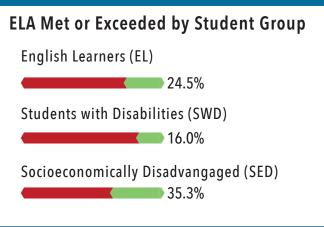
Total Enrollment: 516 Waitlist: 8 Students From Local Districts 82% (186) Annual Student Retention Rate Number of students who chose to return. 95.7%

STUDENT GROUPS

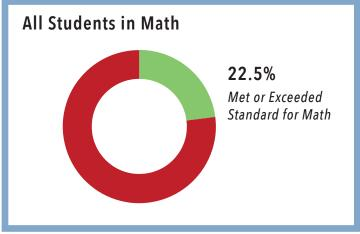



ELA: CAASPP





MATH: CAASPP







Rocketship Discovery Prep

Academic Year 2021-2022 • Current Grade Span: TK-5



Fast Facts



District Appeal or Countywide: Countywide



Authorization by SCCBOE: 2011



Year Opened: 2011



Renewal Year(s): 2016, 2020



Current Charter Term: 2021-2026

Financial Data

Average Site Administrator Salary	\$98,699
Average Teacher Salary	
· ·	\$67,156
Average Classified Staff Salary	\$41,444
Average per Pupil Cost	\$12,308
CMO Rate	15%
CMO Fee	\$1,012,905
Facility Cost	\$746,524
Facility - Leased/Owned	Leased
Participates in STRS	Yes
Participates in PERS	No
Other Retirement Benefits	403(b)
Annual Teacher Attrition Rate	23%
(Teachers Not Returning/Total Teachers)	

Data reported by school as of February 1, 2022.

Student to Teac	her Ratio	
Grades TK/K	27.1	

Grades TK/K 27:1 Grades 1-3 27:1 Grades 4-8 23:1

Teachers		Administrators		Support Staff	
African American	5	African American	1	African American	1
Asian	6	Asian	1	Asian	2
White	9	White	1	White	2
Hispanic	1	Hispanic	3	Hispanic	13
Other	0	Other	0	Other	0
Two or More Races	1	Two or More Races	0	Two or More Races	0
Total	22	Total	6	Total	18
Average Tenure Teaching	2.49	Average Tenure at Site	2.94	Average Tenure at Site	2.39
Average Tenure at Site	3.14				


Principal: Jasmin Quiroz CMO: Rocketship Public Schools

370 Wooster Ave. • San José, CA 95116 • Tel: 408-217-8951 • E-mail: jquiroz@rsed.org

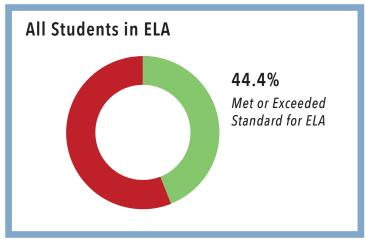
STUDENT ENROLLMENT

Total Enrollment: 464 Waitlist: 25 Students From Local Districts 49% (228) Annual Student Retention Rate Number of students who chose to return. 84.1%

STUDENT GROUPS

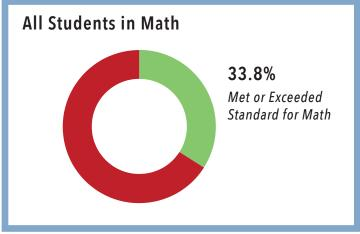


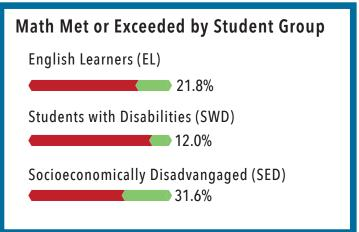
ELA: NWEA MAP



ELA Met or Exceeded by Student Group English Learners (EL) 31.0% Students with Disabilities (SWD) 8.0% Socioeconomically Disadvangaged (SED) 43.4%

MATH: NWEA MAP







Rocketship Fuerza Community Prep

Academic Year 2021-2022 • Current Grade Span: TK-5



Fast Facts



District Appeal or Countywide: District Appeal (ARUSD)



Authorization by SCCBOE: 2014



Year Opened: 2014



Renewal Year(s): 2018



Current Charter Term: 2019-2026

Financial Data

A C: A I : : I C I	¢104 700
Average Site Administrator Salary	\$104,783
Average Teacher Salary	\$76,308
Average Classified Staff Salary	\$36,297
Average per Pupil Cost	\$12,476
CMO Rate	15%
CMO Fee	\$1,372,185
Facility Cost	\$1,408,961
Facility - Leased/Owned	Leased
Participates in STRS	Yes
Participates in PERS	No
Other Retirement Benefits	403(b)
Annual Teacher Attrition Rate	24%
(Teachers Not Returning/Total Teachers)	

Data reported by school as of February 1, 2022.

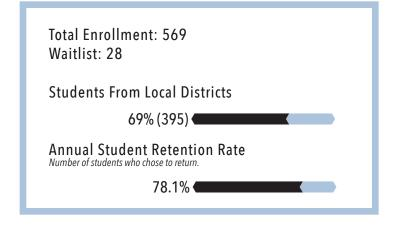
Student to Teach	cner Katio		
Grades TK/K	28:1	Grades 1-3	33:1
Grades 4-8	29:1		

Teachers		Administrators		Support Staff	
African American	2	African American	2	African American	4
Asian	2	Asian	2	Asian	3
White	2	White	0	White	1
Hispanic	12	Hispanic	1	Hispanic	16
Other	0	Other	0	Other Other	0
Two or More Races	2	Two or More Races	1	Two or More Races	1
Total	20	Total	6	Total	25
Average Tenure Teaching	2.77	Average Tenure at Site	2.86	Average Tenure at Site	4.16
Average Tenure at Site	2.85				


Principal: Briana Neveras CMO: Rocketship Public Schools

70 S. Jackson Ave. • San José, CA 95116 • Tel: 408-708-5744 • E-mail: bneveras@rsed.org

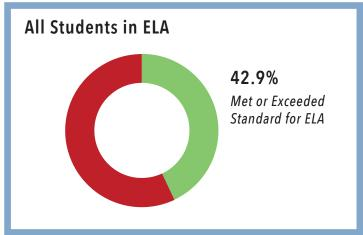
STUDENT ENROLLMENT

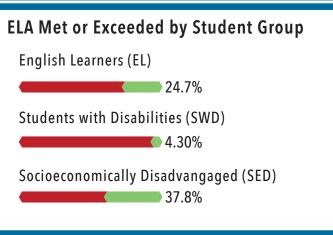


STUDENT GROUPS

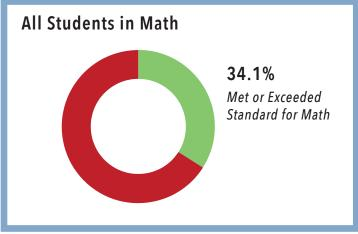


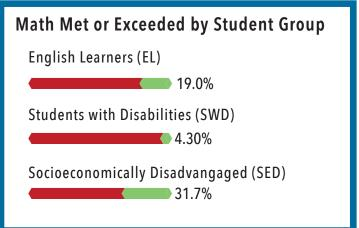
ELA: CAASPP





MATH: CAASPP







Rocketship Los Sueños Academy

Academic Year 2021-2022 • Current Grade Span: TK-5



Fast Facts



District Appeal or Countywide: Countywide



Authorization by SCCBOE: 2009



Year Opened: 2010



Renewal Year(s): 2015, 2020



Current Charter Term: 2020-2027

Financial Data

Average Site Administrator Salary	\$106,764
Average Teacher Salary	\$75,044
Average Classified Staff Salary	\$31,164
Average per Pupil Cost	\$13,729
CMO Rate	15%
CMO Fee	\$1,011,477
Facility Cost	\$859,654
Facility - Leased/Owned	Leased
Participates in STRS	Yes
Participates in PERS	No
Other Retirement Benefits	403(b)
Annual Teacher Attrition Rate	23%
(Teachers Not Returning/Total Teachers)	

Data reported by school as of February 1, 2022.

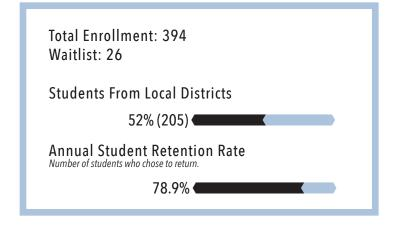
Student to Teac	her Ratio		
Grades TK/K	18:1	Grades 1-3	24:1
Grades 4-8	18:1		

Teachers		Administrators		Support Staff	
African American	2	African American	0	African American	1
Asian	4	Asian	0	Asian	1
White	6	White	1	White	2
Hispanic	7	Hispanic	4	Hispanic	17
Other	0	Other	0	Other	0
Two or More Races	3	Two or More Races	1	Two or More Races	0
Total	22	Total	6	Total	21
Average Tenure Teaching	3.19	Average Tenure at Site	4.73	Average Tenure at Site	3.71
Average Tenure at Site	2.95				


Principal: Gabriela Gordon CMO: Rocketship Public Schools

331 S. 34th St. • San José, CA 95116 • Tel: 408-684-4028 • E-mail: ggordon@rsed.org

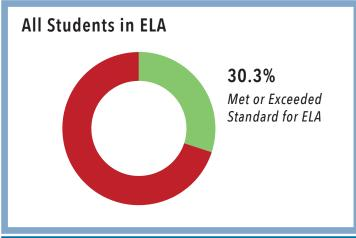
STUDENT ENROLLMENT

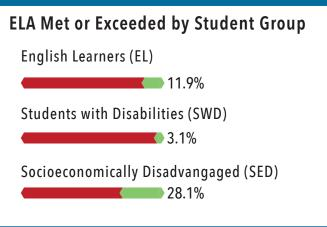


STUDENT GROUPS

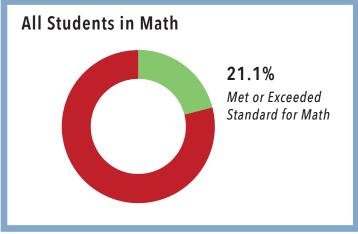


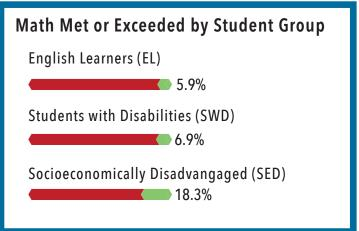
ELA: NWEA MAP





MATH: NWEA MAP







Rocketship Mateo Sheedy

Academic Year 2021-2022 • Current Grade Span: TK-5



Fast Facts



District Appeal or Countywide: District Appeal (SJUSD)



Authorization by SCCBOE: 2006



Year Opened: 2007



Renewal Year(s): 2009, 2015, 2019



Current Charter Term: 2020-2027

Financial Data

Average Site Administrator Salary	\$107,945
Average Teacher Salary	\$69,721
Average Classified Staff Salary	\$31,701
Average per Pupil Cost	\$12,560
CMO Rate	15%
CMO Fee	\$1,042,153
Facility Cost	\$868,335
Facility - Leased/Owned	Leased
Participates in STRS	Yes
Participates in PERS	No
Other Retirement Benefits	403(b)
Annual Teacher Attrition Rate	20%
(Teachers Not Returning/Total Teachers)	

Data reported by school as of February 1, 2022.

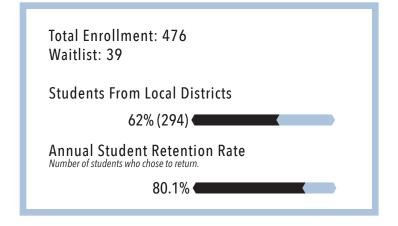
Student to Teach	ier Ratio		
Grades TK/K	25:1	Grades 1-3	28:1
Grades 4-8	24:1		

Teachers		Administrators		Support Staff	
African American	0	African American	1	African American	0
Asian	6	Asian	3	Asian	2
White	7	White	0	White	1
Hispanic	6	Hispanic	2	Hispanic	17
Other	0	Other	0	Other Other	0
Two or More Races	2	Two or More Races	0	Two or More Races	1
Total	21	Total	6	Total	21
Average Tenure Teaching	2.19	Average Tenure at Site	5.56	Average Tenure at Site	3.38
Average Tenure at Site	2.29				


Principal: Courtney English CMO: Rocketship Public Schools

768 Locust St. • San José, CA 95110 • Tel: 408-286-3330 • E-mail: cenglish@rsed.org

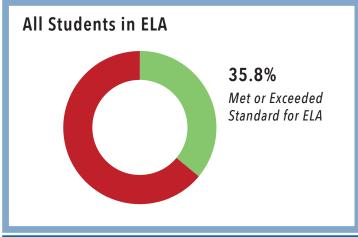
STUDENT ENROLLMENT



STUDENT GROUPS

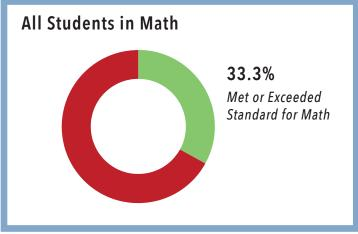


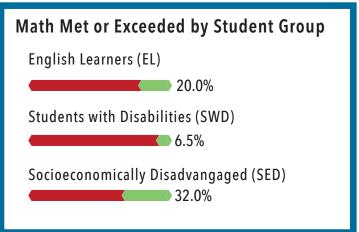
ELA: NWEA MAP



ELA Met or Exceeded by Student Group English Learners (EL) 17.5% Students with Disabilities (SWD) 20.0% Socioeconomically Disadvangaged (SED) 33.2%

MATH: NWEA MAP







Rocketship Rising Stars Academy

Academic Year 2021-2022 • Current Grade Span: TK-4



Fast Facts



District Appeal or Countywide: District Appeal (FMSD)



Authorization by SCCBOE: 2015



Year Opened: 2016



Renewal Year(s):

2020



Current Charter Term: 2021-2026

Financial Data

Average Site Administrator Salary	\$106,507
Average Teacher Salary	\$71,235
Average Classified Staff Salary	\$34,814
Average per Pupil Cost	\$11,782
CMO Rate	15%
CMO Fee	\$1,345,946
Facility Cost	\$845,520
Facility - Leased/Owned	Leased
Participates in STRS	Yes
Participates in PERS	No
Other Retirement Benefits	403(b)
Annual Teacher Attrition Rate	10%
(Teachers Not Returning/Total Teachers)	

Data reported by school as of February 1, 2022.

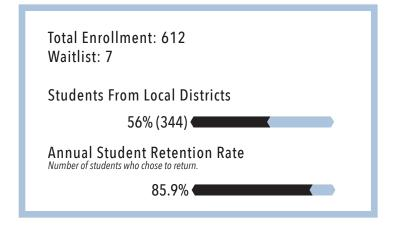
Student to Tead	cher Ratio		
Grades TK/K	32:1	Grades 1-3	38:1
Grade 4-8	37:1		

Teachers		Administrators		Support Staff	
African American	0	African American	0	African American	0
Asian	4	Asian	0	Asian	2
White	7	White	3	White	3
Hispanic	10	Hispanic	4	Hispanic	16
Other	0	Other	0	Other	0
Two or More Races	0	Two or More Races	0	Two or More Races	3
Total	21	Total	7	Total	24
Average Tenure Teaching	2.98	Average Tenure at Site	5.47	Average Tenure at Site	2.58
Average Tenure at Site	3.14				


Principal: Eric Neumann CMO: Rocketship Public Schools

3172 Senter Rd. • San José, CA 95111 • Tel: 408-677-4879 • E-mail: eneumann@rsed.org

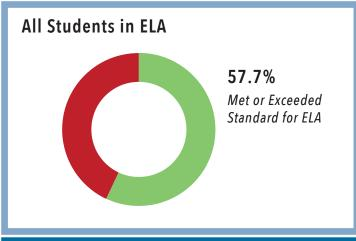
STUDENT ENROLLMENT

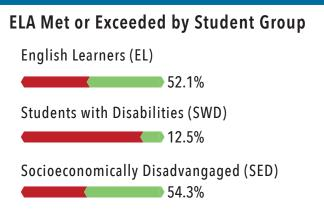


STUDENT GROUPS

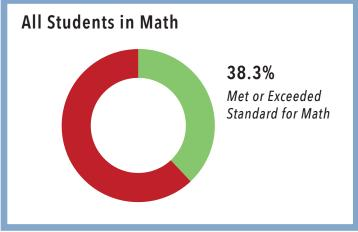


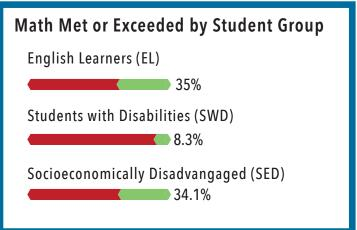
ELA: NWEA MAP





MATH: NWEA MAP







Rocketship Sí Se Puede Academy

Academic Year 2021-2022 • Current Grade Span: TK-5



Fast Facts



District Appeal or Countywide: District Appeal (ARUSD)



Authorization by SCCBOE: 2008



Year Opened: 2009



Renewal Year(s): 2011, 2016



Current Charter Term: 2017-2024

Financial Data

Average Site Administrator Salary	\$112,812
Average Teacher Salary	\$82,003
Average Classified Staff Salary	\$35,398
Average per Pupil Cost	\$14,662
CMO Rate	15%
CMO Fee	\$856,018
Facility Cost	\$1,032,223
Facility - Leased/Owned	Leased
Participates in STRS	Yes
Participates in PERS	No
Other Retirement Benefits	403(b)
Annual Teacher Attrition Rate	25%
(Teachers Not Returning/Total Teachers)	

Data reported by school as of February 1, 2022.

Student to Teac	ner Ratio		
Grades TK/K	31:1	Grades 1-3	28:1
Grades 4-8	21:1		

Teachers		Administrators		Support Staff	
African American	0	African American	0	African American	1
Asian	2	Asian	0	Asian	0
White	7	White	0	White	2
Hispanic	5	Hispanic	3	Hispanic	11
Other	0	Other	0	Other	0
Two or More Races	2	Two or More Races	2	Two or More Races	0
Total	16	Total	5	Total	14
Average Tenure Teaching	2.98	Average Tenure at Site	3.47	Average Tenure at Site	5.57
Average Tenure at Site	3.06				


Principal: Jason Colón CMO: Rocketship Public Schools

2249 Dobern Ave. • San José, CA 95116 • Tel: 408-824-5180 • E-mail:jcolon@rsed.org

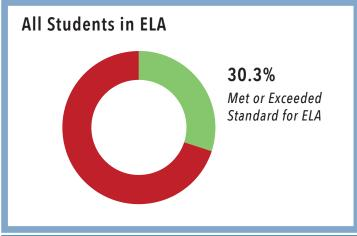
STUDENT ENROLLMENT

Total Enrollment: 335 Waitlist: 17 Students From Local Districts 63% (210) Annual Student Retention Rate Number of students who chose to return. 72.6%

STUDENT GROUPS

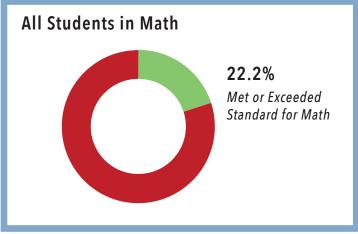


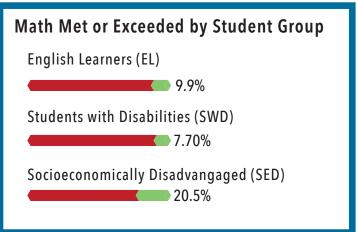
ELA: NWEA MAP



ELA Met or Exceeded by Student Group English Learners (EL) 14.9% Students with Disabilities (SWD) 10.70% Socioeconomically Disadvangaged (SED) 28.3%

MATH: NWEA MAP







Summit Public Schools: Denali

Academic Year 2021-2022 • Current Grade Span: 6-12



Fast Facts



District Appeal or Countywide: Countywide



Authorization by SCCBOE: 2012



Year Opened: 2013



Renewal Year(s):

2017



Current Charter Term: 2018-2025

Financial Data

Average Site Administrator Salary	\$111,454
Average Teacher Salary	\$79,805
Average Classified Staff Salary	\$47,550
Average per Pupil Cost	\$14,867
CMO Rate	15%
CMO Fee	\$902,917
Facility Cost	\$1,031,164
Facility - Leased/Owned	Leased
Participates in STRS	Yes
Participates in PERS	No
Other Retirement Benefits	401(a)
Annual Teacher Attrition Rate	22%
(Teachers Not Returning/Total Teachers)	

Data reported by school as of February 1, 2022.

Student to Teacher Ratio

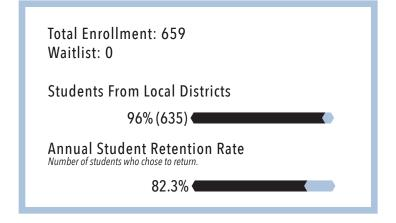
Grades 4-8 17:1 Grades 9-12 19:1

Teachers		Administrators		Support Staff	
African American	1	African American	1	African American	0
Asian	10	Asian	1	Asian	0
White	13	White	4	White	2
Hispanic	9	Hispanic	2	Hispanic	4
Other	1	Other	0	Other Other	0
Two or More Races	0	Two or More Races	0	Two or More Races	0
Total	34	Total	8	Total	6
Average Tenure Teaching	6	Average Tenure at Site	5	Average Tenure at Site	3
Average Tenure at Site	3				

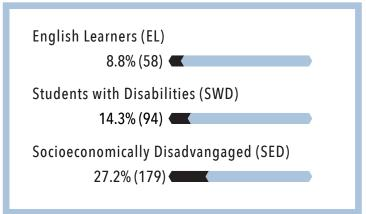
Co-Executive Directors: William Kim (6-8); Kevin Bock (9-12) CMO: Summit Public Schools

539 E. Weddell Dr. / 824 San Aleso Ave. • Sunnyvale, CA 94089/94085 Tel: 669-600-5695 • Email: wkim@summitps.org kbock@summitps.org

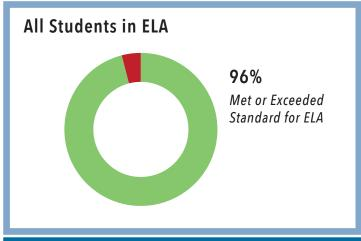
STUDENT ENROLLMENT



STUDENT GROUPS

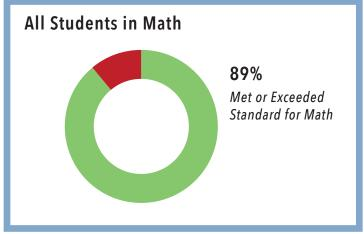


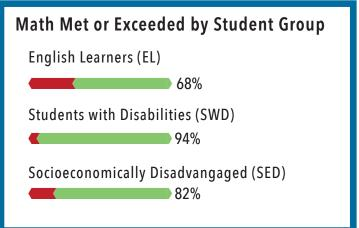
ELA: SUMMIT INTERNAL



ELA Met or Exceeded by Student Group English Learners (EL) 91% Students with Disabilities (SWD) 94% Socioeconomically Disadvangaged (SED) 95%

MATH: SUMMIT INTERNAL







Summit Public Schools: Tahoma

Academic Year 2021-2022 • Current Grade Span: 9-12



Fast Facts



District Appeal or Countywide: District Appeal (ESUHSD)



Authorization by SCCBOE: 2010



Year Opened: 2011



Renewal Year(s): 2016, 2021



Current Charter Term: 2021-2026

Financial Data

\$124,680
\$76,093
\$40,000
\$12,331
15%
\$537,404
\$180,000
Leased
Yes
No
401(a)
11%

Data reported by school as of February 1, 2022.

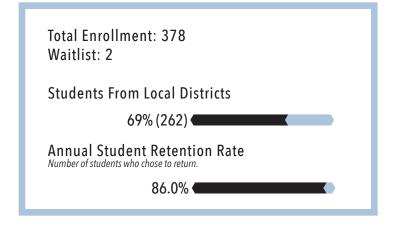
Student to Teacher Ratio Grades 9-12 18:1

Teachers		Administrators		Support Staff	
African American	1	African American	0	African American	0
Asian	8	Asian	2	Asian	0
White	7	White	1	White	0
Hispanic	4	Hispanic	0	Hispanic	2
Other	0	Other	0	Other	1
Two or More Races	1	Two or More Races	0	Two or More Races	0
Total	21	Total	3	Total	3
Average Tenure Teaching	5	Average Tenure at Site	8	Average Tenure at Site	3
Average Tenure at Site	4				

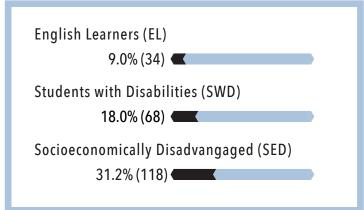
Executive Director: Jonathan Stewart CMO: Summit Public Schools

285 Blossom Hill Rd. • San José, CA 95123 • Tel: 408-729-1981 • E-mail: jstewart@summitps.org

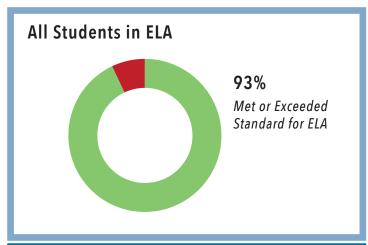
STUDENT ENROLLMENT



STUDENT GROUPS

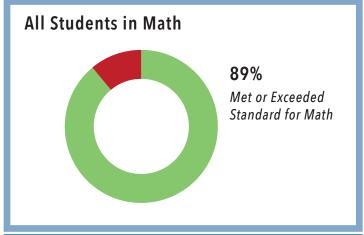


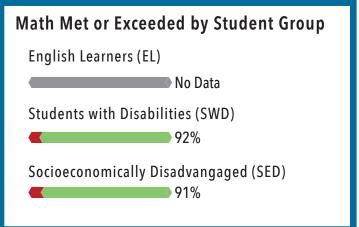
ELA: SUMMIT INTERNAL



ELA Met or Exceeded by Student Group English Learners (EL) No Data Students with Disabilities (SWD) 96% Socioeconomically Disadvangaged (SED) 89%

MATH: SUMMIT INTERNAL







Sunrise Middle School

Academic Year 2021-2022 • Current Grade Span: 5-8



Fast Facts



District Appeal or Countywide: District Appeal (SJUSD)



Authorization by SCCBOE: 2014



Year Opened: 2011



Renewal Year(s):

2018



Current Charter Term: 2019-2026

Financial Data

\$100,500
\$74,466
\$49,416
\$13,368
N/A
N/A
\$214,107
Leased
Yes
No
403(b)
10%

Data reported by school as of February 1, 2022.

Student to Teacher RatioGrades 4-8 30:1

Teachers		Administrators		Support Staff	
African American	0	African American	0	African American	1
Asian	2	Asian	1	Asian	0
White	6	White	2	White	1
Hispanic	6	Hispanic	1	Hispanic	15
Other	0	Other	0	Other Other	0
Two or More Races	0	Two or More Races	0	Two or More Races	1
Total	14	Total	4	Total	18
Average Tenure Teaching	7.85	Average Tenure at Site	7.5	Average Tenure at Site	3.3
Average Tenure at Site	2.36				


Director: Teresa Robinson CMO: None

1149 E. Julian St., Bldg. G • San José, CA 95116 • Tel: 408-659-4785 • E-mail: teresa@sunrisemiddle.org

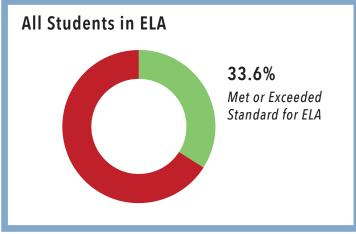
STUDENT ENROLLMENT

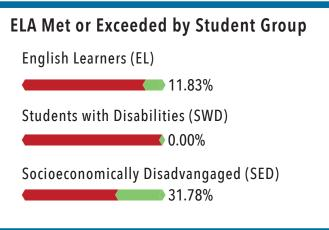
Total Enrollment: 299 Waitlist: 2 Students From Local Districts 79% (236) Annual Student Retention Rate Number of students who chose to return. 98.3%

STUDENT GROUPS

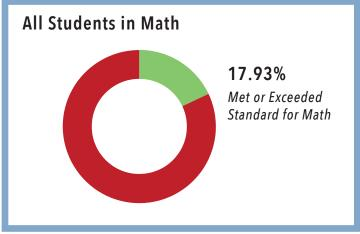


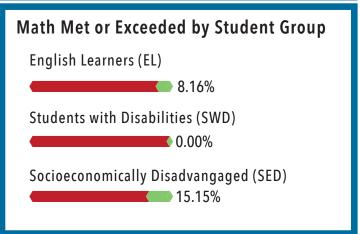
ELA: CAASPP





MATH: CAASPP







University Preparatory Academy

Academic Year 2021-2022 • Current Grade Span: 7-12



Fast Facts



District Appeal or Countywide: Countywide



Authorization by SCCBOE: 2006



Year Opened: 2007



Renewal Year(s): 2010, 2014, 2019



Current Charter Term: 2020-2027

Financial Data

Average Site Administrator Salary	\$120,451
Average Teacher Salary	\$76,111
Average Classified Staff Salary	\$59,609
Average per Pupil Cost	\$12,104
CMO Rate	N/A
CMO Fee	N/A
Facility Cost	\$972,418
Facility - Leased/Owned	Leased
Participates in STRS	Yes
Participates in PERS	No
Other Retirement Benefits	403(b)
Annual Teacher Attrition Rate	8%
(Teachers Not Returning/Total Teachers)	

Data reported by school as of February 1, 2022.

Student to Teacher Ratio

Grades 4-8 31:1 Grades 9-12 30:1

Teachers		Administrators		Support Staff	
African American	0	African American	0	African American	1
Asian	8	Asian	2	Asian	1
White	21	White	3	White	7
Hispanic	4	Hispanic	0	Hispanic	1
Other	0	Other	0	Other	0
Two or More Races	0	Two or More Races	0	Two or More Races	0
Total	33	Total	5	Total	10
Average Tenure Teaching	7.2	Average Tenure at Site	6.8	Average Tenure at Site	4.8
Average Tenure at Site	6.8				


Executive Director: David Porter CMO: None

2315 Canoas Garden Ave. • San José, CA 95125 • Tel: 408-723-1839 • E-mail: dporter@upatoday.com

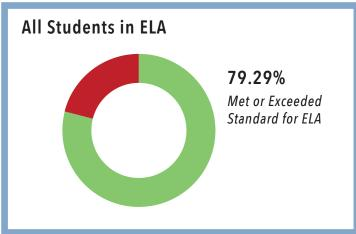
STUDENT ENROLLMENT

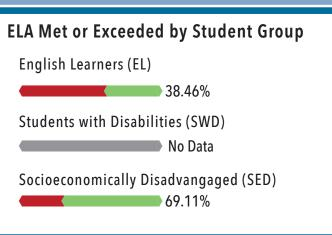
Total Enrollment: 718 Waitlist: 325 Students From Local Districts 100% (718) Annual Student Retention Rate Number of students who chose to return. 97%

STUDENT GROUPS

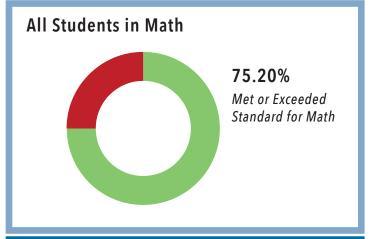


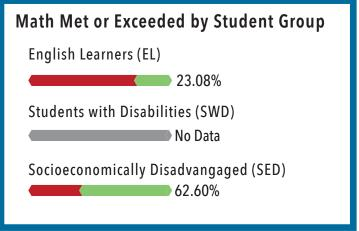
ELA: NWEA MAP/SBAC ELA





MATH: NWEA MAP/SBAC MATH







Voices College-Bound Language Academy at Morgan Hill

Academic Year 2021-2022 • Current Grade Span: TK-7



Fast Facts



District Appeal or Countywide: District Appeal (MHUSD)



Authorization by SCCBOE: 2014



Year Opened: 2015



Renewal Year(s):

2017



Current Charter Term: 2018-2025

Financial Data

Average Site Administrator Salary	\$79,767
Average Teacher Salary	\$56,732
Average Classified Staff Salary	\$29,911
Average per Pupil Cost	\$15,161
CMO Rate	17%
CMO Fee	\$1,061,288
Facility Cost	\$750,000
Facility - Leased/Owned	Leased
Participates in STRS	Yes
Participates in PERS	No
Other Retirement Benefits	401(k)
Annual Teacher Attrition Rate	23%
(Teachers Not Returning/Total Teachers)	

Data reported by school as of February 1, 2022.

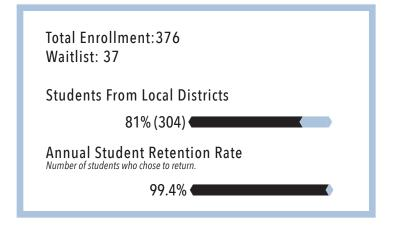
Student to read	ner Kallo		
Grades TK/K	27:1	Grades 1-3	25:1
Grades 4-8	22:1		

Teachers		Administrators		Support Staff	
African American	0	African American	0	African American	0
Asian	1	Asian	0	Asian	0
White	1	White	0	White	0
Hispanic	14	Hispanic	3	Hispanic	16
Other	0	Other	0	Other	0
Two or More Races	0	Two or More Races	0	Two or More Races	0
Total	16	Total	3	Total	16
Average Tenure Teaching	1.68	Average Tenure at Site	2.33	Average Tenure at Site	2.56
Average Tenure at Site	1.68				

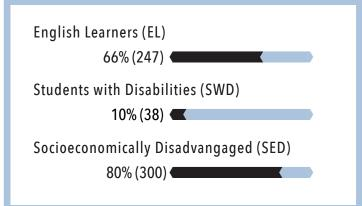
Principal: Llesenia Villalobos CMO: Voices College-Bound Language Academies

610 Jarvis Dr. • Morgan Hill, CA 95037 • Tel: 408-791-1700 • E-mail: lvillalobos@voicescharterschool.com

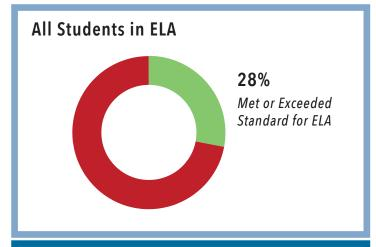
STUDENT ENROLLMENT



STUDENT GROUPS

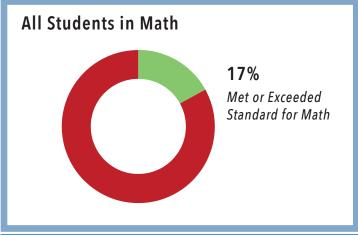


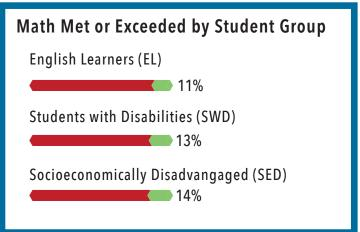
ELA: NWEA MAP



ELA Met or Exceeded by Student Group English Learners (EL) 14% Students with Disabilities (SWD) 17% Socioeconomically Disadvangaged (SED) 21%

MATH: NWEA MAP







Voices College-Bound Language Academy at Mt. Pleasant

Academic Year 2021-2022 • Current Grade Span: TK-7



Fast Facts



District Appeal or Countywide: District Appeal (MPESD)



Authorization by SCCBOE: 2015



Year Opened: 2015



Renewal Year(s): 2019



Current Charter Term: 2020-2027

Financial Data

Average Site Administrator Salary	\$85,667
Average Teacher Salary	\$58,691
Average Classified Staff Salary	\$31,068
Average per Pupil Cost	\$15,576
CMO Rate	17%
CMO Fee	\$863,820
Facility Cost	\$700,000
Facility - Leased/Owned	Leased
Participates in STRS	Yes
Participates in PERS	No
Other Retirement Benefits	401(k)
Annual Teacher Attrition Rate	29%
(Teachers Not Returning/Total Teachers)	

Data reported by school as of February 1, 2022.

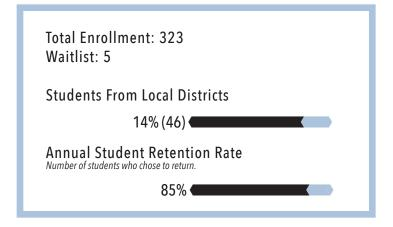
Student to read	iner Ratio		
Grades TK/K	25:1	Grades 1-3	22:1
Grades 4-8	21:1		

Teachers		Administrators		Support Staff	
African American	0	African American	1	African American	0
Asian	0	Asian	0	Asian	0
White	0	White	0	White	0
Hispanic	14	Hispanic	2	Hispanic	21
Other	0	Other	0	Other	0
Two or More Races	1	Two or More Races	0	Two or More Races	1
Total	15	Total	3	Total	22
Average Tenure Teaching	2.13	Average Tenure at Site	1.33	Average Tenure at Site	1.54
Average Tenure at Site	1.93				


Principal: Christina Deberry CMO: Voices College-Bound Language Academies

14271 Story Rd. • San José, CA 95127 • Tel: 408-571-6404 • E-mail: cdeberry@voicescharterschool.com

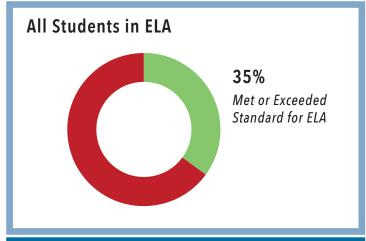
STUDENT ENROLLMENT



STUDENT GROUPS

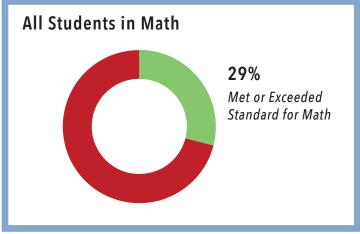


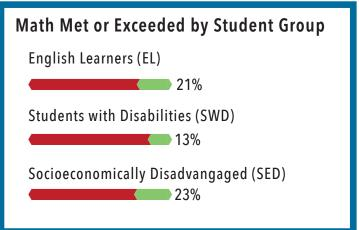
ELA: NWEA MAP



ELA Met or Exceeded by Student Group English Learners (EL) 17% Students with Disabilities (SWD) 15% Socioeconomically Disadvangaged (SED) 32%

MATH: NWEA MAP





The Santa Clara County Board of Education oversaw 22 operating charter schools in 2021-22.

Year	Charter Petition Activity	Approved	Denied	Total SCCOE Schools
2003	Received two (2) petitions on appeal • Approved Leadership Public School - San José (denied by East Side Union High School District) - High School (Grades 9-12) - opened July 2004 • Approved Bullis Charter School (denied by Los Altos Elementary) - K-6 - opened July 2004	2	0	2
2004	Received three (3) petitions for countywide charter schools • Approved Pathfinder Charter School (Grades 9-12) - Opened July 2005 • Denied Ready to Work Independent Study Charter • Denied Ready to Work Independent Study Charter (2nd petition)	1	2	3
2005	 Received two (2) petitions on appeal Approved Leadership Public Schools - Campbell (denied by Campbell Union High School District) - High School (Grades 9-12) - opened July 2006 Approved Discovery Charter School (denied by Moreland Elementary) - (Grades K-8) opened July 2006 	2	0	5
2006	 Received one (1) petition for a countywide charter school: Approved University Preparatory Academy (Grades 7-12) - opened July 2007 Received four petitions on appeal: Approved Rocketship One (Mateo Sheedy) (denied by San José Unified) - Elementary (Grades K-6) opened July 2007 Denied RAICES College Preparatory (Grades K-6) (denied by Alum Rock) Denied South Bay Preparatory Academy (Grades 6-12) (denied by Campbell Union High School District) Denied Community Elementary Charter School (Grades K-5) (denied by Alum Rock) Charter Schools Closed: Pathfinder Charter School: closed January 2007 	2	3	6
2007	 Received two (2) petitions on appeal: Approved ACE Charter School (denied by Alum Rock) - Middle School (Grades 5-8) - opened July 2008 Approved South Bay Preparatory Academy (denied by Campbell Union High School District) (Grades 6-12) - opened July 2009 	2	0	8
2008	Received one (1) petition for countywide charter school: • Approved Magnolia Science Academy- Santa Clara (Grades 6-12); opened fall 2010 Received one petition on appeal: • Approved Rocketship Two (Sí Se Puede) (denied by Alum Rock) - (Grades K-6) opened 2009 Charter Schools Closed: • Leadership Public Schools - Campbell: Closed July 2008	2	0	9
2009	 Received one (1) petition for countywide charter: Approved Rocketship Countywide (Grades K-6); opened first school fall 2010 - five (5) total schools approved Received one petition on appeal: Approved Downtown College Prep (Grades 6-12); (denied by East Side Union High School District) opened fall 2011 	2	0	11
2010	Received two (2) petitions for countywide charters: • Approved Flex Academy Silicon Valley (Grades 6-12) opened in fall 2011 • Approved Communitas (Grades 9-12) opened fall 2012 Charter Schools Closed: • South Bay Preparatory Academy - Closed summer 2010	2	0	12

Year	Charter Petition Activity	Approved	Denied	Total SCCOE Schools
2011	 Received twenty (20) petitions for new charter schools: Approved Rocketships Eight (8) - Twenty-Eight (28) (Grades K-6); scheduled to open fall 2013 to fall 2016 (20 total). Received four (4) countywide petitions for sites previously authorized under one countywide charter: Approved Rocketships Four (4) - Seven (7) (Grades K-6) opened fall 2011 and fall 2012 (4 total) Received two petitions on appeal: Approved Summit Tahoma (Grades 9-12) (denied by East Side Union High School District); opened fall 2012 Denied American Indian Charter School (denied by San José Unified) 	25	1	37
2012	Received two (2) petitions for countywide charter schools: • Denied Discovery II (K-8) • Approved Summit Denali (Grades 6-12; (located in Fremont Union High School District); opened fall 2013	1	1	38
2013	Received four (4) petitions on appeal: • Approved Discovery II (Grades K-8) (denied by San José Unified); opened fall 2013 • Approved Alpha II (Alpha José Hernández) (Grades 6-8) (denied by Alum Rock); opened fall 2014 • Denied Morgan Hill Prep (Grades K-8) (denied by Morgan Hill Unified) • Withdrawn by Petitioner - Rocketship Morgan Hill (denied by Morgan Hill Unified) Charter Schools Closed: • Communitas - Closed Spring 2013	2	1	39
2014	 Received six (6) petitions on appeal: Approved Renewal Sunrise Middle (Grades 6-8) (denied for renewal by San José Unified); remained open Approved Rocketship Fuerza (Grades TK-5) (denied by Alum Rock Elementary); opened fall 2014 Approved Spark Charter School (Grades K-8) (denied by Sunnyvale Elementary); opened fall 2015 Approved Voices College-Bound Language Academy at Morgan Hill (Grades TK-8) (denied by Morgan Hill Unified); opened fall 2015 Denied Morgan Hill Prep (Grades TK-8) (denied by Morgan Hill Unified) Petition withdrawn for Rocketship Morgan Hill (K-5) (denied by Morgan Hill Unified) Withdrawn Charter Schools: Rocketships Eight (8) - Twenty-eight (28) based on settlement 	4	1	23
2015	Received three (3) petitions on appeal: • Denied Wei Yu International Charter (K-8) (denied by Moreland School District) (approved by State Board of Education (SBE) in 2016 - closed 2017) • Approved Voices College-Bound Language Academy at Mount Pleasant (Grades TK-8) (denied by Mount Pleasant Elementary); opened fall 2015 • Denied STEM Academy of Silicon Valley (Grades TK-8) (denied by Santa Clara Unified) Received and approved two (2) petitions for renewal: • Silicon Valley Flex, Summit Tahoma	1	2	24

Year	Charter Petition Activity	Approved	Denied	Total SCCOE Schools
2016	Received and approved seven (7) petitions for renewal: • Downtown College Prep, ACE Empower Academy, Rocketship Discovery Prep, Bullis Charter, Rocketship Brilliant Minds, Rocketship Sí Se Puede, Alpha Public Schools: José Hernández Received three (3) countywide petitions and one (1) SCCOE-dependent petition: • Withdrawn by Petitioner - The Legacy Academy Charter School • Approved The Legacy Academy Charter School - opened Aug 2018 • Approved Opportunity Youth Program (SCCOE-Dependent) - opened Aug 2016 • Denied Options for Youth Charter Schools Closed: • Silicon Valley Flex: July 2016 • Leadership Public Schools-San José: July 2016 • Magnolia Science Academy-Santa Clara: August 2016	2	1	23
2017	 Received and approved three (3) petitions for renewal: Rocketship Alma, Voices College-Bound Language Academy at Morgan Hill, Summit Denali Received three (3) new petitions on appeal: No Action taken on Promise Academy *(K-12) (denied by San José Unified, approved by State Board of Education as K-8); 2017 failed to open 2019 Denied Perseverance Preparatory School (5-8) (denied by San José Unified, approved by State Board of Education); opened August 2019 Denied KIPP East Side High School (9-12) (denied by East Side Union High School District, approved by State Board of Education); opened August 2018 	0	2-1*	23
2018	Received and approved three (3) petitions for renewal: • Discovery II, Rocketship Fuerza Community Prep, Sunrise Middle School Received and denied one (1) petition for renewal: • Spark Charter (appealed to SBE, denied by SBE) Received one (1) new petition on appeal: • Denied Eureka! Inclusive Charter School (TK-8) (denied by San José Unified) Charter Schools Closed: • Spark Charter: June 2018	0	1	21
2019	Received and approved four (4) petitions for renewal: • Discovery I, Voices Mount Pleasant, Rocketship Mateo Sheedy, University Preparatory Academy Received and conditionally approved one (1) new petition on appeal: • Eureka! Inclusive Charter School (TK-8) (denied by San José Unified) (Eureka! did not meet conditions-denial) Received and approved one (1) petition for renewal on appeal: • Alpha: Cornerstone Academy Preparatory (TK-8) (denied by Franklin-McKinley) Charter Schools Closed: • The Legacy Academy: March 15, 2019	2	1	21
2020	Received and approved six (6) petitions for renewal: Rocketship Los Sueños Rocketship Rising Stars Rocketship Discovery Prep ACE Empower Academy Downtown College Prep: Alum Rock Summit Public Schools: Tahoma	0	0	22

Year	Charter Petition Activity	Approved	Denied	Total SCCOE Schools
2021	Recieved and approved one (1) petition for renewal: Opportunity Youth Academy	0	0	22
2022 (Jan- May)	No New or Renewal petitions received due to two-year extension of charter terms for any charter whose term expired between January 1, 2022 and June 30, 2025.	0	0	22

SCCBOE Petition History Summary

7			2	2	2
Z	U	u	15	-2	Z

2005-22					
Total Initial Petitions Reviewed	72				
Total Approved	52				
Total Denied	16				
Total Withdrawn	3				
Total No Action	1				
Total Schools Closed	9				
Total Schools Not Opened	15				
Total Schools Lapsed	6				
Total Revoked	0				
Total Currently Active	22				

Source: Santa Clara County Office of Education (2022).

 ${\bf Board\ Meeting\ agendas,\ minutes\ and\ recordings\ found\ at\ http://www.sccoe.org/countyboard}$

Legislative Intent

The provisions enabling charter schools in California were established by the "Charter Schools Act of 1992." The legislative intent is defined in Education Code 47601. The following includes direct quotes, summaries, and explanations of pertinent sections of the Charter School Act.

Education Code 47601

It is the intent of the Legislature, in enacting this part, to provide opportunities for teachers, parents, pupils, and community members to establish and maintain schools that operate independently from the existing school district structure, as a method to accomplish all of the following:

- (a) Improve pupil learning.
- (b) Increase learning opportunities for all pupils, with special emphasis on expanded learning experiences for pupils who are identified as academically low achieving.
- (c) Encourage the use of different and innovative teaching methods.
- (d) Create new professional opportunities for teachers, including the opportunity to be responsible for the learning program at the school site.
- (e) Provide parents and pupils with expanded choices in the types of educational opportunities that are available within the public school system.
- (f) Hold the schools established under this part accountable for meeting measurable pupil outcomes, and provide the schools with a method to change from rule-based to performance-based accountability systems.
- (g) Provide vigorous competition within the public school system to stimulate continual improvement.

Nonsectarian, non-discriminatory, no tuition

Charter schools are free public schools and are required to be nonsectarian and are prohibited from engaging in discriminatory practices as defined by law and cannot charge tuition. These provisions are found in Education Code 47605(e).

Education Code 47605(e)

In addition to any other requirement imposed under this part, a charter school shall be nonsectarian in its programs, admission policies, employment practices, and all other operations, shall not charge tuition, and shall not discriminate against any pupil on the basis of the characteristics listed in Section 220.

Charter Petition Review and Approval or Denial

The provisions regarding charter petition review and decisions are found in Education Code 47605(c)(1-8). These provisions state the legislative intent that "the establishment of charter schools should be encouraged" and require the finding of one or more factors in order to deny a charter petition. In order to deny a petition, the authorizing board must find one or more of the following facts:

- The charter school presents an unsound educational program for the pupils to be enrolled in the charter school.
- The petitioners are demonstrably unlikely to successfully implement the program set forth in the petition.
- The petition does not contain the number of signatures required.
- The petition does not contain an affirmation of each of the required conditions.
- The petition does not contain a declaration of whether or not the charter school shall be deemed the exclusive public employer of the employees of the charter school for purposes of EERA (Educational Employee Relations Act) (Chapter 10.7 (commencing with Section 3540) of Division 4 of Title 1 of the Government Code).
- The charter school is demonstrably unlikely to serve the interests of the entire community in which the school is proposing to locate. Analysis of this shall include consideration of the fiscal impact of the proposed charter school. A finding under this section requires specific facts and circumstances showing:
 - a. The extent to which the proposed charter school would substantially undermine the existing services, academic offerings, or programmatic offerings of the district.
 - b. Whether the proposed charter school would duplicate an existing program currently offered and the existing program has sufficient capacity to meet the needs of the pupils the charter school was proposing to serve.

- The school district is not positioned to absorb the fiscal impact of the proposed charter school.
- The petition does not contain reasonably comprehensive descriptions of the required elements (see A-O).
- (A) (i) The educational program of the charter school, designed, among other things, to identify those whom the school is attempting to educate, what it means to be an "educated person" in the 21st century, and how learning best occurs. The goals identified in that program shall include the objective of enabling pupils to become self-motivated, competent, and lifelong learners.
 - (ii) The annual goals for the charter school, for all pupils and for each subgroup of pupils identified pursuant to Section 52052, to be achieved in the state priorities, as described in subdivision (d) of Section 52060, that apply for the grade levels served, by the charter school, and specific annual actions to achieve those goals. A charter petition may identify additional school priorities, the goals for the school priorities, and the specific annual actions to achieve those goals.
 - (iii) If the proposed school will serve high school pupils, the manner in which the charter school will inform parents about the transferability of courses to other public high schools and the eligibility of courses to meet college entrance requirements. Courses offered by the charter school that are accredited by the Western Association of Schools and Colleges may be considered transferable and courses approved by the University of California or the California State University as creditable under the "A" to "G" admissions criteria may be considered to meet college entrance requirements.
- (B) The measurable pupil outcomes identified for use by the charter school. "Pupil outcomes," for purposes of this part, means the extent to which all pupils of the school demonstrate that they have attained the skills, knowledge, and attitudes specified as goals in the school's educational program. Pupil outcomes shall include outcomes that address increases in pupil academic achievement both schoolwide and for all groups of pupils served by the charter school, as that term is defined in subdivision (a) of Section 52052. The pupil outcomes shall align with the state priorities, as described in subdivision (d) of Section 52060, that apply for the grade levels served, or the nature of the program operated, by the charter school.
- (C) The method by which pupil progress in meeting those pupil outcomes is to be measured. To the extent practicable, the method for measuring pupil outcomes for state priorities shall be consistent with the way information is reported on a school accountability report card.
- (D) The governance structure of the school, including, but not limited to, the process to be followed by the school to ensure parental involvement.
- (E) The qualifications to be met by individuals to be employed by the charter school.
- (F) The procedures that the charter school will follow to ensure the health and safety of pupils and staff. These procedures shall include:
 - (i) the requirement that each employee of the school furnish it with a criminal record summary as described in Section 44237.
 - (ii) the development of a safety plan which shall include the safety topics listed in (A) to (J) in Education Code 32282(a).
 - (iii) The school safety plan be reviewed and updated by March 1 of every year by the charter school.
- (G) The means by which the school will achieve a balance of racial and ethnic pupils, special education pupils, and English Learner pupils, including redesignated fluent English proficient pupils, that is reflective of the general population residing within the territorial jurisdiction of the school district to which the charter petition is submitted.
- (H) Admission policies and procedures, consistent with subdivision (e).
- (I) The manner in which annual, independent financial audits shall be conducted, which shall employ generally accepted accounting principles, and the manner in which audit exceptions and deficiencies shall be resolved to the satisfaction of the chartering authority.
- (J) The procedures by which pupils can be suspended or expelled from the charter school for disciplinary reasons or otherwise involuntarily removed from the charter school for any reason. These procedures, at a minimum, shall include an explanation of how the charter school will comply with federal and state constitutional procedural and substantive due process requirements that is consistent with all of the following:

- (i) For suspensions of fewer than 10 days, provide oral or written notice of the charges against the pupil and, if the pupil denies the charges, an explanation of the evidence that supports the charges and an opportunity for the pupil to present his or her side of the story.
- (ii) For suspensions of 10 days or more and all other expulsions for disciplinary reasons, both of the following:
- (I) Provide timely, written notice of the charges against the pupil and an explanation of the pupil's basic rights.
- (II) Provide a hearing adjudicated by a neutral officer within a reasonable number of days at which the pupil has a fair opportunity to present testimony, evidence, and witnesses and confront and cross-examine adverse witnesses, and at which the pupil has the right to bring legal counsel or an advocate.
- (iii) Contain a clear statement that no pupil shall be involuntarily removed by the charter school for any reason unless the parent or guardian of the pupil has been provided written notice of intent to remove the pupil no less than five schooldays before the effective date of the action. The written notice shall be in the native language of the pupil or the pupil's parent or guardian or, if the pupil is a foster child or youth or a homeless child or youth, the pupil's educational rights holder, and shall inform him or her of the right to initiate the procedures specified in clause (ii) before the effective date of the action. If the pupil's parent, guardian, or educational rights holder initiates the procedures specified in clause (ii), the pupil shall remain enrolled and shall not be removed until the charter school issues a final decision. For purposes of this clause, "involuntarily removed" includes disenrolled, dismissed, transferred, or terminated, but does not include suspensions specified in clauses (i) and (ii).
- (K) The manner by which staff members of the charter schools will be covered by the State Teachers' Retirement System, the Public Employees' Retirement System, or federal social security.
- (L) The public school attendance alternatives for pupils residing within the school district who choose not to attend charter schools.
- (M) The rights of any employee of the school district upon leaving the employment of the school district to work in a charter school, and of any rights of return to the school district after employment at a charter school.
- (N) The procedures to be followed by the charter school and the entity granting the charter to resolve disputes relating to provisions of the charter.
- (O) The procedures to be used if the charter school closes. The procedures shall ensure a final audit of the school to determine the disposition of all assets and liabilities of the charter school, including plans for disposing of any net assets and for the maintenance and transfer of pupil records.

Charter Petition Denial and Appeal

Charter petitions that are denied can be appealed. Petitions denied by a local school board can be submitted on appeal to the County Board of Education and petitions denied by the County Board of Education can be submitted on appeal to the State Board of Education, only if there is an abuse of discretion by the County Board of Education. These provisions are found in Education Code 47605(k).

Education Code 47605(k)

If the governing board of a school district denies a petition, the petitioner may elect to submit the petition for the establishment of a charter school to the County Board of Education within 30 days. At the same time the petition is submitted to the County Board, the petitioner shall also provide a copy of the petition to the school district. The County Board of Education shall review the petition pursuant to subdivisions (b) and (c). If the petition submitted on appeal contains new or different material terms, the County Board shall immediately remand the petition back to the governing board of the school district for reconsideration, the petitioner may resubmit to the County Board of Education for establishment of the charter. If the petitioner elects to submit a petition for establishment of a charter school to the County Board of Education and the County Board of Education, the petition, the petitioner may file a petition for establishment of a charter school with the State Board of Education, and the state board may approve the petition, in accordance with Education Code 47605(b), however, the State Board will not become the charter school's authorizer.

Petitions to the County Board of Education

Charter petitions may be submitted directly to the County Board of Education for charter schools that propose to serve student for whom the county office of education would otherwise be responsible for serving ("county-like") or for a charter school that would offer services that could not be provided by a charter school that operates in only one school district in the county. These provisions are found in Education Code sections 47605.5 and 47605.6

Education Code 47605.5

A petition may be submitted directly to a county board of education in the same manner as set forth in Section 47605 for charter schools that will serve pupils for whom the county office of education would otherwise be responsible for providing direct education and related services. Any denial of a petition shall be subject to the same process for any other county board of education denial of a charter school petition pursuant to this part.

Education Code 47605.6

- (a) (1) In addition to the authority provided by Section 47605.5, a county board of education may also approve a petition for the operation of a charter school that operates at one or more sites within the geographic boundaries of the county and that provides instructional services that are not generally provided by a county office of education. A county board of education may approve a countywide charter only if it finds, in addition to the other requirements of this section, that the educational services to be provided by the charter school will offer services to a pupil population that will benefit from those services and that cannot be served as well by a charter school that operates in only one school district in the county. A petition for the establishment of a countywide charter school pursuant to this subdivision may be circulated throughout the county by any one or more persons seeking to establish the charter school.
- (b) No later than 60 days after receiving a petition, the county board of education shall hold a public hearing on the provisions of the charter, at which time the county board of education shall consider the level of support for the petition by teachers, parents or guardians, and the school districts where the charter school petitioner proposes to place the school facilities. Following review of the petition and the public hearing, the county board of education shall either grant or deny the charter within 90 days of receipt of the petition. However, this date may be extended for an additional 30 days if both parties agree to the extension. A county board of education may impose any additional requirements beyond those required by this section that it considers necessary for the sound operation of a countywide charter school. A county board of education may grant a charter for the operation of a school under this part only if the board is satisfied that granting the charter is consistent with sound educational practice and that the charter school has reasonable justification for why it could not be established by petition to a school district pursuant to Education Code Section 47605. The county board of education shall deny a countywide petition for approval if the board finds one or more of the following:
 - (1) The charter school presents an unsound educational program for the pupils to be enrolled in the charter school.
 - (2) The petitioners are demonstrably unlikely to successfully implement the program set forth in the petition.
 - (3) The petition does not contain the number of signatures required by subdivision (a).
 - (4) The petition does not contain an affirmation of each of the conditions described in subdivision (d).
 - (5) The petition does not contain reasonably comprehensive descriptions of all of the charter elements.
 - (6) A declaration of whether or not the charter school shall be deemed the exclusive public school employer of the employees of the charter school for purposes of the Educational Employment Relations Act (Chapter 10.7 (commencing with Section 3540) of Division 4 of Title 1 of the Government Code).
 - (7) Any other basis that the county board of education finds justifies the denial of the petition.

Charter Renewal

The terms of a charter and charter renewal are covered in Education Code 47607(b)-(c) and (e) and 47607.2. A charter may be initially granted for a period of up to five years, and may be renewed at the end of that term. Each renewal shall be for a period of up to five years and may be renewed at the end of that term. The California legislature has identified specific academic criteria that must be satisfied in order for a charter to be reviewed. These criteria are found in Education Code 47607 and 47607.2.

Education Code 47607

- (b) Renewals and material revisions of charters are governed by the standards and criteria described in Section 47605, and shall include, but not be limited to, a reasonably comprehensive description of any new requirement of charter schools enacted into law after the charter was originally granted or last renewed.
- (c) (1) As an additional criterion for determining whether to grant a charter renewal, the chartering authority shall consider the performance of the charter school on the state and local indicators included in the evaluation rubrics adopted pursuant to Section 52064.5.
 - (2) (A) The chartering authority shall not deny renewal for a charter school pursuant to this subdivision if either of the following apply for two consecutive years immediately preceding the renewal decision:
 - (i) The charter school has received the two highest performance levels schoolwide on all the state indicators included in the evaluation rubrics adopted pursuant to Section 52064.5 for which it receives performance levels.
 - (ii) For all measurements of academic performance, the charter school has received performance levels schoolwide that are the same or higher thanW the state average and, for a majority of subgroups performing statewide below the state average in each respective year, received performance levels that are higher than the stae average.
 - (iii) Notwithstanding clauses (i) and (ii), a charter school eligible for technical assistance pursuant to Section 47607.3 shall not qualify for renewal under this paragraph.
 - (iv) A charter school that meets the criteria established by this paragraph and subdivision (a) of Section 47607.2 shall not qualify for treatment under this paragraph.
 - (B) The chartering authority that granted the charter may renew a charter pursuant to this paragraph for a period of between five and seven years:
 - (C) A charter that satisfies the criteria in subpargraph (A) shall only be required to update the petition to include a reasonably comprehensive description of any new requirement of charter schools enacted into law after the charter was originally granted or last renewed and as necessary to reflect the current program offered by the charter.
 - (3) For purposes of this section and Section 47607.2, "measurements of academic performance" means indicators included in the evaluation rubrics adopted pursuant to Section 52064.5 that are based on statewide assessments in the California Assessment of Student Performance and Progress system, or any successor system, the English Language Proficiency Assessments for California, or any successor system, and the college and career readiness indicator.
 - (4) For purposes of this section and Section 47607.2, "subgroup" means numerically significant pupil subgroups as defined in paragraph (1) of subdivision (a) of Section 52052.
 - (5) To qualify for renewal under clause (i) of subparagraph (A) of paragraph (2), subparagraph (A) of paragraph (1) of subdivision (a) of Section 47607.2, or paragraph (2) of subdivision (a) of Section 47607.2, the charter school shall have schoolwide performance levels on at least two measurements of academic performance per year in each of the two consecutive years immediately preceding the renewal decision. To qualify for renewal under clause (ii) of subparagraph (A) of paragraph (B) of paragraph (B) of paragraph (D) of Section 47607.2, the charter school shall have performance levels on at least two measurements of academic performance for at least two subgroups. A charter school without sufficient performance levels to meet these criteria shall be considered under subdivision (b) of Section 47607.2.
 - (6) For purposes of this section and Section 47607.2, if the dashboard indicators are not yet available for the most recently completed academic year before renewal, the chartering authority shall consider verifiable data provided by the charter school related to the dashboard indicators, such as data from the California Assessment of Student Performance and Progress, or any successor system, for the most recent academic year.
- (e) Notwithstanding subdivision (c) and subdivisions (a) and (b) of Section 47607.2, the chartering authority may deny renewal of a charter school upon finding that the school is demonstrably unlikely to successfully implement the program set forth in the petition due to substantial fiscal or governance factors or is no serving all the pupils who wish to attend as documented pursuant to subdivision (d). The chartering authority may deny renewal of a charter school under this subdivision only after it has provided at least 30 days' notice to the charter school of the alleged violation and provided the charter school with a reasonabe opportunity to cure the violation, including a corrective

action plan proposed by the charter school. The chartering authority may deny renewal only by making either of the following findings:

- 1. The corrective action proposed by the charter school has been unsuccessful.
- 2. The violations are sufficiently severe and pervasive as to render a corrective action plan unviable.

Education Code 47607.2

- (a) (1) The chartering authority shall not renew a charter if either of the following apply for two consecutive years immediately preceding the renewal decision.
 - (A) The charter school has received the two lowest performance levels schoolwide on all the state indicators included in the evaluation rubrics adopted pusuant to Section 52064.5 for which it receives performance levels.
 - (B) For all measurements of academic performance, the charter school has received performance levels schoolwide that are lower than the state average and, for a majority of subgroups performing statewide below the state average and, for a majority of subgroups performing statewide below the state average in each respective year, received performance levels that are lower than the state average.
 - (3) The chartering authority shall consider the following factors, and may renew a charter that meets the criteria in paragraph (1) only upon making both of the following written factual findings, specific to the particular petition, setting forth specific facts to support findings:
 - (A) The charter school is taking meaningful steps to address the underlying cause or causes of low perfomance, and those steps are reflected, or will be reflected, in a written plan adopted by the governig body of the charter school.
 - (B) There is clear and convincing evidence showing either of the following:
 - (i) The school achieved measurable increases in academic achievemenent, as defined by at least one year's progress for each year in school.
 - (ii) Strong postsecondary outcomes, as defined by college enrollment, persistence, and completion rates equal to peers.
 - (4) Verified data, as decribed in subdivision (c), shall be considered by the chartering authority until June 30, 2025, for a charter school pursuant to this subdivision, operating on or before 2020, only for the school's next two subsequent renewals.
 - (5) For a charter renewed pursuant to this subdivision, the chartering authority may grant renewal for a period of two years.
- (b) (1) For charters which the paragraph (2) of subdivision (c) of Section 47607 and subdivision (a) of Section 47607.2 do not apply, the chartering authority shall consider the schoolwide performance and performance of all subgroups of pupils served by the charter school on the state indicators included in the evaluation rubrics adopted pursuant to Section 52064.5 and the performance of the charter school on the local indicators included in the evaluation rubrics adopted pursuant to Section 52064.5.
 - (2) The chartering authority shall provide greater weight to performance on measurements of academic performance in determining whether to grant a charter renewal.
 - (3) In addition to the state and local indicators, the chartering authority shall consider clear and convincing evidence showing either of the following:
 - (A) The school has achieved measurable increases in academic achievement, as defined by at least one year's progress for each year in school.
 - (B) Strong postsecondary outcomes, as defined by college enrollment, persistence, and completion rates equal to similar peers.
 - (6) The chartering authority may deny a charter renewal pursuant to this subdivision only upon making written findings, that the charter school has failed to meet or make sufficient progress towards meeting standards that provide a benefit to the pupils of the school, that closure of the charter school is in the best interest of pupils and, if applicable pursuant to paragraphs (2) and (3), that its decision provided greater weight to performance on measurements of academic performance.
 - (7) For a charter renewed pursuant to this subdivision, the chartering authority shall grant a renewal for a period of five years.

Acronyms

ADA Average Daily Attendance NWEA MAP Northwest Evaluation Association Measures of Academic Progress ARUSD . . . Alum Rock Union School District K Kindergarten **CAASPP** . . California Assessment of Student Performance and Progress LCAP . . . Local Control Accountability Plan CDE California Department of Education LCFF Local Control Funding Formula **CMO** Charter Management Organization LEA . . . Local Educational Agency COE County Office of Education OYA Opportunity Youth Academy COVID-19 . Coronavirus Disease 2019 N/A Not Applicable DCP Downtown College Preparatory PERS Public Employee Retirement System EC Education Code SBAC . . . Smarter Balanced Assessment Consortium EL English Learner SBE. State Board of Education ELA. English Language Arts SED Socioeconomically Disadvantaged ELD. . . . English Language Development SELPA . . . Special Education Local Plan Area **ESUHSD** . . East Side Union High School District **SCCBOE** . . Santa Clara County Board of Education FMSD. . . . Franklin-McKinley School District **SCCOE** . . Santa Clara County Office of Education FRL . . . Free and Reduced Lunch SJUSD . . . San José Unified School District FTE Full-Time Equivalent SPED Special Education IEP Individual Education Plan STRS State Teacher Retirement System **GRAD** . . . Graduation **SWD** Students with Disabilities LASD . . . Los Altos School District TK Transitional Kindergarten MHUSD . . . Morgan Hill Unified School District **UPA** . . . University Preparatory Academy MPESD . . . Mt.Pleasant Elementary School District

MSD . . . Moreland School District

Informational Sources

The SCCOE Charter Schools Department references many information sources in the 2021-22 Annual Charter School Data Book. These sources (listed below) include charter schools self-reported information, individual charter school financial audits, government and educational sources, SCCBOE meeting agendas, minutes, and various websites.

Charter Schools

(FY 2020-21 Financial Audits and self-reported data as of February 1, 2022)

- ACE Empower Academy
- Alpha: Cornerstone Academy Preparatory School
- Alpha: José Hernández
- Bullis Charter (North/South)
- Downtown College Prep Alum Rock (Middle/High)
- Discovery Charter I
- Discovery Charter II
- Opportunity Youth Academy
- Rocketship Academy for Brilliant Minds
- Rocketship Alma Academy
- Rocketship Discovery Prep
- Rocketship Fuerza Community Prep
- Rocketship Los Sueños Academy
- Rocketship Mateo Sheedy Elementary
- Rocketship Rising Stars Academy
- Rocketship Sí Se Puede Academy
- Summit Public School: Denali
- Summit Public School: Tahoma
- Sunrise Middle School
- University Preparatory Academy
- Voices College-Bound Language Academy at Morgan Hill
- Voices College-Bound Language Academy at Mt. Pleasant

Educational Sources

(Not all sources offer public access)

- 2019-20 Dataquest http://dq.cde.ca.gov/dataquest
- 2020-21 Dataquest http://dq.cde.ca.gov/dataquest
- 2021-22 Dataquest http://dq.cde.ca.gov/dataquest
- California Assessment of Students Performance and Progress (CAASPP) Results https://caaspp-elpac.cde.ca.gov/caaspp/
- California Department of Education (CDE) https://cde.ca.gov
- California School Dashboard https://www.caschooldashboard.org/#/Home
- Santa Clara County Board of Education Meeting Minutes https://go.boarddocs.com/ca/sccoe/Board.nsf/ Public
- Santa Clara County Office of Education website https://www.sccoe.org

Acknowledgements

The SCCOE Charter Schools Department is grateful for the contributions from the SCCOE-authorized charter schools, SCCOE employees and the Santa Clara County Board of Education (SCCBOE). Assistance from each of these stakeholders has made the 2021-22 Annual Charter Schools, Data Book possible. We would also like to acknowledge their dedication to all the children of Santa Clara County and to their education.

Special recognition goes to the following:

- Santa Clara County Board of Education
- Dr. Mary Ann Dewan, Superintendent of Schools
- Stephanie Gomez, SCCOE Director of Internal Business Services
- Shanny Yam, SCCOE Director of District Business Services
- SCCOE Business, Facilities & Operations Division
- SCCOE Media & Communications Department
- SCCOE Print Shop
- SCCOE Special Education Department

The Charter Schools Department is grateful to the SCCBOE-authorized charter schools for their assistance in compiling the data and without whom this Book would not have been possible.

- ACE Empower Academy
- Alpha: Cornerstone Preparatory Academy School
- Alpha: José Hernández
- Bullis Charter (North/South)
- Downtown College Prep Alum Rock (Middle/High)
- Discovery Charter I
- Discovery Charter II
- Opportunity Youth Academy
- Rocketship Academy for Brilliant Minds
- Rocketship Alma Academy
- Rocketship Discovery Prep
- Rocketship Fuerza Community Prep
- Rocketship Los Sueños Academy
- Rocketship Mateo Sheedy Elementary
- Rocketship Rising Stars Academy
- Rocketship Sí Se Puede Academy
- Summit Public School: Denali (Middle/High)
- Summit Public School: Tahoma
- Sunrise Middle School
- University Preparatory Academy Charter
- Voices College-Bound Language Academy at Morgan Hill
- Voices College-Bound Language Academy at Mt. Pleasant

2021-22 SCCOE Charter Schools Directory

ACE EMPOWER ACADEMY

625 South Sunset Avenue San José, CA 95116 Phone: 408-729-3920 Lisamarie Reid, Principal www.acecharter.org

ALPHA PUBLIC SCHOOLS: CORNERSTONE ACADEMY PREPARATORY SCHOOL

1598 Lucretia Avenue San José, CA 95122 Phone: 408-361-3876 Marion Dickel, Principal www.alphapublicschools.org

ALPHA PUBLIC SCHOOLS: JOSÉ HERNÁNDEZ SCHOOL

1601 Cunningham Avenue San José, CA 95122 Phone: 408-780-1550 Dr. Rosie Carlson, Principal www.alphapublicschools.org

BULLIS CHARTER SCHOOL

North Campus 102 West Portola Avenue Los Altos, CA 94022

Jessica Morgan, Principal (Elementary School) Daniel Gross, Principal (Middle School)

South Campus 1124 Covington Road Los Altos, CA 94022 Phone: 650-947-4100

Lisa Stone, Principal (Elementary School) Maureen Israel, Superintendent/Principal www.bullischarterschool.com

DISCOVERY CHARTER SCHOOL I

4021 Teale Avenue San José, CA 95117 Phone: 408-243-9800

Debby Perry, Superintendent/Executive

Director

www.discoveryk8.org

DISCOVERY CHARTER SCHOOL II

762 Sunset Glen Drive San José, CA 95123 Phone: 408-300-1358 Miki Walker, Director

Debby Perry, Superintendent/Executive

Director

www.discoveryk8.org

DOWNTOWN COLLEGE PREP (DCP) ALUM ROCK

9-12 Building: 1776 Educational Park Drive,

Building H

San José, CA 95122 Phone: 408-384-4554 Terri Furton, Principal 6-8 Building: 2800 Ocala Road

San José, CA 95148 Phone: 408-942-7000 Leticia Villa-Gascon, Principal www.dcp.org

OPPORTUNITY YOUTH ACADEMY (OYA)

OYA Sobrato 512 Valley Way Milpitas, CA 95035

OYA South County 930 Wren Avenue Gilroy, CA 95020

OYA The Hub 591 North King Road, Suite 1 San José, CA 95133

OYA Washington 921 S. First Street, Suite B San José, CA 95110

OYA ConXion 749 Story Road, Suite 10 San José, CA 95122

OYA Snell 3550 Snell Avenue San José, CA 95136 Phil Morales, Director

http://www.sccoe.org/depts/students/oya

ROCKETSHIP ALMA ACADEMY

198 West Alma Avenue San José, CA 95110 Phone: 408-931-6838 Carly Reiss, Principal www.rsed.org/alma

ROCKETSHIP ACADEMY FOR BRILLIANT MINDS

2962 Story Road San José, CA 95127 Phone: 408-708-5650 Lisa Greene, Principal www.rsed.org/brilliantminds

ROCKETSHIP DISCOVERY PREP

370 Wooster Avenue San José, CA 95116 Phone: 408-217-8951 Jasmin Quiroz, Principal www.rsed.org/discoveryprep

ROCKETSHIP FUERZA COMMUNITY PREP

70 South Jackson Avenue San José, CA 95116 Phone: 408-708-5744 Briana Neveras, Principal www.rsed.org/fuerza

ROCKETSHIP LOS SUEÑOS ACADEMY

331 South 34th Street San José, CA 95116 Phone: 408-684-4028 Gabriela Gordon, Principal www.rsed.org/lossuenos

ROCKETSHIP MATEO SHEEDY

788 Locust Street San José, CA 95110 Phone: 408-286-3330 Courtney English, Principal www.rsed.org/mateosheedy

ROCKETSHIP RISING STARS ACADEMY

3172 Senter Road San José, CA 95111 Eric Neumann, Principal www.rsed.org/risingstars

ROCKETSHIP SÍ SE PUEDE ACADEMY

2249 Dobern Avenue San José, CA 95116 Phone: 408-824-5180 Jason Colón, Principal www.rsed.org/sisepuede

SUMMIT PUBLIC SCHOOLS: DENALI

6-8 Building: 539 E Weddell Drive Sunnyvale, CA 94085 Phone: 669-721-2646 William Kim, Executive Director

9-12 Building: 195 Leota Ave. Kevin Bock, Executive Director http://denali.summitps.org/

SUMMIT PUBLIC SCHOOLS: TAHOMA

14271 Story Road San José, CA 95127 Phone: 408-729-1981

Jonathan Stewart, Executive Director http://tahoma.summitps.org

SUNRISE MIDDLE SCHOOL

1149 East Julian Street, Building G San José, CA 95116 Phone: 408-659-4785 Teresa Robinson, Director www.sunrisemiddle.org

UNIVERSITY PREPARATORY ACADEMY

2315 Canoas Garden Avenue San José, CA 95125 Phone: 408-723-1839 David Porter, Executive Director www.upasv.org

VOICES COLLEGE-BOUND LANGUAGE ACADEMY AT MORGAN HILL

610 Jarvis Drive Morgan Hill, CA 95037 Phone: 408-791-1700 Llesenia Villalobos, Principal http://voicesacademies.org

VOICES COLLEGE-BOUND LANGUAGE ACADEMY AT MT. PLEASANT

14271 Story Road San José, CA 95127 Phone: 408-571-6404 Christina Deberry, Principal http://voicesacademies.org

Charter Schools Department

Mefula Fairley
Director

Michelle Johnson, Ed.D. Associate Director

Julie Aguirre, Ed.D. *Administrator*

Shallu Sharma Financial Administrator

Cynthia Tapia Financial Administrator

Justin Fallon Administrative Assistant IV