Santa Clara County Office of Education

2019-2020 ANNUAL CHARTER SCHOOLS DATA BOOK

CHARTER SCHOOLS DEPARTMENT OFFICE OF THE SUPERINTENDENT



2019-2020 ANNUAL CHARTER SCHOOLS DATA BOOK

Santa Clara County Board of Education



Joseph Di Salvo Board Member Area 4: Majority portion of San José Unified, a portion of Oak Grove and corresponding portion of East Side Union High school districts



Rosemary Kamei Board Member Area 3: Campbell Union, Luther Burbank, Moreland Union and Campbell Union High school districts and a small portion of San José Unified and Santa Clara Unified



Kathleen M. King Board Vice President

Area 2: Cupertino Union, Lakeside Joint, Loma Prieta Joint Union, Los Gatos Union, Saratoga Union, and Los Gatos-Saratoga Joint High school district and small portions of Santa Clara Unified and Sunnyvale and the corresponding portion of Fremont Union High



Grace H. Mah Board Member Area 1: Palo Alto Unified, Los Altos, Mountain View Whisman, Mountain View-Los Altos Union High school districts and a majority portion of Sunnyvale school district and the corresponding portions of Fremont Union High school district



Peter Ortiz Board Member Area 6: Alum Rock, Mt. Pleasant, and Franklin-McKinley and corresponding portion of East Side Union High school districts and a small portion of San José Unified



Claudia Rossi Board President Area 7: Morgan Hill Unified, Gilroy Unified, Evergreen, and a portion of Oak Grove and corresponding portion of East Side Union High school districts



Anna Song Board Member Area 5: Majority portion of Santa Clara Unified, Milpitas Unified, Orchard, Beryessa Union, and corresponding portion of East Side Union High school districts



A Message from the Santa Clara County Board of Education and the Superintendent

In 1992, the California lawmakers passed a law allowing charter schools to operate. California was the second state to pass legislation allowing charters (Minnesota was the first). Charter schools are public schools that get funding from the state and have flexibility in hiring, curriculum, management and other aspects of their operations.

The Santa Clara Board of Education (County Board) is granted the authority in California Education Code to approve or deny charter school petitions on appeal from a school district and to authorize countywide charter schools. This past year, the County Board authorized charter schools provided instructional services to over 10,330 students. The Santa Clara County Office of Education (SCCOE) remains committed to serving, inspiring and promoting student and public school success. One of our primary goals is to "improve student equity and access to high-quality education." In support of this effort, the County Office of Education has invested resources to establish a team of experienced educators to assist with oversight and monitoring.

This seventh edition of our Annual Charter School Data Book (2019- 2020) provides a measure of accountability and oversight of charter schools. This publication highlights information of vital interest to the performance and progress of the SCCOE Board authorized charter schools. The information and data provided has been obtained from the California Department of Education and the respective charter schools. Where appropriate, (2019-2020) demographic and student performance data from the California Department of Education (Dataquest) was utilized. Individual charter schools were also able to present updated data as of February 1, 2020.

In light of the COVID-19 global pandemic, all public schools have faced unprecedented challenges. Charter schools have transitioned to distance learning. Recent legislation changes require California charter schools to abide under the same transparency laws as public school districts, however, in Santa Clara County, we have always included this requirement in our memorandums of understanding with our charter schools.

Additional changes to the charter schools act have new charter review and renewal requirements which take effect July 1, 2020.

Mary ann Dewan

Dr. Mary Ann Dewan County Superintendent of Schools

Claudia Russi

Claudia Rossi, President County Board of Education

Contents

SCCOE Charter Schools Snapshot
Charter Schools Enrollment (Ethnicity and Special Populations)
Charter School Demographics
Santa Clara County District Demographics
Student Performance
Charter School Dashboard Information
District Dashboard Information
Special Education: Students With IEPs Enrolled in SCCOE Charter Schools 2018-20
Charter School Suspension & Expulsion Report
Charter School Financial Status 2018-19
ACE Empower Academy
Alpha Public Schools: José Hernández Middle School
Bullis Charter School
Discovery Charter School I
Discovery Charter School II
Downtown College Prep (DCP): Alum Rock
Opportunity Youth Academy (OYA)
Rocketship Alma Academy
Rocketship Brilliant Minds
Rocketship Discovery Prep
Rocketship Fuerza Community Prep
Rocketship Los Sueños Academy
Rocketship Mateo Sheedy Elementary
Rocketship Rising Stars Academy
Rocketship Sí Se Puede Academy
Summit Public Schools: Denali
Summit Public Schools: Tahoma
Sunrise Middle School
University Prep Academy
Voices College-Bound Language Academy at Morgan Hill
Voices College-Bound Language Academy at Mt. Pleasant
Santa Clara County Enrollment
SCCBOE Authorizer Petition History
Education Code Selections Regarding Charter Schools
Acronyms
Informational Sources
Acknowledgements
2019-20 SCCOE Charter Schools Directory

SCCOE Charter Schools Snapshot



For the current school year (2019-2020) the SCCBOE received 1 new petition that was conditionally approved and closed for failure to meet conditions. SCCBOE reviewed 4 renewal petitions and approved all 4 renewals for terms of 5 years each. SCCBOE also reviewed and approved a renewal on appeal originally denied by a local district.

21 Charter Schools

Authorized Grade Level

7	TK-5
2	TK-8
3	K-5
2	K-8
2	5-8
2	6-12
1	7-12
2	9-12

10,333 Students Enrolled

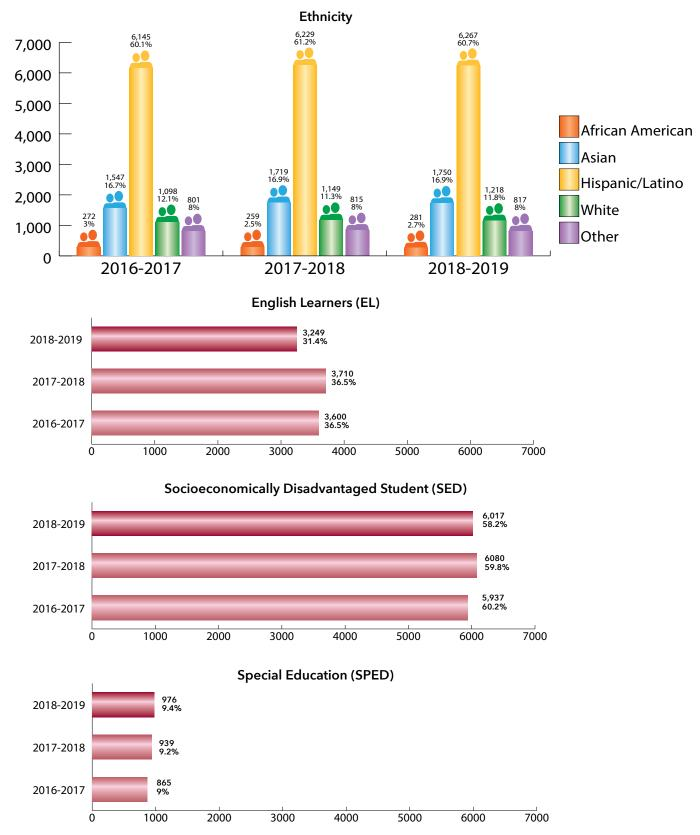
- 2.7% African American
- 16.9% Asian
- 60.7% Hispanic/Latino
- 11.8% White
- 31.4% English Learners
- 58.2% Socioeconomically Disadvantaged

Total Charter School Revenues	\$131,952,755**
Total Charter School Expenditures	\$127,049,186**

Source: California Department of Education, available at http://dq.cde.ca.gov/dataquest ** Refer to chart on page 14 "2018-2019 School Financial Status"

Charter Schools Enrollment

SCCBOE approved charter school enrollment continues to reflect a significantly higher percentage of Hispanic students, English Learners, and students who are socioeconomically disadvantaged as compared to other Santa Clara County districts.



Source: California Department of Education, available at http://dq.cde.ca.gov/dataquest

Charter School Demographics

		EI	nrollme	nt	Africa	an Ame	rican	Asian		Hispanic/Latino		White		SES		EL						
School	Grades Served	16-17	17-18	18-19	16-17	17-18 %	18-19	16-17	17-18 %	18-19	16-17	17-18 %	18-19	16-17	17-18 %	18-19	16-17	17-18 %	18-19	16-17	17-18 %	18-19
ACE Empower Academy	5 to 8	359	337	301	0.0	0.3	0.3	0.6	0.9	0.7	97.5	98.2	98.3	0.8	0.0	0.0	94.2	96.1	93.7	55.4	61.4	63.1
Alpha: José Hernández	TK-K, 5 to 8	447	346	277	0.4	0.9	0.0	5.1	4.9	4.0	91.1	90.5	70.8	0.2	0.9	22.4	95.5	92.8	93.5	59.3	61.8	63.9
Bullis Charter	TK to 8	825	879	915	1.2	1.1	1.0	45.9	47.3	50.3	4.4	4.2	3.8	27.6	25.8	25.5	0.8	1.6	1.2	10.9	10.1	4.5
Discovery I	K to 8	552	567	566	5.8	4.9	4.8	37.3	36.9	33.2	11.1	13.8	15.2	38.4	36.0	35.2	6.0	7.9	7.8	9.6	6.7	11.1
Discovery II	TK to 8	540	550	584	3.7	4.0	3.4	18.0	16.7	18.2	20.6	19.6	20.5	42.8	43.6	41.4	4.8	9.6	8.2	7.0	6.7	6.3
DCP-Alum Rock	6 to 12	642	677	668	1.4	2.2	1.9	3.7	3.1	3.0	89.1	88.9	89.4	2.5	1.9	1.6	91.6	79.5	79.5	29.0	22.9	27.4
Legacy Academy	6 to 8	NA	NA	13	NA	NA	0.0	NA	NA	7.7	NA	NA	84.6	NA	NA	0.0	NA	NA	*	NA	NA	*
Opportunity Youth Academy	9 to 12	192	222	291	3.6	2.3	5.2	0.0	1.4	1.4	83.0	89.6	86.6	7.3	5.0	4.5	50.5	88.3	85.9	32.3	28.4	28.9
Rocketship Alma Academy	TK to 5	537	513	522	4.1	4.7	6.5	7.3	5.8	5.4	83.2	86.4	83.7	1.1	1.2	2.9	85.5	88.7	85.1	47.7	48.1	39.8
Rockesthip Brilliant Minds	TK to 5	607	569	586	2.0	0.9	0.9	12.0	11.8	14.0	76.8	82.1	78.7	1.0	0.2	0.9	84.2	78.9	76.8	56.0	58.2	42.0
Rocketship Discovery Prep	TK to 5	482	505	524	2.5	1.0	1.3	10.0	11.9	12.4	78.0	81.0	79.6	2.1	1.4	1.5	84.9	85.5	81.9	57.5	61.0	51.9
Rocketship Fuerza	TK to 5	622	614	628	1.1	0.8	0.5	11.3	12.7	13.2	81.2	81.1	79.0	0.8	0.7	1.8	77.2	82.4	80.1	52.3	57.0	47.8
Rocketship Los Sueños	TK to 5	498	483	454	1.8	1.4	0.9	6.6	8.7	7.5	88.0	85.3	86.6	0.2	0.8	1.5	88.6	89.2	91.4	51.4	59.2	44.9
Rocketship Mateo Sheedy	TK to 5	591	569	554	6.6	5.6	6.7	2.7	3.5	3.6	86.3	87.0	84.5	0.7	0.4	1.1	89.8	89.5	85.7	50.3	40.8	42.2
Rocketship Rising Stars	TK to 4	465	561	631	3.9	2.5	2.4	17.4	21.0	27.7	68.4	66.1	64.5	1.3	0.7	2.1	78.3	82.2	74.3	57.8	62.9	42.0
Rocketship Sí Se Puede	TK to 5	508	439	430	0.4	0.5	1.2	9.4	9.3	8.8	86.8	87.2	84.0	0.4	0.5	2.3	89.8	87.9	87.4	55.1	65.8	48.6
Summit: Denali	6 to 12	411	482	575	1.0	1.2	0.9	19.5	17.6	17.4	33.6	30.7	30.3	30.4	32.8	33.6	27.7	27.0	22.6	9.2	9.5	8.7
Summit: Tahoma	9 to 12	301	342	379	2.7	2.6	3.2	13.3	12.9	12.4	44.2	42.1	44.3	18.9	22.8	21.6	42.9	33.0	35.6	8.0	9.1	8.7
Sunrise Middle School	5 to 8	188	210	243	0.0	0.0	0.4	4.3	2.9	1.2	91.5	90.0	89.7	1.1	1.0	0.8	93.1	88.6	92.2	39.9	45.2	46.9
University Prep Academy	7 to 12	616	656	684	8.9	8.8	9.5	36.4	40.1	41.2	28.9	28.8	27.3	18.3	15.2	13.7	20.9	27.3	19.7	4.1	5.5	3.8
Voices: Morgan Hill	TK to 5	138	186	247	0.0	0.0	0.0	0.7	0.0	0.0	94.2	97.3	97.2	4.3	2.2	2.4	70.3	84.4	78.5	71.7	74.7	70.0
Voices: Mount Pleasant	TK to 5	162	217	261	2.5	1.4	1.1	0.0	0.0	0.4	93.8	95.4	94.6	1.2	1.4	2.3	67.3	79.7	77.0	64.2	55.3	51.0
		9,863	10,171	10,333	3.0	2.2	2.5	16.7	14.1	13.1	12.1	10.3	67.1	60.1	66.1	10.4	60.2	64.0	64.7	36.5	39.1	35.9

Source: California Department of Education, available at http://dq.cde.ca.gov/dataquest

* Report size too small **Total for 16-17 and 17-18 includes enrollment from Spark Charter which closed in 2018

Santa Clara County District Demographics

		Enrollmen	t	Afric	an Amer	ican	Asian			Hispanic/Latino				White		SES			EL		
				16-17	17-18	18-19	16-17	17-18	18-19	16-17	17-18	18-19	16-17	17-18	18-19	16-17	17-18	18-19	16-17	17-18	18-19
District	16-17	17-18	18-19		%			%			%			%			%			%	L
Alum Rock Union Elementary	11,624	11,270	10,744	1.3	1.2	1.2	11.5	11.7	30.0	78.8	78.9	78.4	1.7	1.7	2.1	86.7	83.6	83.8	43.9	41.0	39.4
Berryessa Union Elementary	7,296	7,102	6,988	1.8	1.7	1.6	49.7	50.4	51.9	23.6	23.4	23.1	5.2	5.3	4.9	33.8	35.7	32.2	33.7	37.4	33.5
Cambrian	3,514	3,591	3,471	2.6	2.4	2.6	17.2	18.2	19.7	23.1	22.3	22.3	44.1	42.9	41.8	17.1	18.0	17.2	13.1	14.0	13.1
Campbell Union	7,465	7,298	7,273	3.5	3.4	3.3	13.2	14.1	14.9	47.1	47.1	46.7	24.2	23.2	22.8	42.8	45.0	44.5	31.5	29.9	28.0
Campbell Union High	7,810	8,043	8,271	2.6	2.5	2.5	14.4	16.3	16.9	34.4	34.8	33.8	40.3	38.3	38.1	25.3	28.9	29.2	8.4	8.4	6.7
Cupertino Union	18,598	18,017	17,363	0.6	0.6	0.6	73.8	73.6	73.1	5.0	5.0	5.1	15.3	15.0	14.5	4.5	6.7	6.0	12.1	15.8	11.2
East Side Union High	27,049	27,263	26,568	2.4	2.3	2.1	31.2	32.4	32.7	51.6	50.8	50.5	5.3	4.9	4.9	57.4	59.2	56.3	19.9	20.8	19.9
Evergreen Elementary	11,794	11,385	10,839	1.4	1.3	1.2	54.0	55.2	55.8	25.3	24.4	24.9	6.4	5.8	5.6	30.9	32.3	31.3	22.7	25.7	24.3
Franklin-McKinley Elementary	10,735	10,596	10,275	1.5	1.5	1.7	31.0	31.1	30.9	60.2	60.2	59.5	1.7	1.6	1.9	78.0	76.2	76.5	46.6	45.0	43.7
Fremont Union High	10,869	11,140	11,022	0.9	0.8	0.8	57.7	59.1	59.6	15.0	14.6	14.2	18.0	17.4	16.6	13.5	16.6	14.8	7.8	7.7	7.3
Gilroy Unified	11,959	11,834	11,652	1.3	1.2	1.2	3.9	3.9	4.0	70.1	69.9	70.5	17.7	16.7	16.0	57.9	57.9	57.2	23.0	22.7	22.8
Lakeside Joint	86	74	71	0.0	0.0	0.0	5.8	5.4	4.2	15.1	12.2	15.5	55.8	64.9	60.6	7.0	9.5	5.6	8.1	4.1	7.0
Loma Prieta Elementary	507	505	497	0.4	0.4	0.4	4.3	3.8	3.8	8.5	9.1	9.5	74.0	72.9	72.8	4.7	5.5	5.6	1.2	3.0	3.4
Los Altos Elementary	4,527	4,403	4,246	0.5	0.5	0.5	31.9	33.6	34.2	8.0	7.6	7.9	47.3	45.4	44.0	5.5	6.2	6.1	12.7	13.1	12.9
Los Gatos Union Elementary	3,263	3,163	3,024	0.6	0.4	0.5	17.4	18.0	18.8	7.6	7.9	8.7	67.4	65.4	64.0	2.3	4.9	4.2	3.5	3.7	4.1
Los Gatos-Saratoga Joint Union High	3,368	3,425	3,520	0.4	0.4	0.3	30.6	30.2	31.6	7.2	7.5	7.9	50.9	50.5	48.4	2.3	4.2	4.0	1.4	1.3	1.4
Luther Burbank	520	517	516	2.1	1.9	2.3	0.4	0.6	1.0	92.5	91.9	90.7	2.1	2.3	2.7	91.0	67.5	88.2	74.8	72.3	62.8
Milpitas Unified	10,260	10,318	10,172	2.1	2.1	2.0	47.9	48.9	50.2	20.4	20.4	20.1	6.1	5.4	4.9	33.7	34.9	32.6	24.7	24.3	27.7
Moreland	4,780	4,805	4,703	2.4	2.6	3.1	28.9	30.7	31.7	31.4	31.2	30.6	26.8	25.0	23.8	29.7	31.8	29.5	28.2	28.0	28.9
Morgan Hill Unified	9,137	9,133	8,945	1.8	1.7	1.4	8.4	8.5	8.6	50.0	50.0	49.6	32.5	31.3	31.2	37.8	39.7	37.0	15.5	14.6	15.2
Mountain View Whisman	5,125	5,132	5,110	1.5	1.5	1.4	14.5	15.5	16.7	39.8	37.7	36.7	30.2	30.8	30.4	34.9	34.5	32.4	25.6	24.4	21.7
Mountain View- Los Altos Union High	4,101	4,304	4,394	1.6	1.2	1.3	22.0	23.0	23.2	26.1	25.8	25.8	41.8	40.1	38.7	18.2	21.3	19.4	7.8	6.6	6.1
Mt. Pleasant Elementary	2,371	2,333	2,229	2.0	1.9	1.8	14.2	14.2	13.7	73.8	74.2	75.2	3.3	3.2	3.0	78.0	77.5	75.0	47.4	47.1	46.3
Oak Grove Elementary	10,362	10,305	9,877	3.6	3.4	3.4	19.9	20.1	20.1	48.1	47.9	48.4	17.9	17.6	16.8	42.5	43.9	41.8	29.2	29.5	25.2
Orchard Elementary	894	875	843	3.4	4.8	4.3	34.8	35.2	37.1	37.9	36.0	35.9	6.3	6.9	7.1	51.2	52.6	51.0	44.3	48.0	43.9
Palo Alto Unified	12,287	12,249	11,992	1.8	1.7	1.7	34.8	35.4	36.2	12.3	12.9	13.3	40.2	38.6	36.8	10.0	11.4	10.4	11.6	10.5	10.2
Santa Clara COE	11,357	11,655	11,819	3.0	2.8	3.0	16.7	17.9	18.0	60.1	59.4	59.0	12.1	12.0	12.3	57.5	57.8	57.4	36.5	36.5	32.0
Santa Clara Unified	15,409	15,509	15,387	2.9	2.7	2.6	27.6	29.0	29.6	35.1	34.5	34.5	20.9	20.4	19.8	37.8	42.4	38.3	25.0	25.5	26.8
San José Unified	32,004	31,713	31,114	2.5	2.5	2.5	13.1	13.3	13.5	53.3	52.8	52.7	24.1	24.0	23.4	47.2	47.9	45.6	21.8	22.1	22.9
Saratoga Union Elementary	1,906	1,817	1,765	0.2	0.1	0.1	55.7	57.5	57.0	3.7	4.2	6.1	29.6	26.9	25.7	1.3	2.4	2.4	6.1	7.0	7.3
Sunnyvale	6,536	6,575	6,664	1.3	1.3	1.3	26.9	29.2	29.8	30.1	28.3	28.3	22.3	23.0	23.2	33.1	36.2	34.6	31.9	31.3	30.0
Union Elementary	5,751	5,793	5,883	1.2	1.1	1.2	23.6	25.9	29.2	16.1	16.3	15.9	47.8	44.9	42.4	10.9	11.6	10.9	12.4	11.9	11.9
Santa Clara County	273,264	272,142	267,237	1.7	1.7	1.7	26.2	26.9	28.1	34.7	34.3	34.4	26.2	25.8	25.0	33.9	34.5	33.8	22.9	22.9	21.8

Student Performance

Based on the Local Control Funding Formula (LCFF), which was passed in 2013, California has an accountability system that is based on multiple measures. These measures are used to determine Local Educational Agency (LEA) and school progress towards meeting the needs of its students. The measures are based on factors that contribute to a quality education, including high school graduation rates, college/career readiness, student test scores, English Learner (EL) progress, suspension rates, and parent engagement. Performance on these multiple measures will be reported through the California School Dashboard (see pages 10-11). The table below reflects the year-to-year student performance in the English Language Arts (ELA) on the Smarter Balanced Summative Assessments (SBAC) for the past three years. The district information is also added for comparison of where the charter school is located.

	ENGLISH LANGUAGE ARTS (ELA)											
		ALL			SED			EL		His	panic/Lat	ino
	16-17	17-18	18-19	16-17	17-18	18-19	16-17	17-18	18-19	16-17	17-18	18-19
School	% met/e	exceed stan	dards	% met/	exceed sta	ndards	% met	/exceed sta	ndards	% met	exceed sta	ndards
ACE Empower Academy	21	17	19	20	16	19	10	6	6	21	16	18
Alpha: José Hernández Middle	34	31	32	33	29	31	18	14	14	32	29	31
Bullis Charter	94	93	90	*	*	*	70	73	31	81	79	90
Discovery Charter I	69	73	72	32	50	42	14	*	53	43	45	60
Discovery Charter II	57	65	61	29	*	24	*	25	31	46	44	40
Downtown College Prep - Alum Rock	35	35	36	36	32	31	12	6	3	33	33	34
Legacy Academy	NA	NA	**	NA	NA	**	NA	NA	**	NA	NA	**
Opportunity Youth Academy	19	10.5	13	22	12.5	16	*	*	0	11	10	13
Rocketship Academy Brilliant Minds	37	41	41	35	41	36	16	25	11	32	35	34
Rocketship Alma Academy	41	47	63	38	46	61	14	24	42	36	43	61
Rocketship Discovery Prep	46	45	38	46	53	37	27	28	30	42	38	31
Rocketship Fuerza Community Prep	39	56	54	38	52	51	22	44	32	35	51	50
Rocketship Los Sueños Academy	37	41	39	35	39	37	15	23	9	33	39	35
Rocketship Mateo Sheedy Elementary	47	49	58	45	48	56	22	25	36	43	46	56
Rocketship Rising Stars	39	46	61	39	42	56	28	37	44	30	38	52
Rocketship Sí Se Puede Academy	37	37	38	33	34	33	16	25	22	31	31	35
Summit Public School: Denali	72	73	80	39	37	52	11	13	28	49	43	59
Summit Public School: Tahoma	83	76	63	69	64	43	*	*	*	74	67	49
Sunrise Middle	41	46	48	42	46	47	15	18	23	41	46	49
University Preparatory Academy Charter	79	79	74	60	60	57	12	35	7	62	58	43
Voices College-Bound Language Academy at Morgan Hill	*	39	42	*	36	35	*	30	24	*	36	39
Voices College-Bound Language Academy at Mt.Pleasant	*	43	43	*	38	41	*	27	25	*	44	42
Alum Rock School District	38	39	38	34	35	34	10	7	5	32	34	32
Franklin-McKinley School District	45	45	45	40	38	39	8	8	12	30	30	31
San José Unified School District	54	56	55	33	34	33	9	11	14	35	37	36
East Side Union High School District	66	61	62	56	48	50	12	9	8	48	44	43
Morgan Hill Unified School District	50	49	49	39	29	29	3	6	9	34	34	34
COUNTY	62	63	63	38	39	39	18	18	17	37	38	38
STATE	48	50	51	36	38	39	12	13	13	37	39	41

*Amount not available or subgroup not numerically significant **No data provided as Legacy Academy closed in 2019 Source: 2018-2019 https://caaspp.cde.ca.gov/sb2019/default

Student Performance

Based on the Local Control Funding Formula (LCFF), which was passed in 2013, California has an accountability system that is based on multiple measures. These measures are used to determine Local Educational Agency (LEA) and school progress towards meeting the needs of its students. The measures are based on factors that contribute to a quality education, including high school graduation rates, college/career readiness, student test scores, English Learner (EL) progress, suspension rates, and parent engagement. Performance on these multiple measures will be reported through the California School Dashboard (see pages 10-11). The table below reflects the year-to-year student performance in Math on the Smarter Balanced Summative Assessments (SBAC) for the past three years. The district information is also added for comparison of where the charter school is located.

	MATHEMATICS											
		ALL			SED			EL		His	panic/Lat	ino
	16-17	17-18	18-19	16-17	17-18	18-19	16-17	17-18	18-19	16-17	17-18	18-19
School	% met/	exceed star	ndards	% met/	exceed sta	ndards	% met	/exceed sta	ndards	% met/	exceed sta	ndards
ACE Empower Academy	20	23	18	20	22	17	8	11	7	20	22	17
Alpha: José Hernández Middle	26	20	23	26	18	18	13	8	13	23	16	22
Bullis Charter	94	93	91	*	*	*	85	73	39	73	79	72
Discovery Charter I	72	73	68	32	63	56	38	*	40	49	43	53
Discovery Charter II	49	60	51	29	*	22	*	25	23	30	48	32
Downtown College Prep - Alum Rock	20	16	22	20	13	20	5	1	3	17	14	20
Legacy Academy	NA	NA	**	NA	NA	**	NA	NA	**	NA	NA	**
Opportunity Youth Academy	0	0	0	0	0	0	*	*	0	0	0	0
Rocketship Academy Brilliant Minds	43	46	45	41	44	40	29	32	23	37	40	37
Rocketship Alma Academy	52	44	66	49	43	63	24	28	44	47	39	64
Rocketship Discovery Prep	49	57	52	49	54	49	27	39	45	44	50	46
Rocketship Fuerza Community Prep	47	57	60	45	54	56	24	46	50	41	52	57
Rocketship Los Sueños Academy	51	46	55	50	43	53	31	30	32	49	43	52
Rocketship Mateo Sheedy Elementary	60	62	64	48	63	65	38	43	47	58	60	63
Rocketship Rising Stars	44	69	74	42	70	69	35	60	61	36	63	66
Rocketship Sí Se Puede Academy	52	56	57	48	53	53	35	46	46	46	51	51
Summit Public School: Denali	65	68	68	25	30	36	15	16	22	30	30	37
Summit Public School: Tahoma	46	40	38	17	28	17	*	*	*	22	17	19
Sunrise Middle	25	26	19	26	26	19	9	12	6	24	25	19
University Preparatory Academy Charter	68	69	65	41	45	48	0	21	14	29	37	30
Voices College-Bound Language Academy at Morgan Hill	*	58	55	*	56	56	*	52	42	*	56	54
Voices College-Bound Language Academy at Mt.Pleasant	*	59	53	*	57	51	*	38	43	*	61	54
Alum Rock School District	31	30	29	27	27	26	13	8	7	24	24	23
Franklin-McKinley School District	40	38	36	35	32	31	13	12	12	23	21	20
San José Unified School District	44	44	44	20	21	21	7	9	10	22	22	22
East Side Union High School District	41	40	42	31	27	28	11	12	10	16	15	17
Morgan Hill Unified School District	40	40	39	21	20	20	4	7	7	23	24	24
COUNTY	55	56	57	29	31	30	21	21	20	26	27	28
STATE	38	39	40	25	26	28	12	13	13	25	27	28

*Amount not available or subgroup not numerically significant **No data provided as Legacy Academy closed in 2019 Source: 2018-2019 https://caaspp.cde.ca.gov/sb2019/default

2018-19 California Dashboard Charter Information

This information reflects the performance on the multiple measures through the California School Dashboard for SCCBOE authorized charter schools.*** The new accountability system reflects a clear expectation that all LEAs and schools can, and should, improve and emphasizes equity by focusing on student group performance. This multiple measures system replaces the former Academic Performance Index (API), which was based solely on testing results, and the federal requirement to calculate Adequate Yearly Progress (AYP). While performance level (color) is not available, the percentage of EL students making progress towards English language proficiency is provided. The cut scores for each of the English Language Proficiency Status levels are: Very Low (less than 35%), Low (35% to <45%), Medium (45% to <55%), High (55% to <65%), and Very High (65% or more).

	Priority 1 Basics	Priority 2 State Standards	Priority 3 Parent Engagement		Priority 4 nieveme			ority 5 1gagement	Priori School C		Priority 7 Access	Priority 8 Outcomes
School District Name	LOCAL	LOCAL	LOCAL	ELA	Math	EL	*Grad Rate	**Chronic Absence	Suspension Rate	LOCAL	College Career	*College Career
ACE Empower Academy	MET	MET	MET	Ļ	Ļ	49	N/A	16.6%	10%	MET	MET	N/A
Alpha Public Schools: José Hernández Middle School	MET	MET	MET	↔	t	49	N/A	15.1%	12.9%	MET	MET	N/A
Bullis Charter School	MET	MET	MET	Ļ	Ļ	45	N/A	1.3%	.7%	MET	MET	N/A
Discovery Charter School I	MET	MET	MET	Ļ	Ļ	53.1	N/A	5.8%	.9%	MET	MET	N/A
Discovery Charter School II	MET	MET	MET	↔	Ļ	64.3	N/A	10%	1%	MET	MET	N/A
Downtown College Prep - Alum Rock	MET	MET	MET	↔	Ļ	46.2	85.3%	13.3%	5.5%	MET	MET	N/A
Opportunity Youth Academy (OYA)	MET	MET	MET	N/A	N/A	47.7	33.8%	N/A	.3%	MET	MET	.5%
Rocketship Alma Academy	MET	MET	MET	Ť	1	54.1	N/A	12.1%	0%	MET	MET	N/A
Rocketship Brilliant Minds	MET	MET	MET	Ļ	↔	36.4	N/A	14.9%	.5%	MET	MET	N/A
Rocketship Discovery Prep	MET	MET	MET	↔	Ļ	49.1	N/A	14.7%	2%	MET	MET	N/A
Rocketship Fuerza	MET	MET	MET	Ť	1	43.8	N/A	8.8%	0%	MET	MET	N/A
Rocketship Los Sueños	MET	MET	MET	Ļ	1	22.3	N/A	10.3%	.6%	MET	MET	N/A
Rocketship Mateo Sheedy	MET	MET	MET	Ť	↔	39.4	N/A	8.7%	1%	MET	MET	N/A
Rocketship Rising Stars	MET	MET	MET	Ť	t	42	N/A	11.4%	.6%	MET	MET	N/A
Rocketship Sí Se Puede	MET	MET	MET	t	1	44	N/A	13.2%	2.2%	MET	MET	N/A
Summit Public Schools: Denali	MET	MET	MET	t	t	50	N/A	10.9%	1.8%	MET	MET	N/A
Summit Public Schools: Tahoma	MET	MET	MET	Ļ	Ļ	64.5	83.6%	N/A	3.2%	MET	MET	61.6%
Sunrise Middle School	MET	MET	MET	↔	Ļ	64.2	N/A	11.5%	7.5%	MET	MET	N/A
University Prep Academy	MET	MET	MET	Ļ	Ļ	55	100%	0%	.1%	MET	MET	91.8%
Voices College-Bound Language Academy at Morgan Hill	MET	MET	MET	t	÷	38.4	N/A	9.6%	0%	MET	MET	N/A
Voices College-Bound Language Academy at Mt. Pleasant	MET	MET	MET	t	↔	36	N/A	13.3%	.4%	MET	MET	N/A

* High School Only ** Elementary Only

Source: https://www.caschooldashboard.org/#/Home

Student Group Report shows the performance of all students and each student group on the state indicators. Arrows represent if performance levels for ALL students (indicated by colors) increased, decreased or maintained from 2017-2018 to 2018-2019.

Blue/Green (i.e., meeting and exceeding standards) ↔ Maintained

Yellow (near) Red/Orange (below)

Increased Decreased T

11

Increased significantly

***No data provided for Legacy Academy as it closed in 2019

2018-19 California Dashboard District Information

This information reflects the performance on the multiple measures through the California School Dashboard for the local school districts. The new accountability system reflects a clear expectation that all LEAs and schools can, and should, improve and emphasizes equity by focusing on student group performance. This multiple measures system replaces the former Academic Performance Index (API), which was based solely on testing results, and the federal requirement to calculate Adequate Yearly Progress (AYP). California has transitioned to a new English Learner proficiency assessment. While performance level (color) is not available, the percentage of EL students making progress towards English language proficiency is provided.

	Priority 1 Basics	Priority 2 State Standards	Priority 3 Parent Engagement		Priority 4 hieveme			riority 5 Priority 6 Prio Engagement School Climate Ac		,		Priority 8 Outcomes
School District/High School District	Local	Local	Local	ELA	Math	EL	*Grad Rate	**Chronic Absence	Suspension Rate	Local	College Career	*College Career
Alum Rock Union Elementary SD	MET	MET	MET	↔	↔	41.2	N/A	14%	1.4%	MET	MET	N/A
Berryessa Union Elementary SD	MET	MET	MET	↑	↑	54.3	N/A	5.8%	1.9%	MET	MET	N/A
Cambrian Elementary SD	MET	MET	MET	↑	Ŷ	61.4	N/A	2.3%	0.6%	MET	MET	N/A
Campbell Union Elementary SD	MET	MET	MET	Ļ	↑	37.9	N/A	8.2%	3%	MET	MET	N/A
Campbell Union High SD	MET	MET	MET	↔	↑	52.4	91.6%	N/A	3.1%	MET	MET	58.5%
Cupertino Union Elementary SD	MET	MET	MET	↔	↔	71.8	N/A	2.4%	0.6%	MET	MET	N/A
East Side Union HS District	MET	MET	MET	1	↑	45.7	87.8%	N/A	3.4%	MET	MET	47.9%
Evergreen Elementary SD	MET	MET	MET	1	↔	53.8	N/A	6.5%	1.8%	MET	MET	N/A
Franklin-McKinley Elementary SD	MET	MET	MET	↔	Ļ	52.7	N/A	8.7%	1.6%	MET	MET	N/A
Fremont Union HS District	MET	MET	MET	↑	Ŷ	58.1	95.6%	N/A	2.1%	MET	MET	77.9%
Gilroy Unified SD	MET	MET	MET	↔	↔	43.6	92.1%	11.7%	5.%	MET	MET	52.6%
Lakeside Joint Elementary SD	MET	MET	MET	Ļ	Ļ	*	N/A	4%	2.6%	MET	MET	N/A
Loma Prieta Joint Union Elementary SD	MET	MET	MET	↑	↔	61.5	N/A	8.3%	2.4%	MET	MET	N/A
Los Altos Elementary SD	MET	MET	MET	1	↔	69.3	N/A	3.7%	0.6%	MET	MET	N/A
Los Gatos Union Elementary SD	MET	MET	MET	↔	↔	85.2	N/A	.9%	0.9%	MET	MET	N/A
Los Gatos-Saratoga Joint Union HS District	MET	MET	MET	ſ	Ŷ	64.3	97.7%	N/A	2%	MET	MET	77.7%
Luther Burbank Elementary SD	MET	MET	MET	Ļ	Ļ	51.5	N/A	7%	0.5%	MET	MET	N/A
Milpitas Unified SD	MET	MET	MET	↔	↔	63	94%	5.3%	1.9%	MET	MET	63.5%
Moreland SD	MET	MET	MET	↔	↑	51	N/A	5.9%	1.7%	MET	MET	N/A
Morgan Hill Unified SD	MET	MET	MET	↔	↔	45.6	84.7%	12.1%	4.8%	MET	MET	54.7%
Mount Pleasant Elementary SD	MET	MET	MET	↑	Ŷ	48	N/A	0%	5.7%	MET	MET	N/A
Mountain View Whisman Elementary SD	MET	MET	MET	Ŷ	↔	56.6	N/A	5.6%	1%	MET	MET	N/A
Mountain View-Los Altos Union HS District	MET	MET	MET	↑	ſ	52.2	92.4%	N/A	2.4%	MET	MET	70.1%
Orchard Elementary SD	MET	MET	MET	1	↔	51.3	N/A	9.7%	2.3%	MET	MET	N/A
Palo Alto Unified SD	MET	MET	MET	↔	↔	63.7	95.4%	5.9%	0.9%	MET	MET	74.2%
San José Unified SD	MET	MET	MET	↔	↔	50.9	90.7%	9.8%	2.9%	MET	MET	38.6%
Santa Clara Unified SD	MET	MET	MET	↑	↑	54.1	88.6%	8.3%	3.3%	MET	MET	46%
Saratoga Union Elementary SD	MET	MET	MET	Ļ	Ļ	67.8	N/A	4.1%	0.5%	MET	MET	N/A
Sunnyvale Elementary SD	MET	MET	MET	↔	Ļ	50	N/A	5.6%	1.4%	MET	MET	N/A
Union Elementary SD	MET	MET	MET	↔	↑	57.2	N/A	3.8%	1.2%	MET	MET	N/A

Source: https://www.caschooldashboard.org/#/Home

Student Group Report shows the performance of all students and each student group on the state indicators. Arrows represent if performance levels for ALL students (indicated by colors) increased, decreased or maintained from 2017-2018 to 2018-2019.

■ Blue/Green (i.e., meeting and exceeding standards) ↔

Yellow (near)

↔ Maintained↑ Increased

Red/Orange (below)

- ↓ Decreased11 Increased significantly
- ↓ Decreased significantly

Special Education: Students with Individualized Education Plans (IEP) Enrolled in SCCOE Charter Schools 2018-2020

As public schools, charter schools are required to enroll and serve students with disabilities in the same manner as traditional public schools. In 2018-2019, seven charter schools used the SCCOE for Special Education purposes, with the delivery of Special Education services coordinated and monitored by the SCCOE. Thirteen schools are Local Education Agencies (LEAs) for Special Education purposes and members of the El Dorado Charter Special Education Local Plan Area (SELPA), which is directly responsible for Special Education services and oversight by the El Dorado SELPA. Two charter schools are LEAs for Special Education services with oversight by the Sonoma County Office of Education. Overall, 1358 students with IEP's (12%) attended charter schools.

		2018-20 (12/1/2018 co		
	Enrollment	Charter School Students with IEPs	Student	with IEPs
School		#	% in Charter	% in District
Bullis Charter	915	61	7	8.7
Discovery I	566	71	13	9.4
Discovery II	584	82	14	10.5
DCP-Alum Rock	668	69	10	10.9
The Legacy Academy	13	5	42	10.5
OYA	291	58	20	10.3
University Prep Academy	684	22	3	10.5
SubTotal (SCCOE Spe.Ed.) ¹	2,733	363	13	9.9
ACE Empower Academy	301	60	20	10.9
Alpha: José Hernández	277	38	14	10.9
Rocketship Alma Academy	522	61	12	10.5
Rockesthip Brilliant Minds	586	66	11	10.9
Rocketship Discovery Prep	524	62	12	10.5
Rocketship Fuerza	628	52	8	10.9
Rocketship Los Sueños	454	59	13	10.9
Rocketship Mateo Sheedy	554	44	8	10.5
Rocketship Rising Stars	631	51	8	9.7
Rocketship Sí Se Puede	430	58	13	10.9
Summit: Denali	575	100	17	9.3
Summit: Tahoma	379	65	17	10.3
Sunrise Middle School	243	36	15	10.5
SubTotal (El Dorado SELPA) ²	8,185	936	11	10.4
Voices: Morgan Hill	247	35	14	11.3
Voices: Mount Pleasant	261	18	7	12.6
Sub Total (Sonoma COE SELPA) ³	508	53	10	12.0
Total	10,333	1,352	12	

(10/2/201	(10/2/2019 count) (^{1,2,3,4})											
Charter School	Students wit	h IEPs										
Enrollment	#	%										
1039	43	4%										
569	71	12%										
535	90	17%										
714	66	9%										
NA	NA	NA										
367	78	21%										
698	12	2%										
3922	360	9 %										
244	43	18%										
339	49	14%										
509	43	8%										
635	58	9%										
506	32	6%										
623	47	8%										
452	50	11%										
532	46	9%										
630	48	8%										
400	37	9%										
609	84	14%										
340	54	16%										
267	34	13%										
6086	625	10%										
309	39	13%										
286	28	10%										

595

10,603

2019-2020

¹⁾ Source: SCCOE Special Education Department CALPADS Oct. 2, 2019

²⁾ Source: El Dorado Charter SELPA CALPADS Oct. 2, 2019

³⁾ Source: Sonoma Charter SELPA CALPADS Oct. 2, 2019

⁴⁾ Source: 2018 -2019 CDE/dataquest - calculated by SCCOE

67

1,052

11%

10%

Charter School Suspension & Expulsion Report

This report provides an unduplicated count of students involved in one or more incidents during the academic year and were subsequently suspended or expelled from school. In calculating suspension/expulsion, students who were suspended/expelled multiple times are only counted once in the totals.**

					2016-	2017	2017-	2018	2018-	2019
School	Grades	2016-2017 Enrollment	2017-2018 Enrollment	2018-2019 Enrollment	Suspension % Rate	Expulsion % Rate	Suspension % Rate	Expulsion % Rate	Suspension % Rate	Expulsion % Rate
ACE Empower Academy	5 to 8	359	337	301	16.1	0	9.5	0	10	0
Alpha: José Hernández	TK-K, 5 to 8	447	346	277	9.2	0	9.2	0	12.9	0
Bullis Charter	TK to 8	825	879	915	0	0	0.7	0	0.7	0
Discovery I	K to 8	552	567	566	0.2	0	0.7	0	0.9	0
Discovery II	TK to 8	540	550	584	0.9	0	1.8	0.17	1	0
DCP-Alum Rock	6 to 12	642	677	668	4.2	0.14	3.4	0	5.5	0
Opportunity Youth Academy	9-12	192	222	291	0	0	0	0	0.3	0
Rocketship Alma Academy	TK to 5	537	513	522	1.6	0	0	0	0	0
Rockesthip Brilliant Minds	TK to 5	607	569	586	2.4	0	3.9	0	0.5	0
Rocketship Discovery Prep	TK to 5	482	505	524	2.7	0	2	0	2	0
Rocketship Fuerza	TK to 5	622	614	628	1.5	0	0.2	0	0	0
Rocketship Los Sueños	TK to 5	498	483	454	5.4	0	6.6	0	0.6	0
Rocketship Mateo Sheedy	TK to 5	591	569	554	0.6	0	1	0	1	0
Rocketship Rising Stars	TK to 4	465	561	631	3.9	0	4.1	0	0.6	0
Rocketship Sí Se Puede	K to 5	508	439	430	2.2	0	0.6	0	2.2	0
Summit: Denali	6 to 12	411	482	575	3.4	0.24	4.3	0.2	1.8	0
Summit: Tahoma	9 to 12	301	342	379	1.2	0	4.7	0	3.2	0.25
Sunrise Middle School	5 to 8	188	210	243	9.6	0	9.3	0	7.5	0
University Prep Academy	7 to 12	616	656	684	0.5	0	0.3	0.15	0.1	0.44
Voices: Morgan Hill	TK to 5	138	186	247	0	0	0	0	0	0
Voices: Mount Pleasant	TK to 5	162	217	261	1.1	0	0.4	0	0.4	0
SCCOE Authorized Charter Schools Total		9,863*	10,171*	10,333**	3.1	0.0	2.7	0.0	2.4	0.0
Santa Clara County		273,264	272,142	267,224	2.5	0.05	2.5	0.4	2.5	0.04
State		6,228,235	6,220,413	6,329,883	3.6	0.09	3.5	0.8	3.5	0.08

Source: California Department of Education, available at http://dq.cde.ca.gov/dataquest

*Total includes enrollment for Spark Charter School which closed in 2018. **Totals include Legacy Academy which closed in 2019 No data provided for Legacy Academy as it closed in 2019

2018-2019 Charter School Financial Status

School	Annual ADA	Revenues	Expenditures	Change in Net Assets	Beginning Net Assets	Ending Net Assets	Expenditures/ ADA	District of Physical Location	District General Fund Expenditures/ ADA	Expenditures/ ADA \$ Difference
ACE Empower Academy	277.17	\$4,335,569	\$4,465,413	(\$129,844)	\$478,112	\$348,268	\$16,111	Alum Rock Union Elementary School District	\$15,515	\$16,111
Alpha: José Hernández	257.72	\$3,633,330	\$3,755,172	(\$121,842)	\$1,587,767	\$1,465,925	\$14,571	Alum Rock Union Elementary School District	\$15,515	\$14,571
Bullis Charter School	885.63	\$12,735,285	\$12,686,005	\$49,280	\$1,134,492	\$1,183,772	\$14,324	Los Altos School District	\$16,025	(\$1,701)
Discovery I	539.29	\$6,214,995	\$5,791,933	\$423,062	\$2,991,784	\$3,414,846	\$10,740	Moreland School District	\$12,025	(\$1,285)
Discovery II	550.53	\$6,168,186	\$5,572,346	\$595,840	(\$630,372)	(\$34,532)	\$10,122	San José Unified School District	\$12,363	(\$2,241)
DCP- Alum Rock	619.97	\$9,131,869	\$8,545,828	\$586,041	\$3,169,226	\$3,755,267	\$13,784	Alum Rock Union Elementary School District	\$15,515	\$13,784
*Legacy Academy ¹	10.76	\$327,956	\$725,462	(\$397,506)	\$326,031	(\$71,475)	\$67,422	San José Unified School District	\$12,363	\$55,059
Opportunity Youth Academy ^{1,2}	169.97	\$3,418,626	\$3,418,626	\$0	\$0	\$0	\$20,113	Santa Clara County Office of Education	\$14,694	\$5,419
Rocketship: Alma ¹	483.03	\$6,774,726	\$6,647,575	\$127,151	\$2,179,383	\$2,306,534	\$13,762	San José Unified School District	\$12,363	\$1,399
Rocketship: Brilliant Minds¹	567.38	\$8,554,714	\$7,668,346	\$886,368	\$1,618,376	\$2,504,744	\$13,515	Alum Rock Union Elementary School District	\$15,515	\$13,515
Rocketship: Discovery Prep ¹	495.81	\$6,683,949	\$6,597,952	\$85,997	\$501,278	\$587,275	\$13,307	San José Unified School District	\$12,363	\$945
Rocketship: Fuerza	600.15	\$8,621,125	\$7,872,828	\$748,297	\$457,629	\$1,205,926	\$13,118	Alum Rock Union Elementary School District	\$15,515	\$13,118
Rocketship: Los Sueños	428.93	\$6,463,189	\$6,093,468	\$369,721	\$2,652,883	\$3,022,604	\$14,206	Alum Rock Union Elementary School District	\$15,515	\$14,206
Rocketship: Mateo Sheedy	524.10	\$7,134,164	\$6,882,788	\$251,376	\$3,024,148	\$3,275,524	\$13,133	San José Unified School District	\$12,363	\$770
Rocketship: Rising Stars	587.71	\$8,145,048	\$6,946,885	\$1,198,163	\$1,073,880	\$2,272,043	\$11,820	Alum Rock Union Elementary School District	\$15,515	\$11,820
Rocketship: Sí Se Puede	393.29	\$5,996,424	\$6,015,729	(\$19,305)	\$3,462,101	\$3,442,796	\$15,296	Alum Rock Union Elementary School District	\$15,515	\$15,296
Summit: Denali ¹	537.46	\$6,845,872	\$8,567,979	(\$1,476,822)	\$470,782	(\$1,006,040)	\$15,942	Fremont Union High School District	\$15,629	\$313
Summit: Tahoma	356.80	\$4,176,917	\$3,859,072	\$317,845	\$985,807	\$1,303,652	\$10,816	East Side Union High School District	\$13,400	(\$2,584)
Sunrise Middle School	232.47	\$3,116,377	\$3,118,889	(\$2,512)	\$605,994	\$603,482	\$13,416	San José Unified School District	\$12,363	\$1,054
University Prep Academy ¹	664.43	\$7,310,261	\$6,679,675	\$630,586	\$3,018,914	\$3,649,500	\$10,053	San José Unified School District	\$12,363	(\$2,310)
Voices: Morgan Hill	238.93	\$3,206,146	\$2,673,524	\$413,330	\$483,016	\$896,346	\$11,190	Morgan Hill Unified School District	\$11,556	(\$366)
Voices: Mt. Pleasant	247.00	\$3,285,983	\$3,189,153	\$62,069	\$550,500	\$612,569	\$12,912	Mt. Pleasant Elementary School District	\$14,484	(\$1,572)
TOTAL		\$131,952,755	\$127,049,186							

¹Countywide ²Dependent Charter

Source: Charter information obtained from FY 2018-19 financial audit

District Information obtained from the California Department of Education (CDE)

ACE Empower Academy

Principal: Lisamarie Reid • CMO: ACE Charter Schools



Academic Year 2019-2020 • Current Grade Span: 5-8

Fast Facts

District Appeal or Countywide:	District Appeal
	(ARUSD)
Authorization Date by SCCBOE:	2007
Opened:	2008
Renewal(s):	2011, 2016
Current Charter Term:	2016-2021

Data Reported by School as of February 1, 2020.

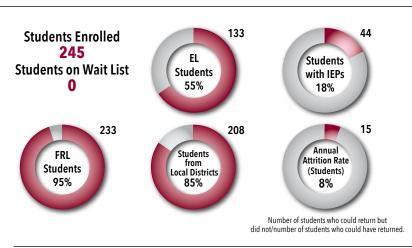
Financial Data

Average Site Administrator Salary	\$105,000
Average Teacher Salary	\$64,470
Average Classified Staff Salary	\$47,708
Average per Pupil Cost	\$14,835
CMO Rate	10%
CMO Fee	\$336,040
Facility Cost	\$527,000
Facility - Leased/Owned	Owned
Participates in STRS	Yes
Participates in PERS	No
Other Retirement Benefits	401(k)
Annual Teacher Attrition Rate	38%
(Teachers Not Returning/Total Teacher	rs)



Teachers

African American	2
Asian	2
Caucasian	1
Hispanic/Latino	5
Other	1
Total	11
Average Tenure Teaching	5.9
Average Tenure at Site	4.2



Student to Teacher RatioGrades 4-820:1

Administrators

African American	1
Asian	0
Caucasian	0
Hispanic/Latino	1
Other	0
Total	2
Years at Site	1.5

Other Support Staff

African American	1
Asian	1
Caucasian	1
Hispanic/Latino	9
Other	0
Total	12
Average Tenure at Site	3.5

ACE EMPOWER ACADEMY

625 S. Sunset Ave. • San José, CA 95116 • Phone: 408-729-3920 • E-mail: lreid@acecharter.org



Alpha Public Schools: José Hernández Middle School

Principal: Dr. Rosie Carlson • CMO: Alpha Public Schools

Academic Year 2019-2020 • Current Grade Span: TK-K, 5-8 **Financial Data**

Fast Facts

District Appeal or Countywide:	District Appeal
	(ARUSD)
Authorization Date by SCCBOE:	2013
Opened:	2014
Renewal(s):	2016
Current Charter Term:	2017-2022

Data Reported by School as of February 1, 2020.

1

Teachers

0

2

5

7 0

14

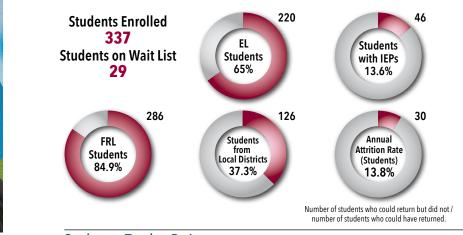
3

2

Average Site Administrator Salary Average Teacher Salary Average Classified Staff Salary Average per Pupil Cost CMO Rate CMO Fee Facility Cost Facility - Leased/Owned Participates in STRS Participates in PERS Other Retirement Benefits	\$93,187 \$64, 875 \$54, 875 \$13, 557 17% \$614, 99 \$126, 80 Leased No No 403(b) re
Other Retirement Benefits	403(b) re staff, 6%

875 557 4, 998 6,800 sed (b) retirement for staff. 6% employer contribution. 36%

Annual Teacher Attrition Rate (Teachers Not Returning/Total Teachers)



Student to Teacher Ratio: Grades TK-K 27:1 Grades 4-8 26:1

Administrators

African American	0
Asian	0
Caucasian	2
Hispanic/Latino	1
Other	1
Total	4
Average Tenure at Site	3

Other Support Staff

African American	3
Asian	2
Caucasian	3
Hispanic/Latino	9
Other	0
Total	17
Average Tenure at Site	1

ALPHA PUBLIC SCHOOLS: JOSÉ HERNÁNDEZ MIDDLE SCHOOL

1601 Cunningham Ave. • San José, CA 95112 • Phone: 408-780-1551 (ext. 303) • rcarlson@alphapublicschools.org

Average Tenure Teaching

Average Tenure at Site

African American

Hispanic/Latino

Asian

Other

Total

Caucasian

Bullis Charter School

Principal: Cynthia Brictson • CMO: None



Academic Year 2019-2020 • Current Grade Span: TK-8

Fast Facts

District Appeal or Countywide:	Distr
	(LASI
uthorization Date by SCCBOE:	2003

Authorization Date by SCCBOE: Opened: Renewal(s): Current Charter Term:

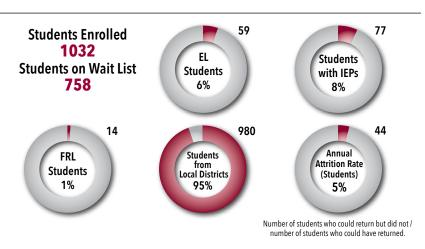
District Appeal (LASD) 2003 2004 2007, 2012, 2016 2017-2022

Data Reported by School as of February 1, 2020.

Financial Data

Average Site Administrator Salary	\$170,435
Average Teacher Salary	\$75,355
Average Classified Staff Salary	\$77,993
Average per Pupil Cost	\$13,795
Facility Cost	\$245,833
Facility - Leased/Owned	Leased/Owned
Participates in STRS	Yes
Participates in PERS	No
Other Retirement Benefits	N/A
Annual Teacher Attrition Rate	12.5%
(Teachers Not Returning/Total Teachers)	





 Student to Teacher Ratio:

 TK - K
 10:1

 Grades 1 - 3
 20:1

 Grades 4 - 8
 23:1

Teachers

African American	1
Asian	16
Caucasian	52
Hispanic/Latino	4
Other	1
Total	74
Average Tenure Teaching	9.9
Average Tenure at Site	4.5

Administrators

African American	0
Asian	0
Caucasian	4
Hispanic/Latino	0
Other	0
Total	4
Years at Site	2.5

Other Support Staff

1
8
10
7
0
26
4.5

BULLIS CHARTER SCHOOL

102 W. Portola Ave. • 1124 Covington Rd. • Los Altos, CA 94022/94024 • Phone: 650-947-4100 • E-mail: cbrictson@bullischarterschool.com



Discovery Charter School I

Executive Director: Debby Perry • CMO: Discovery Charter School

Academic Year 2019-2020 • Current Grade Span: K-8

Fast Facts

District Appeal or Countywide:

Authorization Date by SCCBOE: Opened: Renewal(s): Current Charter Term:

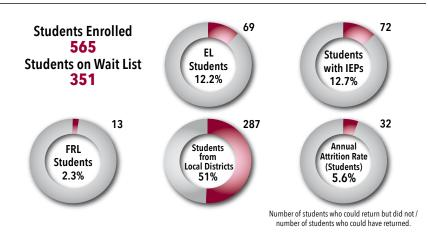
District Appeal (MSD) 2006 2006 2009, 2014, 2019 2019-2024

Data Reported by School as of February 1, 2020.

Financial Data

Average Site Administrator Salary	\$128,445
Average Teacher Salary	\$76,002
Average Classified Staff Salary	\$45,000
Average per Pupil Cost	\$10,684
Facility Cost	\$407,042
Facility - Leased/Owned	Leased
Participates in STRS	Yes
Participates in PERS	No
Other Retirement Benefits	403(b)
Annual Teacher Attrition Rate	13.3%
Teachers Not Returning/Total Teachers	
(Teachers Not Returning/Total Teachers)	





Student to Teacher Ratio: TK - Kinder 22:1 22:1 27:1

Grades 1 - 3 Grades 4 - 8

Teachers

African American	0
Asian	3
Caucasian	23
Hispanic/Latino	2
Other	0
Total	28
Average Tenure Teaching	9.2
Average Tenure at Site	6.3

4d	mi	ini	st	rat	01	'S

African American	0
Asian	0
Caucasian	1
Hispanic/Latino	0
Other	0
Total	1
Average Tenure at Site	13

Other Support Staff

African American	0
Asian	6
Caucasian	18
Hispanic/Latino	3
Other	0
Total	27
Average Tenure at Site	5.8

DISCOVERY CHARTER SCHOOL I

4021 Teale Ave. • San José, CA 95117 • Phone: 408-243-9800 • E-mail: dperry@discoveryk8.org

Discovery Charter School II

Director: Miki Walker • CMO: Discovery Charter School



Academic Year 2019-2020 • Current Grade Span: TK-8

Fast Facts

District Appeal or Countywide:	District Appeal
	(SJUSD)
Authorization Date by SCCBOE:	2013
Opened:	2013
Renewal(s):	2018
Current Charter Term:	2018-2023

Data Reported by School as of February 1, 2020.

Financial Data

Average Site Administrator Salary	\$128,445
Average Teacher Salary	\$68,586
Average Classified Staff Salary	\$45,000
Average per Pupil Cost	\$9,851
Facility Cost	\$1,060,823
Facility - Leased/Owned	Leased
Participates in STRS	Yes
Participates in PERS	No
Other Retirement Benefits	403(b)
Annual Teacher Attrition Rate	28.6%
Teachers Not Returning/Total Teachers	;
(Teachers Not Returning/Total Teachers)	



Teachers

3

4

18

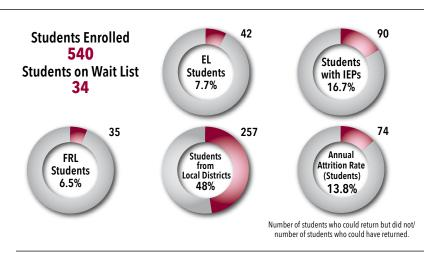
1

0

26

5.6

2.8



Student to Teacher Ratio:TK - Kinder24:1Grades 1 - 324:1Grades 4 - 828:1Other: Ind Studies 20:1

Administrators

African American	0
Asian	1
Caucasian	0
Hispanic/Latino	0
Other	0
Total	1
Average Tenure at Site	7

DISCOVERY CHARTER SCHOOL II

762 Sunset Glen • San José, CA 95123 • Phone: 408-300-1358 • E-mail: mwalker@discoverytwo.org

Average Tenure Teaching

Average Tenure at Site

African American

Hispanic/Latino

Asian

Other

Caucasian

Total

Other Support Staff

0

9

23

8

0

40

3.2

African American

Hispanic/Latino

Average Tenure at Site

Asian

Other

Total

Caucasian



Downtown College Prep (DCP): Alum Rock

Financial Data

Co-Principals: Leticia Villa-Gascon (6-8), Terri Furton (9-12) CMO: Downtown College Prep

Academic Year 2019-2020 • Current Grade Span: 6-12

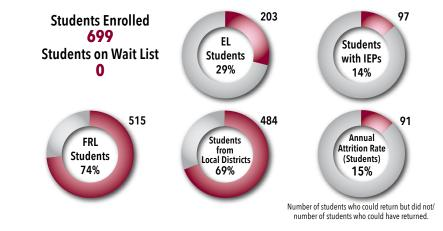
Fast Facts

District Appeal or Countywide:	District Appeal
	(ESUHSD)
Authorization Date by SCCBOE:	2009
Opened:	2011
Renewal(s):	2016
Current Charter Term:	2016-2021

Data Reported by School as of February 1, 2020.

Average Site Administrator Salary	\$121,798
Average Teacher Salary	\$65,833
Average Classified Staff Salary	\$49,608
Average per Pupil Cost	\$12,729
CMO Fee	\$1,216,776
CMO Rate	15.8%
Facility Cost	\$972,099
Facility - Leased/Owned	Leased
Participates in STRS	Yes
Participates in PERS	Yes
Annual Teacher Attrition Rate	17%
(Teachers Not Returning/Total Teachers)	





Student to Teacher Ratio:Grades 4-825:1Grades 9-1216:1

Teachers

African American	1
Asian	3
Caucasian	17
Hispanic/Latino	13
Other	1
Total	35
Average Tenure Teaching	4.9
Average Tenure at Site	2.2

Administrators

African American	1
Asian	2
Caucasian	4
Hispanic/Latino	1
Other	0
Total	8
Average Tenure at Site	6

Other Support Staff

African American	2
Asian	0
Caucasian	1
Hispanic/Latino	19
Other	0
Total	22
Average Tenure at Site	2.5

DOWNTOWN COLLEGE PREP (DCP): ALUM ROCK

High School Campus • 1776 Educational Park Dr., Bldg. H • San José, CA 95148 • Phone: 408-384-4554 • Email: tfurton@dcp.org Middle School Campus • 2800 Ocala Rd.• San José, CA 95148 • Phone: 408-942-7000 • E-mail: lvilla@dcp.org

Opportunity Youth Academy (OYA)

Director: Phil Morales • SCCOE Dependent Charter



Academic Year 2019-2020 • Current Grade Span: 9-12 (ages 16-24 years)

Fast Facts

District Appeal or Countywide:	Countywide
Authorization Date by SCCBOE:	2016
Opened:	2016
Renewal(s):	N/A
Current Charter Term:	2016-2021

Data Reported by School as of February 1, 2020.

Financial Data

Average Site Administrator Salary	\$153,366
Average Teacher Salary	\$136,327
Average Classified Staff Salary	\$89,188
Average per Pupil Cost	\$13,697
Facility Cost	\$25,000
Facility - Leased/Owned	Leased
Participates in STRS	Yes
Participates in PERS	Yes
Annual Teacher Attrition Rate	0%
(Teachers Not Returning/Total Teachers)	



1

1

5

3

1 11

6

6

Teachers

African American

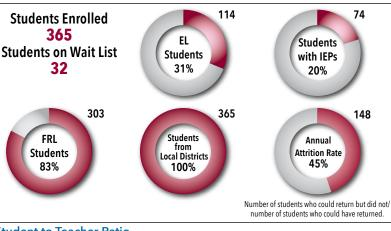
Hispanic/Latino

Asian

Other

Total

Caucasian



14:1

Student to Teacher Ratio Grades 9-12

Administrators

African American	0
Asian	0
Caucasian	1
Hispanic/Latino	1
Other	0
Total	2
Average Tenure at Site	2

Other Support Staff

African American	0
Asian	0
Caucasian	3
Hispanic/Latino	9
Other	1
Total	13
Average Tenure at Site	2

OPPORTUNITY YOUTH ACADEMY (OYA)

OYA Snell, 3550 Snell Avenue, San José, CA 95136 • E-mail: phil_morales@sccoe.org • OYA Sobrato, 512 Valley Way, Milpitas, CA 95035 • OYA South County, 7680 Monterey Rd., STE 101, Gilroy, CA 95020 • OYA The Hub, 591 North King Rd., STE 1, San José, CA 95133 • OYA Washington, 921 S. First Street, STE B, San José, CA 95110 • OYA ConXion, 749 Story Road, Suite 10, San José, CA 95122 • OYA Snell, 3550 Snell Avenue, San José, CA 95136

Average Tenure Teaching

Average Tenure at Site



Rocketship Alma Academy

Principal: Samantha Turner • CMO: Rocketship Public Schools

Academic Year 2019-2020 • Current Grade Span: TK-5

Fast Facts

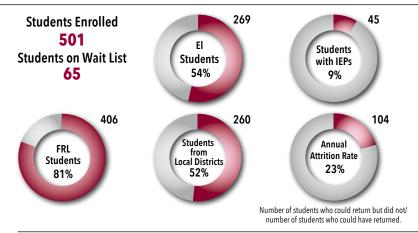
District Appeal or Countywide:	Countywide
Authorization Date by SCCBOE:	2011
Opened:	2012
Renewal(s):	2017
Current Charter Term:	2017-2022

Data Reported by School as of February 1, 2020.

Financial Data

Average Site Administrator Salary	\$93,989
Average Teacher Salary	\$63,660
Average Classified Staff Salary	\$36,992
Average per Pupil Cost	\$12,170
CMO Rate	15%
CMO Fee	\$904,915
Facility Cost	\$717,578
Facility - Leased/Owned	Owned
Participates in STRS	Yes
Participates in PERS	No
Other Retirement Benefits	403(b)
Annual Teacher Attrition Rate	14%
(Teachers Not Returning/Total Teachers)	





Student to Teacher Ratio:TK-Kinder27:1Grades 1-329:1Grades 4-829:1

Teachers

African American	2
Asian	3
Caucasian	6
Hispanic/Latino	7
Other	1
Total	19
Average Tenure Teaching	2.8
Average Tenure at Site	2.3

Administrators

African American	1
Asian	0
Caucasian	3
Hispanic/Latino	1
Other	0
Total	5
Average Tenure at Site	2.5

Other Support Staff

African American	4
Asian	1
Caucasian	5
Hispanic/Latino	10
Other	1
Total	21
Average Tenure at Site	3.7

ROCKETSHIP ALMA ACADEMY

198 W. Alma Ave. • San José, CA 95110 • Phone: 408-931-6838 • E-mail: sturner@rsed.org

Rocketship Brilliant Minds

Principal: Stephanie Frenel • CMO: Rocketship Public Schools



Academic Year 2019-2020 • Current Grade Span: TK-5

Fast Facts

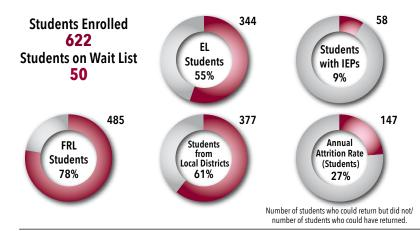
District Appeal or Countywide:	Countywide
Authorization Date by SCCBOE:	2011
Opened:	2012
Renewal(s):	2017
Current Charter Term:	2017-2022

Data Reported by School as of February 1, 2020.

Financial Data

Average Site Administrator Salary	\$88,113
Average Teacher Salary	\$60,006
Average Classified Staff Salary	\$38,412
Average per Pupil Cost	\$12,185
CMO Rate	15%
CMO Fee	\$1,213,089
Facility Cost	\$1,103,935
Facility - Leased/Owned	Owned
Participates in STRS	Yes
Participates in PERS	No
Other Retirement Benefits	403(b)
Annual Teacher Attrition Rate	44%
(Teachers Not Returning/Total Teachers)	





Student to Teacher Ratio:TK-Kinder32:1Grades 1-333:1Grades 4-829:1

Teachers

African American	3
Asian	8
Caucasian	4
Hispanic/Latino	5
Other	1
Total	21
Average Tenure Teaching Average Tenure at Site	2.5 2.6

Administrators

African American	1
Asian	0
Caucasian	0
Hispanic/Latino	3
Other	1
Total	5
Average Tenure at Site	2.6

Other Support Staff

African American	0
Asian	3
Caucasian	3
Hispanic/Latino	19
Other	2
Total	27
Average Tenure at Site	2.5

ROCKETSHIP BRILLIANT MINDS

2962 Story Rd. • San José, CA 95127 • Phone: 408-708-5650 • E-mail: sfrenel@rsed.org



Rocketship Discovery Prep

Principal: Chaka Hajji • CMO: Rocketship Public Schools

Academic Year 2019-2020 • Current Grade Span: TK-5

Fast Facts

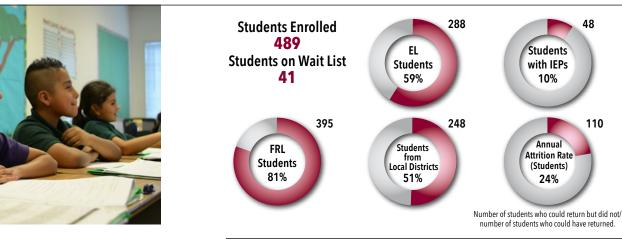
District Appeal or Countywide: C	Countywide
Authorization Date by SCCBOE: 20	011
Opened: 20	011
Renewal(s): 20	016
Current Charter Term: 20	016-2021

Data Reported by School as of February 1, 2020.

Financial DataAverage Site Administrator Salary\$83,794Average Teacher Salary\$60,500Average Classified Staff Salary\$36,062Average per Pupil Cost\$11,948CMO Rate15%CMO Fee\$888,962Facility Cost\$745,441

Facility Cost	\$745,441
Facility - Leased/Owned	Owned
Participates in STRS	Yes
Participates in PERS	No
Other Retirement Benefits	403(b)
Annual Teacher Attrition Rate	43%

(Teachers Not Returning/Total Teachers)



Student to Teacher RatioTK-Kinder27:1Grades 1-331:1Grades 4-830:1

Teachers

African American	3
Asian	7
Caucasian	5
Hispanic/Latino	2
Other	1
Total	18
Average Tenure Teaching	2.3
Average Tenure at Site	2.5

Administrators

African American	1
Asian	1
Caucasian	2
Hispanic/Latino	2
Other	0
Total	6
Average Tenure at Site	3.3

Other Support Staff

African American	2
Asian	2
Caucasian	3
Hispanic/Latino	14
Other	0
Total	21
Average Tenure at Site	2.5

ROCKETSHIP DISCOVERY PREP

370 Wooster Ave. • San José, CA 95116 • Phone: 408-217-8951 • E-mail: chajji@rsed.org

Rocketship Fuerza Community Prep

Contration

Principal: Juan Mateos • CMO: Rocketship Public Schools

Academic Year 2019-2020 • Current Grade Span: TK-5

Fast Facts

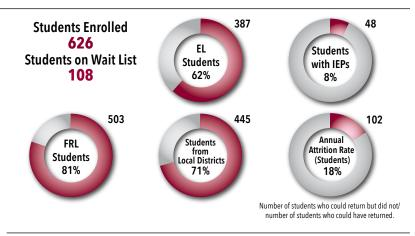
District Appeal or Countywide:	District Appeal
	(ARUSD)
Authorization Date by SCCBOE:	2014
Opened:	2014
Renewal(s):	2018
Current Charter Term:	2019-2024

Data Reported by School as of February 1, 2020.

Financial Data

Average Site Administrator Salary	\$90,005
Average Teacher Salary	\$58,799
Average Classified Staff Salary	\$38,097
Average Per Pupil Cost	\$11,816
CMO Rate	15%
CMO Fee	\$1,221,995
Facility Cost	\$1,408,961
Facility - Leased/Owned	Owned
Participates in STRS	Yes
Participates in PERS	NO
Other Retirement Benefits	403(b)
Annual Teacher Attrition Rate	29%
(Teachers Not Returning/Total Teachers)	





Student to Teacher RatioTK-Kinder25:1Grades 1-326:1Grades 4-830:1

Teachers

African American	1
Asian	3
Caucasian	3
Hispanic/Latino	12
Other	1
Total	20
Average Tenure Teaching	1.8
Average Tenure at Site	2.9

Administrators

African American	1
Asian	1
Caucasian	2
Hispanic/Latino	2
Other	0
Total	6
Average Tenure at Site	3.3

Other Support Staff

4
0
0
19
0
23
3

ROCKETSHIP FUERZA COMMUNITY PREP

70 S. Jackson Ave. • San José, CA 95116 • Phone: 408-708-5744 • E-mail: jmateos@rsed.org



Rocketship Los Sueños Academy

Principal: Gabriela Gordon • CMO: Rocketship Public Schools

Academic Year 2019-2020 • Current Grade Span: TK-5

Fast Facts

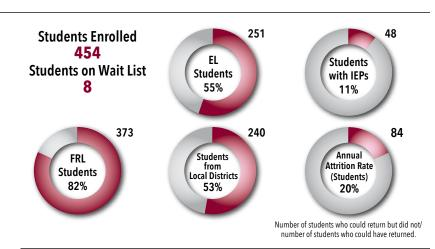
District Appeal or Countywide:	Countywide
Authorization Date by SCCBOE:	2009
Opened:	2010
Renewal(s):	2015, 2020
Current Charter Term:	2020-2025

Data Reported by School as of February 1, 2020.

Administrator Salary	\$90,005
Average Teacher Salary	\$63,436
Average Classified Staff Salary	\$37,397
Average Per Pupil Cost	\$12,582
CMO Rate	15%
CMO Fee	\$892,613
Facility Cost	\$853,023
Facility - Leased/Owned	Owned
Participates in STRS	Yes
Participates in PERS	No
Other Retirement Benefits	403(b)
Annual Teacher Attrition Rate	44%
(Teachers Not Returning/Total Teachers)	

Financial Data





Student to Teacher RatioTK-Kinder29:1Grades 1-324:1Grades 4-824:1

Teachers

African American	0
Asian	3
Caucasian	10
Hispanic/Latino	6
Other	0
Total	19
Average Tenure Teaching	2.9
Average Tenure at Site	2.3

African American	0
Asian	0
Caucasian	1
Hispanic/Latino	4
Other	1
Total	6
Average Tenure at Site	4

Other Support Staff

African American	0
Asian	1
Caucasian	1
Hispanic/Latino	16
Other	1
Total	19
Average Tenure at Site	3.9

ROCKETSHIP LOS SUEÑOS ACADEMY

331 South 34th St. • San José, CA 95116 • Phone: 408-684-4028 • E-mail: ggordon@rsed.org

Rocketship Mateo Sheedy

Principal: Courtney English • CMO: Rocketship Public Schools



Academic Year 2019-2020 • Current Grade Span: TK-5

District Appeal

2009, 2015, 2020

(SJUSD) 2006 2007

2020-2025

Financial Data

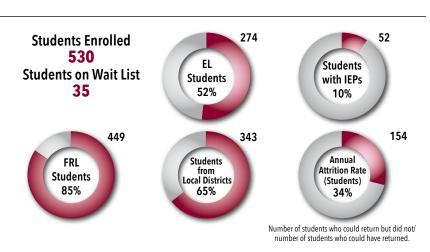
Fast Facts

District Appeal or Countywide:

Authorization Date by SCCBOE:
Opened:
Renewal(s):
Current Charter Term:

Data Reported by School as of February 1, 2020.

Average Site Administrator Salary Average Teacher Salary	\$88,113 \$60,006
с ;	· •
Average Classified Staff Salary	\$38,412
Average per Pupil Cost	\$12,185
CMO Rate	15%
CMO Fee	\$1,213,089
Facility Cost	\$1,103,935
Facility - Leased/Owned	Owned
Participates in STRS	Yes
Participates in PERS	No
Other Retirement Benefits	403(b)
Annual Teacher Attrition Rate	44%
(Teachers Not Returning/Total Teachers)	



Student to Teacher RatioTK-Kinder26:1Grades 1-330:1Grades 4-832:1

Teachers

African American	0
Asian	7
Caucasian	4
Hispanic/Latino	8
Other	1
Total	20
Average Tenure Teaching	1.9
Average Tenure at Site	3.1

Administrators

1
0
2
1
1
5
3.4

Other Support Staff

African American	2
Asian	2
Caucasian	0
Hispanic/Latino	14
Other	1
Total	19
Average Tenure at Site	3.3

ROCKETSHIP MATEO SHEEDY

788 Locust St. • San José, CA 95110 • Phone: 408-286-3330 • E-mail: cenglish@rsed.org



Rocketship Rising Stars

Principal: Eric Neumann • CMO: Rocketship Public Schools

Academic Year 2019-2020 • Current Grade Span: TK-4

Fast Facts

District Appeal or Countywide:	District Appeal
	(FMSD)
Authorization Date by SCCBOE:	2015
Opened:	2016
Renewal(s):	N/A
Current Charter Term:	2016-2021
(Opened, Fall 2016)	

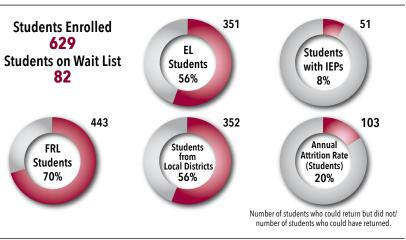
Data Reported by School as of February 1, 2020.

\$87,419 Average Site Administrator Salary \$64,105 Average Certificated Teacher Salary Average Classified Staff Salary \$35,655 Average per Pupil Cost \$10,598 CMO Rate 15% CMO Fee \$1,212,789 Facility Cost \$845,520 Facility - Leased/Owned Owned Participates in STRS Yes Participates in PERS No Other Retirement Benefits 403(b)

Annual Teacher Attrition Rate (Teachers Not Returning/Total Teachers)

Financial Data





Student to Teacher Ratio:TK-Kinder28:1Grades 1-336:1Grades 4-834:1

Teachers

African American Asian Caucasian Hispanic/Latino Other Total	0 2 7 9 1
Total	19
Average Tenure Teaching Average Tenure at Site	2.7 2.1

Administrators

African American	0
Asian	0
Caucasian	2
Hispanic/Latino	3
Other	0
Total	5
Average Tenure at Site	2.2

Other Support Staff

17%

African American	0
Asian	1
Caucasian	5
Hispanic/Latino	16
Other	0
Total	22
Average Tenure at Site	2

ROCKETSHIP RISING STARS

3172 Senter Road • San José, CA 95111 • Phone: 408-677-4879 • E-mail: eneumann@rsed.org

Rocketship Sí Se Puede

Principal: Shivesh Puri • CMO: Rocketship Public Schools



Academic Year 2019-2020 • Current Grade Span: TK-5

Fast Facts

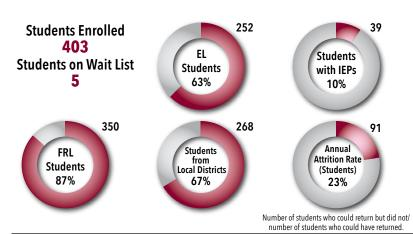
District Appeal or Countywide:	District Appeal
	(ARUSD)
Authorization Date by SCCBOE:	2008
Opened:	2009
Renewal(s):	2011, 2017
Current Charter Term:	2017-2022

Data Reported by School as of February 1, 2020.

Financial Data

Average Site Administrator Salary	\$89,172
Average Teacher Salary	\$63,380
Average Classified Staff Salary	\$38,517
Average per Pupil Cost	\$13,710
CMO Rate	15%
CMO Fee	\$795,393
Facility Cost	\$1,032,223
Facility - Leased/Owned	Owned
Participates in STRS	Yes
Participates in PERS	No
Other Retirement Benefits	403(b)
Annual Teacher Attrition Rate	39%
(Teachers Not Returning/Total Teachers)	





Student to Teacher Ratio:TK-Kinder29:1Grades 1-334:1Grades 4-827:1

Teachers

African American	1
Asian	3
Caucasian	5
Hispanic/Latino	3
Other	1
Total	13
Average Tenure Teaching	3.1
Average Tenure at Site	3.6

Administrators

African American	0
Asian	0
Caucasian	1
Hispanic/Latino	2
Other	1
Total	4
Average Tenure at Site	4.4

Other Support Staff

African American	0
Asian	0
Caucasian	1
Hispanic/Latino	14
Other	0
Total	15
Average Tenure at Site	2

ROCKETSHIP SÍ SE PUEDE

2249 Dobern Ave. • San José, CA 95116 • Phone: 408-824-5180 • E-mail: spuri@rsed.org



Summit Public Schools: Denali

Executive Directors: Anica Bilisoly (MS), Kevin Bock (HS) • CMO: Summit Public Schools

Academic Year 2019-2020 • Current Grade Span: 6-12

Fast Facts

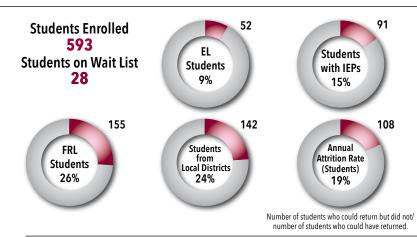
District Appeal or Countywide:	Countywide
Authorization Date by SCCBOE:	2012
Opened:	2013
Renewal(s):	2018
Current Charter Term:	2018-2023

Data Reported by School as of February 1, 2020.

Financial Data

Average Site Administrator Salary	\$106,973
Average Teacher Salary	\$69, 788
Average Classified Staff Salary	\$73,596
Average per Pupil Cost	\$12,805
CMO Rate	14.5%
CMO Fee	\$858,977
Facility Cost	\$1,612,749
Facility - Leased/Owned	Leased
Participates in STRS	Yes
Participates in PERS	No
Other Retirement Benefits	401(a)
Annual Teacher Attrition Rate	42%
(Teachers Not Returning/Total Teachers)	





Student to Teacher Ratio: Grades 4 - 8 16:1 Grades 9 - 12 17:1

Teachers

African American	1
Asian	8
Caucasian	12
Hispanic/Latino	9
Other	4
Total	34
Average Tenure Teaching	5.3
Average Tenure at Site	1.8

Administrators

0
1
4
0
2
7
3.9

Other Support Staff

African American	0
Asian	1
Caucasian	2
Hispanic/Latino	4
Other	4
Total	11
Average Tenure at Site	1.2

SUMMIT PUBLIC SCHOOLS: DENALI

539 E. Weddell Dr. • 195 Leota Ave. • Sunnyvale, CA 94089/94086 • Phone: 669-600-5695 • E-mail: kbock@summitps.org • abilisoly@summimtps.org

Summit Public Schools: Tahoma

Executive Director: Jonathan Stewart • CMO: Summit Public Schools



Academic Year 2019-2020 • Current Grade Span: 9-12

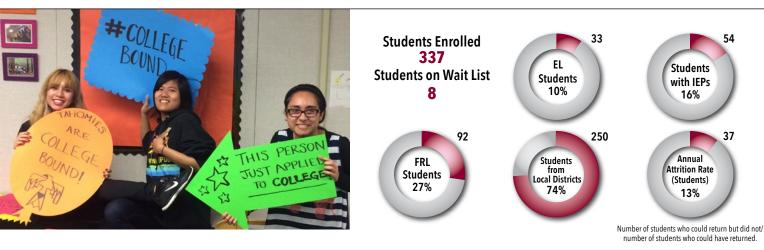
Fast Facts

District Appeal or Countywide:	District Appeal (ESUHSD)
Authorization Date by SCCBOE:	2010
Opened:	2011
Renewal(s):	2016
Current Charter Term:	2016-2021

Data Reported by School as of February 1, 2020.

Financial Data

Average Site Administrator Salary	\$138,889
Average Teacher Salary	\$68,844
Average Classified Staff Salary	\$67,362
Average per Pupil Cost	\$10,168
CMO Rate	14.5%
CMO Fee	\$536,469
Facility Cost	\$85,100
Facility - Leased/Owned	Leased
Participates in STRS	Yes
Participates in PERS	No
Other Retirement Benefits	401(a)
Annual Teacher Attrition Rate	42%
(Teachers Not Returning/Total Teachers)	



Student to Teacher Ratio:Grades 9-1219:1

Teachers

African American	1
Asian	5
Caucasian	6
Hispanic/Latino	4
Other	2
Total	18
Average Tenure Teaching	4.3
Average Tenure at Site	2.6

Ad	mi	n	ist	ra	to	rs

0
0
1
0
1
2
2.7

Other Support Staff

African American	0
Asian	2
Caucasian	0
Hispanic/Latino	2
Other	0
Total	4
Average Tenure at Site	3.5

SUMMIT PUBLIC SCHOOLS: TAHOMA

14271 Story Rd. • San José, CA 95127 • Phone: 408-729-1981 • E-mail: jstewart@summitps.org



Sunrise Middle School

Director: Teresa Robinson • CMO: None

Academic Year 2019-2020 • Current Grade Span: 5-8

Fast Facts

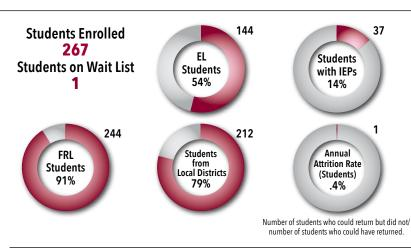
District Appeal or Countywide:	District Appeal
	(SJUSD)
Authorization Date by SCCBOE:	2014
Opened:	2011
Renewal(s):	2018
Current Charter Term:	2019-2024

Data Reported by School as of February 1, 2020.

Financial Data

Average Site Administrator Salary	\$96,000
Average Teacher Salary	\$75,000
Average Classified Staff Salary	\$58,000
Average per Pupil Cost	\$11,937
Facility Cost	\$198,000
Facility - Leased/Owned	Leased under
	Prop 39
Participates in STRS	Yes
Participates in PERS	No
Other Retirement Benefits	403(b)
Annual Teacher Attrition Rate	18%
(Teachers Not Returning/Total Teachers)	





Student to Teacher Ratio: Grades 4-8 28:1

Teachers

African American	0
Asian	1
Caucasian	6
Hispanic/Latino	4
Other	0
Total	11
Average Tenure Teaching	11
Average Tenure at Site	2

۸d	mir	vict	rato	rc
Au		1130	Iau	13

African American	0
Asian	1
Caucasian	1
Hispanic/Latino	1
Other	0
Total	3
Average Tenure at Site	6.3

Other Support Staff

African American	1
Asian	0
Caucasian	1
Hispanic/Latino	11
Other	0
Total	13
Average Tenure at Site	4.1

SUNRISE MIDDLE SCHOOL

1149 E. Julian St., Bldg. G. • San José, CA 95116 • Phone: 408-659-4785 • E-mail: teresa@sunrisemiddle.org

University Prep Academy

Executive Director: David Porter • CMO: None



\$107,200

Academic Year 2019-2020 • Current Grade Span: 7-12

Fast Facts

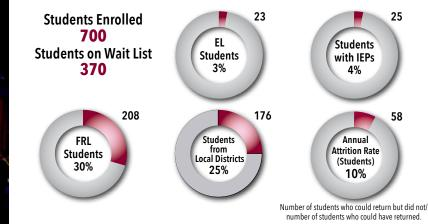
District Appeal or Countywide:	Countywide
Authorization Date by SCCBOE:	2006
Opened:	2007
Renewal(s):	2010, 2014, 2019
Current Charter Term:	2020-2025

Data Reported by School as of February 1, 2020.

Financial Data Average Site Administrator Salary

Average Teacher Salary	\$71,250
Average Classified Salary	\$41,200
Average Cost per Pupil	\$9,766
CMO Rate	N/A
CMO Fee	N/A
Facility Cost	\$895,000
Facility - Leased/Owned	Leased
Participates in STRS	Yes
Participates in PERS	No
Other Retirement Benefits	403(b)
Annual Teacher Attrition Rate	14%
(Teachers Not Returning/Total Teachers)	

INIVERSITY PREPARATORY ACADEMY DIT GRADUATION CELEBRATION DIT STATUS AND THE STATUS



Student to Teacher Ratio:Grades 4 - 825:1Grades 9 - 1223:1

Teachers

African American	1
Asian	6
Caucasian	21
Hispanic/Latino	7
Other	0
Total	34
Average Tenure Teaching	10
Average Tenure at Site	6

Administrators

African American	0
Asian	2
Caucasian	2
Hispanic/Latino	0
Other	0
Total	4
Average Tenure at Site	8

Other Support Staff

African American	0
Asian	2
Caucasian	8
Hispanic/Latino	4
Other	0
Total	14
Average Tenure at Site	5

UNIVERSITY PREP ACADEMY

2315 Canoas Garden Ave. • San José, CA 95125 • Phone: 408-723-1839 • E-mail: dporter@upatoday.com



Voices College-Bound Language Academy at Morgan Hill

Principal: Juan Carlos Villaseñor • CMO: Voices College-Bound Academies

Academic Year 2019-2020 • Current Grade Span: TK-5

Fast Facts

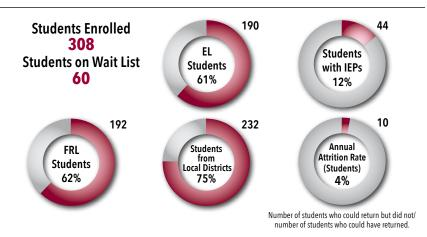
District Appeal or Countywide:	District Appeal
	(MHUSD)
Authorization Date by SCCBOE:	2014
Opened:	2015
Renewal(s):	2018
Current Charter Term:	2018-2023

Data Reported by School as of February 1, 2020.

Financial Data

Average Site Administrator Salary	\$74,947
Average Teacher Salary	\$56,123
Average Classified Staff Salary	\$34,181
Average Per Pupil Cost	\$11,915
CMO Rate	12%
CMO Fee	\$335,788
Facility Cost	\$393,924
Facility - Leased/Owned	Leased
Participates in STRS	Yes
Participates in PERS	No
Other Retirement Benefits	Social Security, 401(k)
Annual Teacher Attrition Rate	18%

Annual Teacher Attrition Rate (Teachers Not Returning/Total Teachers)



Student to Teacher Ratio:TK - Kinder30:1Grades 1 - 329:1Grades 4 - 824:1

Teachers

African American	0
Asian	0
Caucasian	0
Hispanic/Latino	12
Other	1
Total	13
Average Tenure Teaching	1.9
Average Tenure at Site	1.7

Administrators

African American	0
Asian	0
Caucasian	0
Hispanic/Latino	1
Other	0
Total	1
Average Tenure at Site	5

Other Support Staff

African American	0
Asian	0
Caucasian	0
Hispanic/Latino	18
Other	0
Total	18
Average Tenure at Site	2.3

VOICES COLLEGE-BOUND LANGUAGE ACADEMY AT MORGAN HILL

610 Jarvis Dr. • Morgan Hill, CA 95037 • Phone: 408-791-1700 • E-mail: jvillasenor@voicescharterschool.com

Voices College-Bound Language Academy at Mt. Pleasant

Principal: Maria Madrigal • CMO: Voices College-Bound Academies



Academic Year 2019-2020 • Current Grade Span: TK-5

Fast Facts

District Appeal or Countywide:	District Appeal
	(MPESD)
Authorization Date by SCCBOE:	2015
Opened:	2015
Renewal(s):	2019
Current Charter Term:	2020-2025

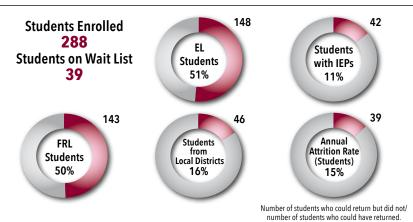
Data Reported by School as of February 1, 2020.

Financial Data

Site Administrator Average Teacher Salary Average Classified Staff Salary	\$83,248 \$59,482 \$31,068
Average Per Pupil Cost	\$14,005
CMO Fee	\$353,425
CMO Rate	12%
Facility Cost	\$400,000
Facility - Leased/Owned	Leased
Participates in STRS	Yes
Participates in PERS	No
Other Retirement Benefits	Social Security, 401(k)

Annual Teacher Attrition Rate (Teachers Not Returning/Total Teachers)





Student to Teacher Ratio:TK-K28:1Grades 1-326:1Grades 4-826:1

Teachers

African American	0
Asian	1
Caucasian	0
Hispanic/Latino	12
Other	2
Total	14
Average Tenure Teaching	3.3
Average Tenure at Site	3.6

Administrators

African American	0
Asian	0
Caucasian	0
Hispanic/Latino	1
Other	0
Total	1
Average Tenure at Site	5

Other Support Staff

15%

0
0
0
22
0
22
3.3

Voices College-Bound Language Academy at Mt. Pleasant

14271 Story Road • San José, CA 95127 • Phone: 408-571-6404 • E-mail: mmadrigal@voicescharterschool.com

Santa Clara County Enrollment

When reviewing the number of students attending charter schools, almost 4% percent of students in Santa Clara County are enrolled in SCCBOE-authorized charter schools. If the total charter school enrollment is taken as a whole, SCCBOE Charter Schools would be the 10th largest district out of the 31 districts in the county.

Santa Clara County District Enrollment (Sorted by Greatest to Least)

	Enrollment		
District	2016-2017	2017-2018	2018-2019
San José Unified	32,004	31,713	31,114
East Side Union High	27,049	27,263	26,568
Cupertino Union	18,598	18,017	17,363
Santa Clara Unified	15,409	15,509	15,387
Palo Alto Unified	12,287	12,249	11,992
Gilroy Unified	11,959	11,834	11,652
Fremont Union High	10,869	11,140	11,022
Evergreen Elementary	11,794	11,385	10,839
Alum Rock Union Elementary	11,624	11,270	10,744
SCCBOE Authorized Charter Schools	9,863	10,171	10,333
Franklin-Mckinley Elementary	10,735	10,596	10,275
Milpitas Unified	10,260	10,318	10,172
Oak Grove Elementary	10,362	10,305	9,877
Morgan Hill Unified	9,137	9,133	8,945
Campbell Union High	7,810	8,043	8,271
Campbell Union	7,465	7,298	7,273
Berryessa Union Elementary	7,296	7,102	6,988
Sunnyvale	6,536	6,575	6,664
Union Elementary	5,751	5,793	5,883
Mountain View Whisman	5,125	5,132	5,110
Moreland	4,780	4,805	4,703
Mountain View-Los Altos Union High	4,101	4,304	4,394
Los Altos Elementary	4,527	4,403	4,246
Los Gatos-Saratoga Joint Union High	3,368	3,425	3,520
Cambrian	3,514	3,591	3,471
Los Gatos Union Elementary	3,263	3,163	3,024
Mt. Pleasant Elementary	2,371	2,333	2,229
Saratoga Union Elementary	1,906	1,817	1,765
SCCOE Schools	1,494	1,484	1,486
Orchard Elementary	894	875	843
Luther Burbank	520	517	516
Loma Prieta Elementary	507	505	497
Lakeside Joint	86	74	71
Santa Clara County	273,264	272,142	267,237

Source: California Department of Education, available at http://dq.cde.ca.gov/dataquest

As of 2019-20, SCCBOE has 21 operating charter schools. Below, in ascending order by date, is a summary of the number of SCCBOE charter school authorizations that have occurred since 2003.

Year	Charter Petition Activity	Approved	Denied	Total SCCOE Schools
2003	 Received two (2) petitions on appeal Approved Leadership Public School - San José (denied by East Side Union High School District) - High School (Grades 9-12) - opened July 2004 Approved Bullis Charter School (denied by Los Altos Elementary) - K-6 - opened July 2004 	2	0	2
2004	 Received three (3) petitions for countywide charter schools Approved Pathfinder Charter School (Grades 9-12) - Opened July 2005 Denied Ready to Work Independent Study Charter Denied Ready to Work Independent Study Charter (2nd petition) 	1	2	3
2005	 Received two (2) petitions on appeal Approved Leadership Public Schools - Campbell (denied by Campbell Union High School District) - High School (Grades 9-12) - opened July 2006 Approved Discovery Charter School (denied by Moreland Elementary) - (Grades K-8) opened July 2006 	2	0	5
2006	 Received one (1) petition for a countywide charter school: <i>Approved University Preparatory Academy</i> (Grades 7-12) - opened July 2007 Received four petitions on appeal: <i>Approved Rocketship One</i> (Mateo Sheedy) (denied by San José Unified) - Elementary (Grades K-6) opened July 2007 <i>Denied RAICES College Preparatory</i> (Grades K-6) (denied by Alum Rock) <i>Denied South Bay Preparatory Academy</i> (Grades 6-12) (denied by Campbell Union High School District) <i>Denied Community Elementary Charter School</i> (Grades K-5) (denied by Alum Rock) Charter Schools Closed: Pathfinder Charter School: closed January 2007 	2	3	6
2007	 Received two (2) petitions on appeal: Approved ACE Charter School (denied by Alum Rock) - Middle School (Grades 5-8) - opened July 2008 Approved South Bay Preparatory Academy (denied by Campbell Union High School District) (Grades 6-12) - opened July 2009 	2	0	8
2008	 Received one (1) petition for countywide charter school: <i>Approved Magnolia Science Academy- Santa Clara</i> (Grades 6-12); opened fall 2010 Received one petition on appeal: <i>Approved Rocketship Two</i> (Sí Se Puede) (denied by Alum Rock) - (Grades K-6) opened 2009 Charter Schools Closed: Leadership Public Schools - Campbell: Closed July 2008 	2	0	9
2009	 Received one (1) petition for countywide charter: <i>Approved Rocketship Countywide</i> (Grades K-6); opened first school fall 2010 - five (5) total schools approved Received one petition on appeal: <i>Approved Downtown College Prep</i> (Grades 6-12); (denied by East Side Union High School District) opened fall 2011 	2	0	11
2010	Received two (2) petitions for countywide charters: • <i>Approved Flex Academy Silicon Valley</i> (Grades 6-12) opened in fall 2011 • <i>Approved Communitas</i> (Grades 9-12) opened fall 2012 Charter Schools Closed: • South Bay Preparatory Academy - Closed summer 2010	2	0	12

SCCBOE Authorizer Petition History

Year	Charter Petition Activity	Approved	Denied	Total SCCOE Schools
2011	 Received twenty (20) petitions for new charter schools: Approved Rocketships Eight (8) - Twenty-Eight (28) (Grades K-6); scheduled to open fall 2013 to fall 2016 (20 total). Received four (4) countywide petitions for sites previously authorized under one countywide charter: Approved Rocketships Four (4) - Seven (7) (Grades K-6) opened fall 2011 and fall 2012 (4 total) Received two petitions on appeal: Approved Summit Tahoma (Grades 9-12) (denied by East Side Union High School District); opened fall 2012 Denied American Indian Charter School (denied by San José Unified) 	25	1	37
2012	 Received two (2) petitions for countywide charter schools: Denied Discovery II (K-8) Approved Summit Denali (Grades 6-12; (located in Fremont Union High School District); opened fall 2013 	1	1	38
2013	 Received four (4) petitions on appeal: Approved Discovery II (Grades K-8) (denied by San José Unified); opened fall 2013 Approved Alpha II (Alpha José Hernandez) (Grades 6-8) (denied by Alum Rock); opened fall 2014 Denied Morgan Hill Prep (Grades K-8) (denied by Morgan Hill Unified) Withdrawn by Petitioner - Rocketship Morgan Hill (denied by Morgan Hill Unified) Charter Schools Closed: Communitas - Closed Spring 2013 	2	1	39
2014	 Received six (6) petitions on appeal: Approved Renewal Sunrise Middle (Grades 6-8) (denied for renewal by San José Unified); remained open Approved Rocketship Fuerza (Grades TK-5) (denied by Alum Rock Elementary); opened fall 2014 Approved Spark Charter School (Grades K-8) (denied by Sunnyvale Elementary); opened fall 2015 Approved Voices College-Bound Language Academy at Morgan Hill (Grades TK-8) (denied by Morgan Hill Unified); opened fall 2015 Denied Morgan Hill Prep (Grades TK-8) (denied by Morgan Hill Unified) Petition withdrawn for Rocketship Morgan Hill (K-5) (denied by Morgan Hill Unified) Withdrawn Charter Schools: Rocketships Eight (8) - Twenty-eight (28) based on settlement 	4	1	23
2015	 Received three (3) petitions on appeal: Denied Wei Yu International Charter (K-8) (denied by Moreland School District) (approved by State Board of Education (SBE) in 2016 - closed 2017) Approved Voices College-Bound Language Academy at Mount Pleasant (Grades TK-8) (denied by Mount Pleasant Elementary); opened fall 2015 Denied STEM Academy of Silicon Valley (Grades TK-8) (denied by Santa Clara Unified) Received and approved two (2) petitions for renewal: Silicon Valley Flex, Summit Tahoma 	1	2	24

SCCBOE Authorizer Petition History

Year	Charter Petition Activity	Approved	Denied	Total SCCOE Schools
2016	 Received and approved seven (7) petitions for renewal: Downtown College Prep, ACE Empower Academy, Rocketship Discovery Prep, Bullis Charter, Rocketship Brilliant Minds, Rocketship Sí Se Puede, Alpha Public Schools: José Hernandez Received three (3) countywide petitions and one (1) SCCOE-dependent petition: Withdrawn by Petitioner - The Legacy Academy Charter School Approved The Legacy Academy Charter School - opened Aug 2018 Approved Opportunity Youth Program (SCCOE-Dependent) - opened Aug 2016 Denied Options for Youth Charter Schools Closed: Silicon Valley Flex: July 2016 Leadership Public Schools-San José: July 2016 Magnolia Science Academy-Santa Clara: August 2016 	2	1	23
2017	 Received and approved three (3) petitions for renewal: Rocketship Alma, Voices College-Bound Language Academy at Morgan Hill, Summit Denali Received three (3) new petitions on appeal: No Action taken on Promise Academy *(K-12) (denied by San José Unified, approved by State Board of Education as K-8); 2017 failed to open 2019 Denied Perseverance Preparatory School (5-8) (denied by San José Unified, approved by State Board of Education); opened August 2019 Denied KIPP East Side High School (9-12) (denied by East Side Union High School District, approved by State Board of Education); opened August 2018 	0	2-1*	23
2018	 Received and approved three (3) petitions for renewal: Discovery II, Rocketship Fuerza Community Prep, Sunrise Middle School Received and denied one (1) petition for renewal: Spark Charter (appealed to SBE, denied by SBE) Received one (1) new petition on appeal: Denied Eureka! Inclusive Charter School (TK-8) (denied by San José Unified) Charter Schools Closed: Spark Charter: June 2018 	0	1	21
2019	 Received and approved four (4) petitions for renewal: Discovery I, Voices Mount Pleasant, Rocketship Mateo Sheedy, University Preparatory Academy Received and conditionally approved one (1) new petition on appeal: Eureka! Inclusive Charter School (TK-8) (denied by San José Unified) (Eureka! did not meet conditions-denial) Received and approved one (1) petition for renewal on appeal: Alpha: Cornerstone Academy Preparatory (TK-8) (denied by Franklin-McKinley)* Charter Schools Closed: The Legacy Academy: March 15, 2019 	2	1	21
2020 (Jan- May)	Received and approved one (1) petition for renewal. • Rocketship Los Sueños *Term begins with SCCBOE July 1, 2020 Source: Santa Clara County Office of Education (2019-2020). Board Meeting agendas, minutes and recordings found at http://www.sccoe.org/countyboard	0	0	22*

Legislative Intent

The provisions enabling charter schools in California were established by the "Charter Schools Act of 1992." The legislative intent is defined in Education Code 47601.

Education Code 47601

It is the intent of the Legislature, in enacting this part, to provide opportunities for teachers, parents, pupils, and community members to establish and maintain schools that operate independently from the existing school district structure, as a method to accomplish all of the following:

- (a) Improve pupil learning.
- (b) Increase learning opportunities for all pupils, with special emphasis on expanded learning experiences for pupils who are identified as academically low achieving.
- (c) Encourage the use of different and innovative teaching methods.
- (d) Create new professional opportunities for teachers, including the opportunity to be responsible for the learning program at the school site.
- (e) Provide parents and pupils with expanded choices in the types of educational opportunities that are available within the public school system.
- (f) Hold the schools established under this part accountable for meeting measurable pupil outcomes, and provide the schools with a method to change from rule-based to performance-based accountability systems.
- (g) Provide vigorous competition within the public school system to stimulate continual improvement.

Nonsectarian, non-discriminatory, no tuition

Charter schools are free public schools and are required to be nonsectarian and are prohibited from engaging in discriminatory practices as defined by law and cannot charge tuition. These provisions are found in Education Code 47605(e)(1).

Education Code 47605(e)(1)

In addition to any other requirement imposed under this part, a charter school shall be nonsectarian in its programs, admission policies, employment practices, and all other operations, shall not charge tuition, and shall not discriminate against any pupil on the basis of the characteristics listed in Section 220.

Charter Petition Review and Approval or Denial

The provisions regarding charter petition review and decisions are found in Education Code 47605(b)(1-8). These provisions state the legislative intent that "the establishment of charter schools should be encouraged" and require the finding of one or more factors in order to deny a charter petition. In order to deny a petition, the authorizing board must find one or more of the following facts:

- The charter school presents an unsound educational program for the pupils to be enrolled in the charter school.
- The petitioners are demonstrably unlikely to successfully implement the program set forth in the petition.
- The petition does not contain the number of signatures required.
- The petition does not contain an affirmation of each of the required conditions.
- The petition does not contain reasonably comprehensive descriptions of the required elements (see A-O).
- The petition does not contain a declaration of whether or not the charter school shall be deemed the exclusive public employer of the employees of the charter school for purposes of EERA (Educational Employee Relations Act) (Chapter 10.7 (commencing with Section 3540) of Division 4 of Title 1 of the Government Code).
- The charter school is demonstrably unlikely to serve the interests of the entire community in which the school is proposing to locate. Analysis of this shall include consideration of the fiscal impact of the proposed charter school. A finding under this section requires specific facts and circumstances showing:

a. The extent to which the proposed charter school would substantially undermine the existing services, academic offerings, or programmatic offerings of the district.

b. Whether the proposed charter school would duplicate an existing program currently offered and the existing program has sufficient capacity to meet the needs of the pupils the charter school was proposing to serve.

- The school district is not positioned to absorb the fiscal impact of the proposed charter school.
- (A) (i) The educational program of the charter school, designed, among other things, to identify those whom the school is attempting to educate, what it means to be an "educated person" in the 21st century, and how learning best occurs. The goals identified in that program shall include the objective of enabling pupils to become self-motivated, competent, and lifelong learners.
 - (ii) The annual goals for the charter school, for all pupils and for each subgroup of pupils identified pursuant to Section 52052, to be achieved in the state priorities, as described in subdivision (d) of Section 52060, that apply for the grade levels served, or the nature of the program operated, by the charter school, and specific annual actions to achieve those goals. A charter petition may identify additional school priorities, the goals for the school priorities, and the specific annual actions to achieve those goals.
 - (iii) If the proposed school will serve high school pupils, the manner in which the charter school will inform parents about the transferability of courses to other public high schools and the eligibility of courses to meet college entrance requirements. Courses offered by the charter school that are accredited by the Western Association of Schools and Colleges may be considered transferable and courses approved by the University of California or the California State University as creditable under the "A" to "G" admissions criteria may be considered to meet college entrance requirements.
- (B) The measurable pupil outcomes identified for use by the charter school. "Pupil outcomes," for purposes of this part, means the extent to which all pupils of the school demonstrate that they have attained the skills, knowledge, and attitudes specified as goals in the school's educational program. Pupil outcomes shall include outcomes that address increases in pupil academic achievement both schoolwide and for all groups of pupils served by the charter school, as that term is defined in subparagraph (B) of paragraph (3) of subdivision (a) of Section 47607. The pupil outcomes shall align with the state priorities, as described in subdivision (d) of Section 52060, that apply for the grade levels served, or the nature of the program operated, by the charter school.
- (C) The method by which pupil progress in meeting those pupil outcomes is to be measured. To the extent practicable, the method for measuring pupil outcomes for state priorities shall be consistent with the way information is reported on a school accountability report card.
- (D) The governance structure of the school, including, but not limited to, the process to be followed by the school to ensure parental involvement.
- (E) The qualifications to be met by individuals to be employed by the charter school.
- (F) The procedures that the charter school will follow to ensure the health and safety of pupils and staff. These procedures shall include:

(i) the requirement that each employee of the school furnish it with a criminal record summary as described in Section 44237.

(ii) the development of a safety plan which shall include the safety topics listed in (A) to (J) in Education Code 32282(a).

(iii) The school safety plan be reviewed and updated by March 1 of every year by the charter school.

- (G) The means by which the school will achieve a balance of racial and ethnic pupils, special education pupils, and English Learner pupils, including redesignated fluent English proficient pupils, that is reflective of the general population residing within the territorial jurisdiction of the school district to which the charter petition is submitted.
- (H) Admission policies and procedures, consistent with subdivision (e).
- (I) The manner in which annual, independent financial audits shall be conducted, which shall employ generally accepted accounting principles, and the manner in which audit exceptions and deficiencies shall be resolved to the satisfaction of the chartering authority.
- (J) The procedures by which pupils can be suspended or expelled from the charter school for disciplinary reasons or otherwise involuntarily removed from the charter school for any reason. These procedures, at a minimum, shall include an explanation of how the charter school will comply with federal and state constitutional procedural and substantive due process requirements that is consistent with all of the following:

- (i) For suspensions of fewer than 10 days, provide oral or written notice of the charges against the pupil and, if the pupil denies the charges, an explanation of the evidence that supports the charges and an opportunity for the pupil to present his or her side of the story.
- (ii) For suspensions of 10 days or more and all other expulsions for disciplinary reasons, both of the following:
- (I) Provide timely, written notice of the charges against the pupil and an explanation of the pupil's basic rights.
- (II) Provide a hearing adjudicated by a neutral officer within a reasonable number of days at which the pupil has a fair opportunity to present testimony, evidence, and witnesses and confront and cross-examine adverse witnesses, and at which the pupil has the right to bring legal counsel or an advocate.
- (iii) Contain a clear statement that no pupil shall be involuntarily removed by the charter school for any reason unless the parent or guardian of the pupil has been provided written notice of intent to remove the pupil no less than five schooldays before the effective date of the action. The written notice shall be in the native language of the pupil or the pupil's parent or guardian or, if the pupil is a foster child or youth or a homeless child or youth, the pupil's educational rights holder, and shall inform him or her of the right to initiate the procedures specified in clause (ii) before the effective date of the action. If the pupil's parent, guardian, or educational rights holder initiates the procedures specified in clause (ii), the pupil shall remain enrolled and shall not be removed until the charter school issues a final decision. For purposes of this clause, "involuntarily removed" includes disenrolled, dismissed, transferred, or terminated, but does not include suspensions specified in clauses (i) and (ii).
- (K) The manner by which staff members of the charter schools will be covered by the State Teachers' Retirement System, the Public Employees' Retirement System, or federal social security.
- (L) The public school attendance alternatives for pupils residing within the school district who choose not to attend charter schools.
- (M) The rights of any employee of the school district upon leaving the employment of the school district to work in a charter school, and of any rights of return to the school district after employment at a charter school.
- (N) The procedures to be followed by the charter school and the entity granting the charter to resolve disputes relating to provisions of the charter.
- (O) The procedures to be used if the charter school closes. The procedures shall ensure a final audit of the school to determine the disposition of all assets and liabilities of the charter school, including plans for disposing of any net assets and for the maintenance and transfer of pupil records.

Charter Petition Denial and Appeal

Charter petitions that are denied can be appealed. Petitions denied by a local school board can be submitted on appeal to the County Board of Education and petitions denied by the County Board of Education can be submitted on appeal to the State Board of Education, only if there is an abuse of discretion by the County Board of Education. These provisions are found in Education Code 47605(k).

Education Code 47605(k)

If the governing board of a school district denies a petition, the petitioner may elect to submit the petition for the establishment of a charter school to the County Board of Education within 30 days. At the same time the petition is submitted to the County Board, the petitioner shall also provide a copy of the petition to the school district. The County Board of Education shall review the petition pursuant to subdivisions (b) and (c). If the petition back to the governing board of the school district for reconsideration, the petitioner may resubmit to the County Board of Education for establishment of the charter. If the petitioner elects to submit a petition for establishment of a charter school to the County Board of Education denies the petition, the petitioner may file a petition for establishment of a charter school with the State Board of Education, and the state board may approve the petition, in accordance with Education Code 47605(b), however, the State Board will not become the charter school's authorizer.

Petitions to the County Board of Education

Charter petitions may be submitted directly to the County Board of Education for charter schools that propose to serve student for whom the county office of education would otherwise be responsible for serving ("county-like") or for a charter school that would offer services that could not be provided by a charter school that operates in only one school district in the county. These provisions are found in Education Code sections 47605.5 and 47605.6

Education Code 47605.5

A petition may be submitted directly to a county board of education in the same manner as set forth in Section 47605 for charter schools that will serve pupils for whom the county office of education would otherwise be responsible for providing direct education and related services. Any denial of a petition shall be subject to the same process for any other county board of education denial of a charter school petition pursuant to this part.

Education Code 47605.6

- (a) (1) In addition to the authority provided by Section 47605.5, a county board of education may also approve a petition for the operation of a charter school that operates at one or more sites within the geographic boundaries of the county and that provides instructional services that are not generally provided by a county office of education. A county board of education may approve a countywide charter only if it finds, in addition to the other requirements of this section, that the educational services to be provided by the charter school will offer services to a pupil population that will benefit from those services and that cannot be served as well by a charter school that operates in only one school district in the county. A petition for the establishment of a countywide charter school pursuant to this subdivision may be circulated throughout the county by any one or more persons seeking to establish the charter school.
- (b) No later than 60 days after receiving a petition, the county board of education shall hold a public hearing on the provisions of the charter, at which time the county board of education shall consider the level of support for the petition by teachers, parents or guardians, and the school districts where the charter school petitioner proposes to place the school facilities. Following review of the petition and the public hearing, the county board of education shall either grant or deny the charter within 90 days of receipt of the petition. However, this date may be extended for an additional 30 days if both parties agree to the extension. A county board of education may impose any additional requirements beyond those required by this section that it considers necessary for the sound operation of a countywide charter school. A county board of education may grant a charter for the operation of a school under this part only if the board is satisfied that granting the charter is consistent with sound educational practice and that the charter school has reasonable justification for why it could not be established by petition to a school district pursuant to Education Code Section 47605. The county board of education shall deny a countywide petition for approval if the board finds one or more of the following:
 - (1) The charter school presents an unsound educational program for the pupils to be enrolled in the charter school.
 - (2) The petitioners are demonstrably unlikely to successfully implement the program set forth in the petition.
 - (3) The petition does not contain the number of signatures required by subdivision (a).
 - (4) The petition does not contain an affirmation of each of the conditions described in subdivision (d).
 - (5) The petition does not contain reasonably comprehensive descriptions of all of the charter elements.
 - (6) A declaration of whether or not the charter school shall be deemed the exclusive public school employer of the employees of the charter school for purposes of the Educational Employment Relations Act (Chapter 10.7 (commencing with Section 3540) of Division 4 of Title 1 of the Government Code).
 - (7) Any other basis that the county board of education finds justifies the denial of the petition.

Charter Renewal

The terms of a charter and charter renewal are covered in Education Code 47607(b)-(c) and (e) and 47607.2. A charter may be initially granted for a period of up to five years, and may be renewed at the end of that term. Each renewal shall be for a period of up to five years and may be renewed at the end of that term. The California legislature has identified specific academic criteria that must be satisfied in order for a charter to be reviewed. These criteria are found in Education Code 47607 and 47607.2.

Education Code 47607

- (b) Renewals and material revisions of charters are governed by the standards and criteria described in Section 47605, and shall include, but not be limited to, a reasonably comprehensive description of any new requirement of charter schools enacted into law after the charter was originally granted or last renewed.
- (c) (1) As an additional criterion for determining whether to grant a charter renewal, the chartering authority shall consider the performance of the charter school on the state and local indicators included in the evaluation rubrics adopted pursuant to Section 52064.5.
 - (2) (A) The chartering authority shall not deny renewal for a charter school pursuant to this subdivision if either of the following apply for two consecutive years immediately preceding the renewal decision:
 - (i) The charter school has received the two highest performance levels schoolwide on all the state indicators included in the evaluation rubrics adopted pursuant to Section 52064.5 for which it receives performance levels.
 - (ii) For all measurements of academic performance, the charter school has received performance levels schoolwide that are the same or higher thanW the state average and, for a majority of subgroups performing statewide below the state average in each respective year, received performance levels that are higher than the state average.
 - (iii) Notwithstanding clauses (i) and (ii), a charter school eligible for technical assistance pursuant to Section 47607.3 shall not qualify for renewal under this paragraph.
 - (iv) A charter school that meets the criteria established by this paragraph and subdivision (a) of Section 47607.2 shall not qualify for treatment under this paragraph.
 - (B) The chartering authority that granted the charter may renew a charter pursuant to this paragraph for a period of between five and seven years:
 - (C) A charter that satisfies the criteria in subpargraph (A) shall only be required to update the petition to include a reasonably comprehensive description of any new requirement of charter schools enacted into law after the charter was originally granted or last renewed and as necessary to reflect the current program offered by the charter.
 - (3) For purposes of this section and Section 47607.2, "measurements of academic performance" means indicators included in the evaluation rubrics adopted pursuant to Section 52064.5 that are based on statewide assessments in the California Assessment of Student Performance and Progress system, or any successor system, the English Language Proficiency Assessments for California, or any successor system, and the college and career readiness indicator.
 - (4) For purposes of this section and Section 47607.2, "subgroup" means numerically significant pupil subgroups as defined in paragraph (1) of subdivision (a) of Section 52052.
 - (5) To qualify for renewal under clause (i) of subparagraph (A) of paragraph (2), subparagraph (A) of paragraph (1) of subdivision (a) of Section 47607.2, or paragraph (2) of subdivision (a) of Section 47607.2, the charter school shall have schoolwide performance levels on at least two measurements of academic performance per year in each of the two consecutive years immediately preceding the renewal decision. To qualify for renewal under clause (ii) of subparagraph (A) of paragraph (2), subparagraph (B) of paragraph (1) of subdivision (a) of Section 47607.2, the charter school shall have performance levels on at least two measurements of academic performance for at least two subgroups. A charter school without sufficient performance levels to meet these criteria shall be considered under subdivision (b) of Section 47607.2.
 - (6) For purposes of this section and Section 47607.2, if the dashboard indicators are not yet available for the most recently completed academic year before renewal, the chartering authority shall consider verifiable data provided by the charter school related to the dashboard indicators, such as data from the California Assessment of Student Performance and Progress, or any successor system, for the most recent academic year.
- (e) Notwithstanding subdivision (c) and subdivisions (a) and (b) of Section 47607.2, the chartering authority may deny renewal of a charter school upon finding that the school is demonstrably unlikely to successfully implement the program set forth in the petition due to substantial fiscal or governance factors or is no serving all the pupils who wish to attend as documented pursuant to subdivision (d). The chartering authority may deny renewal of a charter school under this subdivision only after it has provided at least 30 days' notice to the charter school of the alleged violation and provided the charter school with a reasonabe opportunity to cure the violation, including a corrective

action plan proposed by the charter school. The chartering authority may deny renewal only by making either of the following findings:

- 1. The corrective action proposed by the charter school has been unsuccessful.
- 2. The violations are sufficiently severe and pervasive as to render a corrective action plan unviable.

47607.2

- (a) (1) The chartering authority shall not renew a charter if either of the following apply for two consecutive years immediately preceding the renewal decision.
 - (A) The charter school has received the two lowest performance levels schoolwide on all the state indicators included in the evaluation rubrics adopted pusuant to Section 52064.5 for which it receives performance levels.
 - (B) For all measurements of academic performance, the charter school has received performance levels schoolwide that are lower than the state average and, for a majority of subgroups performing statewide below the state average and, for a majority of subgroups performing statewide below the state average in each respective year, received performance levels that are lower than the state average.
 - (3) The chartering authority shall consider the following factors, and may renew a charter that meets the criteria in paragraph (1) only upon making both of the following written factual findings, specific to the particular petition, setting forth specific facts to support findings:
 - (A) The charter school is taking meaningful steps to address the underlying cause or causes of low perfomance, and those steps are reflected, or will be reflected, in a written plan adopted by the governig body of the charter school.
 - (B) There is clear and convincing evidence showing either of the following:
 - (i) The school achieved measurable increases in academic achievemenent, as defined by at least one year's progress for each year in school.
 - (ii) Strong postsecondary outcomes, as defined by college enrollment, persistence, and completion rates equal to peers.
 - (4) Verified data, as decribed in subdivision (c), shall be considered by the chartering authority until June 30, 2025, for a charter school pursuant to this subdivision, operating on or before 2020, only for the school's next two subsequent renewals.
 - (5) For a charter renewed pursuant to this subdivision, the chartering authority may grant renewal for a period of two years.
- (b) (1) For charters which the paragraph (2) of subdivision (c) of Section 47607 and subdivision (a) of Section 47607.2 do not apply, the chartering authority shall consider the schoolwide performance and performance of all subgroups of pupils served by the charter school on the state indicators included in the evaluation rubrics adopted pursuant to Section 52064.5 and the performance of the charter school on the local indicators included in the evaluation rubrics adopted pursuant to Section 52064.5.
 - (2) The chartering authority shall provide greater weight to performance on measurements of academic performance in determining whether to grant a charter renewal.
 - (3) In addition to the state and local indicators, the chartering authority shall consider clear and convincing evidence showing either of the following:
 - (A) The school has achieved measurable increases in academic achievement, as defined by at least one year's progress for each year in school.
 - (B) Strong postsecondary outcomes, as defined by college enrollment, persistence, and completion rates equal to similar peers.
 - (6) The chartering authority may deny a charter renewal pursuant to this subdivision only upon making written findings, that the charter school has failed to meet or make sufficient progress towards meeting standards that provide a benefit to the pupils of the school, that closure of the charter school is in the best interest of pupils and, if applicable pursuant to paragraphs (2) and (3), that its decision provided greater weight to performance on measurements of academic performance.
 - (7) For a charter renewed pursuant to this subdivision, the chartering authority shall grant a renewal for a period of five years.

Acronyms

ADA Average Daily Attendance
API Academic Performance Index
ARUSD Alum Rock Union School District
AYP Adequate Yearly Progress
CAASPP California Assessment of Student Performance and Progress
COE County Office of Education
CDE California Department of Education
CMO Charter Management Organization
DCP Downtown College Preparatory
EC Education Code
EL English Learner
ELA English Language Arts
ELD English Language Development
ELL English Language Learners
ESUHSD East Side Union High School District
FRL Free and Reduced Lunch
IEP Individual Education Plan
GRAD Graduation
LASD Los Altos School District
MHUSD Morgan Hill Unified School District
MPESD Mt.Pleasant Elementary School District

MSD Moreland School District
KKindergarten
LCAP Local Control Accountability Plan
LCFF Local Control Funding Formula
LEA Local Educational Agency
OYA Opportunity Youth Academy
N/A Not Applicable
PERS Public Employee Retirement System
SBAC Smarter Balanced Assessment Consortium
SBE State Board of Education
SED Socioeconomically Disadvantaged
SELPA Special Education Local Plan Area
SCCBOE Santa Clara County Board of Education
SCCOE Santa Clara County Office of Education
SJUSD San José Unified School District
SPED Special Education
STRS State Teacher Retirement System
TK Transitional Kindergarten
UPA University Preparatory Academy

Informational Sources

The SCCOE Charter Schools Department references many information sources in creating the 2019-20 Annual Charter School Data Book. These sources (listed below) include charter schools self-reporting, individual charter school financial audits, government and educational sources, SCCOE Board meetings, and various websites.

Charter Schools (self-reporting as for February 1, 2020 and FY 2018-19 Financial Audits)

- ACE Empower Academy
- Alpha: Jose Hernandez
- Bullis Charter (North/South)
- Downtown College Prep Alum Rock (Middle/High)
- Discovery Charter I
- Discovery Charter II
- Opportunity Youth Academy
- Rocketship Academy Brilliant Minds
- Rocketship Alma Academy
- Rocketship Discovery Prep
- Rocketship Fuerza Community Prep
- Rocketship Los Sueños Academy
- Rocketship Mateo Sheedy Elementary
- Rocketship Rising Stars
- Rocketship Sí Se Puede Academy
- Summit Public School: Denali
- Summit Public School: Tahoma
- Sunrise Middle
- University Preparatory Academy Charter
- Voices College-Bound Language Academy at Morgan Hill
- Voices College-Bound Language Academy at Mt. Pleasant

Educational Sources (Not all sources offer public access)

- 2018-2019 Dataquest http://dq.cde.ca.gov/dataquest
- California Assessment of Students Performance and Progress (CAASPP) Results https://caaspp.cde.ca.gov/sb2019default
- California Department of Education (CDE https://cde.ca.gov
- California School Dash Board https://www.caschooldashboard.org/#/Home
- California Longitudinal Pupil Achievement Data System (CALPADS) - October 2, 2019 Fall Census Report
- El Dorado Charter Special Education Local Plan Area (SELPA) - Oct. 2, 2019 CALPADS Report
- Santa Clara County Office of Education Board Minutes https://go.boarddocs.com/ca/sccoe/Board.nsf/ Public
- Santa Clara County Office of Education Special Education Department- Oct. 2, 2019 CALPADS Report
- Santa Clara County Office of Education website https://www.sccoe.org
- Sonoma Charter Special Education Local Plan Area (SELPA) - Oct.2, 2019 CALPADS Report

Acknowledgements

The SCCOE Charter Schools Department is grateful for the contributions from the SCCOE authorized charter schools, SCCOE employees and the SCCBOE. Their assistance has made the 2019-20 Annual Charter Schools, Data Book possible. We would like to acknowledge their dedication to all Santa Clara County children and their education.

Special recognition goes to:

- Santa Clara County Board of Education
- Dr. Mary Ann Dewan, Superintendent of Schools
- Stephanie Gomez, SCCOE Director of Internal Business Services
- Shanny Yam, SCCOE Assistant Director of District Business Services
- SCCOE Business, Facilities & Operations Division
- SCCOE Media & Communications Department
- SCCOE Print Shop
- SCCOE Special Education Department

The Charter Schools Department is grateful to the SCCBOE authorized charter schools for their assistance in compiling the data and without whom this Book would not have been possible.

- ACE Empower Academy
- Alpha: Jose Hernandez
- Bullis Charter (North/South)
- Downtown College Prep Alum Rock (Middle/High)
- Discovery Charter I
- Discovery Charter II
- Opportunity Youth Academy
- Rocketship Academy Brilliant Minds
- Rocketship Alma Academy
- Rocketship Discovery Prep
- Rocketship Fuerza Community Prep
- Rocketship Los Sueños Academy
- Rocketship Mateo Sheedy Elementary
- Rocketship Rising Stars
- Rocketship Sí Se Puede Academy
- Summit Public School: Denali
- Summit Public School: Tahoma
- Sunrise Middle
- University Preparatory Academy Charter
- Voices College-Bound Language Academy at Morgan Hill
- Voices College-Bound Language Academy at Mt. Pleasant

2018-19 SCCOE Charter School Directory

ACE EMPOWER ACADEMY

625 South Sunset Avenue San José, CA 95116 Phone: 408-729-3920 Lisamarie Reid, Principal www.acecharter.org

ALPHA PUBLIC SCHOOLS: JOSÉ HERNÁNDEZ MIDDLE SCHOOL

1601 Cunningham Avenue San José, CA 95122 Phone: 408-780-1550 Dr. Rosie Carlson, Principal www.alphapublicschools.org

BULLIS CHARTER SCHOOL

North Campus 102 West Portola Avenue Los Altos, CA 94022

South Campus 1124 Covington Road Los Altos, CA 94022 Phone: 650-947-4100 Cynthia Brictson, Principal Brian Köhn, Interim Superintendent www.bullischarterschool.com

DISCOVERY CHARTER SCHOOL I

4021 Teale Avenue San José, CA 95117 Phone: 408-243-9800 Debby Perry, Superintendent/ Executive Director www.discoveryk8.org

DISCOVERY CHARTER SCHOOL II

762 Sunset Glen Drive San José, CA 95123 Phone: 408-300-1358 Miki Walker, Director Debby Perry, Executive Director www.discoveryk8.org

DOWNTOWN COLLEGE PREP (DCP) -ALUM ROCK

9-12 Building - Terri Furton, Principal 1776 Educational Park Drive, Building H (9-12 building) San José, CA 95122 Phone: 408-384-4554

6-8 Building - Leticia Villa-Gascon, Principal 2800 Ocala Road San José, CA 95148 Phone: 408-942-7000 www.dcp.org

OPPORTUNITY YOUTH ACADEMY (OYA)

OYA Sobrato 512 Valley Way Milpitas, CA 95035

OYA South County 7680 Monterey Road, Suite101 Gilroy, CA 95020

OYA The Hub 591 North King Road, Suite 1 San José, CA 95133

OYA Washington 921 S. First Street, Suite B San José, CA 95110

OYA ConXion 749 Story Road, Suite 10 San José, CA 95122

OYA Snell 3550 Snell Avenue San José, CA 95136 Director: Phil Morales http://www.sccoe.org/depts/students/oya

ROCKETSHIP ALMA ACADEMY

198 West Alma Avenue San José, CA 95110 Phone: 408-931-6838 Samantha Turner, Principal www.rsed.org/alma

ROCKETSHIP BRILLIANT MINDS

2962 Story Road San José, CA 95127 Phone: 408-708-5650 Stephanie Frenel, Principal www.rsed.org/brilliantminds

ROCKETSHIP DISCOVERY PREP

370 Wooster Avenue San José, CA 95116 Phone: 408-217-8951 Chaka Hajji, Principal www.rsed.org/discoveryprep

ROCKETSHIP FUERZA

70 South Jackson Avenue San José, CA 95116 Phone: 408-708-5744 Juan Mateos, Principal www.rsed.org/fuerza

ROCKETSHIP LOS SUEÑOS

331 South 34th Street San José, CA 95116 Phone: 408-684-4028 Gabriela Gordon, Principal www.rsed.org/lossuenos

ROCKETSHIP MATEO SHEEDY

788 Locust Street San José, CA 95110 Phone: 408-286-3330 Courtney English, Principal www.rsed.org/mateosheedy

ROCKETSHIP RISING STARS

3172 Senter Road San José, CA 95111 Eric Neumann, Principal www.rsed.org/risingstars

ROCKETSHIP SÍ SE PUEDE

2249 Dobern Avenue San José, CA 95116 Phone: 408-824-5180 Shivesh Puri, Principal www.rsed.org/sisepuede

SUMMIT PUBLIC SCHOOLS: DENALI

539 E Weddell Drive (6-8 Campus) Sunnyvale, CA 94085 Phone: 669-721-2646 Anica Bilisoly, Executive Director 195 Leota Ave. (9-12 Campus) Kevin Bock, Executive Director http://denali.summitps.org/

SUMMIT PUBLIC SCHOOLS: TAHOMA

285 Blossom Hill Road San José, CA 95123 Phone: 408-729-1981 Jonathan Stewart, Executive Director http://tahoma.summitps.org

SUNRISE MIDDLE SCHOOL

1149 East Julian Street, Building G San José, CA 95116 Phone: 408-659-4785 Teresa Robinson, Director www.sunrisemiddle.org

UNIVERSITY PREP ACADEMY

2315 Canoas Garden Avenue San José, CA 95125 Phone: 408-723-1839 David Porter, Executive Director www.upasv.org

VOICES COLLEGE-BOUND LANGUAGE ACADEMY AT MORGAN HILL

610 Jarvis Drive Morgan Hill, CA 95037 Phone: 408-791-1700 Juan Carlos Villaseñor, Principal http://voicesacademies.org

VOICES COLLEGE-BOUND LANGUAGE ACADEMY AT MT. PLEASANT

14271 Story Road San José, CA 95127 Phone: 408-571-6404 Maria Madrigal, Principal http://voicesacademies.org

Charter Schools Department

Michelle Johnson, Ed.D. Director

Vickie Teshin-Anderson Assistant Director

Shallu Sharma Financial Administrator

Justin Fallon Administrative Assistant IV



Santa Clara County Office of Education • 1290 Ridder Park Drive • San José, CA 95131-2304 Phone: (408) 453-6500 • www.sccoe.org