Local Control Accountability Plan and Annual Update (LCAP) Template

Addendum: General instructions & regulatory requirements.

Appendix A: Priorities 5 and 6 Rate Calculations

Appendix B: Guiding Questions: Use as prompts (not limits)

<u>California School Dashboard</u>: Essential data to support completion of this LCAP. Please analyze the LEA's full data set; specific links to the rubrics are also provided within the template.

LEA Name	Contact Name and Title	Email and Phone
Rocketship Discovery Prep	Chaka Hajji, Principal	chajji@rsed.org
		(408) 217-8951

2017-20 Plan Summary

The Story

Describe the students and community and how the LEA serves them.

Rocketship Discovery Prep opened in August 2011, the fifth Rocketship campus to open in San Jose. The campus serves TK-5 students. Approximately 82% of the students are socioeconomically disadvantaged, 52% are English learners, 80% are Hispanic/Latinx and 12% are Asian. The school was renewed for a five-year term during the 2015-16 school year. The principal, Chaka Hajji, will continue to lead the school in 2019-20.

Rocketship Discovery Prep operates a highly personalized educational model to serve the unique needs of our students. At Rocketship, personalized learning is about reaching each student with the right content at the right time using the right method of instruction. Our

teachers lead the learning process for every single student we serve in both whole group grade level instruction and differentiated instruction that meets students at their individual level. We use tutors and adaptive online learning programs to augment teacher led instruction and provide valuable time for students to practice new concepts and develop the mastery they need to advance. Given the majority FRL and EL population, Rocketship Discovery Prep's instructional program is built around ELD principles and recognizes incoming students may be several grade levels behind. As a result, all teachers are trained in Guided Language Acquisition Design, small group instruction and differentiation to meet the needs of all students in their classrooms.

Rocketship Discovery Prep also operates under the principles that excellent teachers and leaders create transformational schools and engaged parents are essential in eliminating the achievement gap. To these ends, Rocketship invests deeply in training and development to ensure teachers and leaders have a profound impact on students and communities and Rocketship parents are actively engaged in our schools, from reading in the classroom to chaperoning field trips. We also develop parent leaders in our schools and communities to become powerful advocates for their children. More details regarding how we implement personalized learning, teacher development and parent engagement follow.

All Rocketship campuses share four core values-- respect, responsibility, empathy and persistence—and develop a fifth core value as a community. At RDP this fifth core value is creative expression. The RDP community believes that teaching students creative forms of expressing themselves can have a profound impact on students' social, emotional and academic development. As a result, the campus places emphasis on early exposure to visual art, musical foundations, and basic dance movements to help shape children's values, perspectives, and understandings of themselves and the diversity of varied expression in the world around them.

LCAP Highlights

Identify and briefly summarize the key features of this year's LCAP.

We are excited about the growth of our reading program, Los Dichos, that provides the opportunity for parents to come read a story to a classroom and engage students in a hands-on activity. It occurs 6 times per year and we doubled parent participation from an average of 30 parents to about 65 this year.

We are also excited about the effectiveness of our Learning Lab pilot this year where we incorporated an advisory model. This model has given students the opportunity to learn how to talk through their feelings and develop critical relational and problem-solving skills. This process has surfaced greater understanding of our students' needs in the social emotional area. We are looking forward to continue to refine this model next year.

Review of Performance

Based on a review of performance on the state indicators and local performance indicators included in the California School Dashboard, progress toward LCAP goals, local self-assessment tools, stakeholder input, or other information, what progress is the LEA most proud of and how does the LEA plan to maintain or build upon that success? This may include identifying any specific examples of how past increases or improvements in services for low-income students, English learners, and foster youth have led to improved performance for these students.

Greatest Progress

We are proud of our increased Math achievement on the 2018 CAASPP assessment, achieving a level green (4). We attribute this to the progress we have made in prioritizing small group instruction using 90-minute math blocks focusing on number stories that allow students to discuss, debate, and develop multiple solutions to rigorous problems. We have been able retain our Math teachers and increase the collaboration between the Math and STEM teachers through the focus on number stories.

We reduced our suspension rate, achieving a level green (4) with the practices of our Positive Behavior Intervention and Supports (PBIS) Committee including improved data collection and response to the data. We have started implementing community meetings and restorative justice circles to respond to issues and make decisions.

Referring to the California School Dashboard, identify any state indicator or local performance indicator for which overall performance was in the "Red" or "Orange" performance category or where the LEA received a "Not Met" or "Not Met for Two or More Years" rating. Additionally, identify any areas that the LEA has determined need significant improvement based on review of local performance indicators or other local indicators. What steps is the LEA planning to take to address these areas with the greatest need for improvement?

Greatest Needs

The greatest need at Rocketship Discovery Prep is ELA performance, which is at the orange (2) level. We have prioritized reading on grade level and using quality formative and summative assessment data to drive instruction. We began a partnership with Lavinia to elevate student comprehension of grade level material and also their ability to apply through discussion, debate, and writing. We have pushed rigor in the building and driven leader, teacher, and student growth. We are excited to continue with year two of the Lavinia work with plans to incorporate more lower grade students in the guided reading practices, as well as invest our parents in the reading data and the student goals and achievement

Another need is to reduce our Chronic Absenteeism rate, which is at the orange (2) level overall, with 15.7%. Our office manager proactively communicates with parents of students at risk of chronic absenteeism. Our summer orientation will include a session on the importance of attendance using data and research that demonstrates how regular school attendance impacts students' long-term academic outcomes. We also plan to clarify our guidelines on when students should stay home from school due to illness.

Referring to the California School Dashboard, identify any state indicator for which performance for any student group was two or more performance levels below the "all student" performance. What steps is the LEA planning to take to address these performance gaps?

Performance Gaps

In Suspension rate, there is a gap between Asian students (orange) and Students with Disabilities (orange) and overall students (green). We are addressing this student need with implementation of Positive Behavior Intervention and Supports (PBIS) and use of the Kimochi curriculum in the lower grades and the "Ruler" approach in the upper grades. We also hired a half-time social worker to ensure our students get the support they need.

Comprehensive Support and Improvement

An LEA with a school or schools identified for comprehensive support and improvement (CSI) under the Every Student Succeeds Act must respond to the following prompts.

Schools Identified

Identify the schools within the LEA that have been identified for CSI.

School not identified for CSI

Support for Identified Schools

Describe how the LEA supported the identified schools in developing CSI plans that included a school-level needs assessment, evidence-based interventions, and the identification of any resource inequities to be addressed through the implementation of the CSI plan.

Not applicable

Monitoring and Evaluating Effectiveness

Describe how the LEA will monitor and evaluate the implementation and effectiveness of the CSI plan to support student and school improvement.

Not applicable

Annual Update

LCAP Year Reviewed: 2018-19

Complete a copy of the following table for each of the LEA's goals from the prior year LCAP. Duplicate the table as needed.

Goal 1

Improve Rocketeers' proficiency in key content areas, overall and for key subgroups

State and/or Local Priorities addressed by this goal:

State Priorities: 2, 4, 8

Local Priorities:

Annual Measurable Outcomes

Expected Actual

Lxpected	Au	luai
English Learner Progress Indicator	2017-18 ELPAC scoring 3 or 4: 74%	
Increase to 60%	2018-19 ELPAC scoring 3 or 4: [Data not available yet
ELA Indicator 2017-18 SBAC ELA % Mee		or Exceeding Standard
	All Students	
	Economically Disadvantaged	43%
	English Learners	28%
	Students with Disabilities	0%
Math Indicator 2017-18 SBAC Math % Meeting or Exceeding Standard		or Exceeding Standard
	All Students	57%
	Economically Disadvantaged	54%
	English Learners	39%


Actions / Services

Duplicate the Actions/Services from the prior year LCAP and complete a copy of the following table for each. Duplicate the table as needed.


I Charles Command	Actions/Services	Expenditures	Expenditures
common Core-aligned instruction & materials and liter students. 1. The Rocketship Discovery Prep curriculum of lows the California adoption of the Common ore State Standards ("CCSS") for the subject reas of: English/Language Arts (includes Vriting), and Mathematics, as well as the state candards for Social Studies, Art and Music and ne Next Generation Science Standards. 1. The Rocketship Discovery Prep curriculum of literation of the Common ore State Standards ("CCSS") for the subject reas of: English/Language Arts (includes Vriting), and Mathematics, as well as the state earth so aligned encomp the NGS earth so aligned. 1. The Rocketship Discovery Prep curriculues and literation our so aligning encomp the NGS earth so aligned encomp the NGS earth so al	chip Discovery Prep used Core fum budget to bolster math curriculum fuls, socio-emotional Kimochi materials, racy resources. These benefit all res, including EL and those in Special con because of the inclusion model run chools. Additionally, we continued resour science curriculum with NGSS and ress the three Disciplinary Core Ideas of ress: physical sciences, life sciences, and rese. We also administered NGSS- unit assessments. Regrated science instruction throughout mediums so that skills that can be to subject matter at any time (i.e. reg observations, reading maps, using res). By teaching these core subjects in modalities, we're helping all students, reg special education and English s master the concepts via the method repond to best. Social Studies is also red into humanities blocks. All students red to social studies concepts, really by working to master non-fiction	Core Curriculum: \$12,000 LCFF Base (4100) Books: \$26,400 LCFF Base (4210)	Core Curriculum: \$6,559 LCFF Base (4100) Books: \$18,402 LCFF Base (4210)

Action 2 Planned Actual Budgeted Estimated Actual Actions/Services Actions/Services Expenditures Expenditures

Planned Actions/Services	Actual Actions/Services	Budgeted Expenditures	Estimated Actual Expenditures
EL, Low Income Students Served Personalized Learning	Personalized Learning is one area that is continually improving and evolving at RDP. As we continue to further integrate technology into the classroom, it is allowing our teachers more time to work in small groups. This	OLPs: \$35,000 LCFF S+C (4411)	OLPs: \$34,023 LCFF S+C (4411)
A-2. RDP's key instructional practices include personalization, blended learning, data-driven instruction, Response to Intervention and teacher specialization. The specific investments for RtI include RtI curriculum and tutors. This personalized instruction occurs in the learning lab, making investments in Learning Lab Materials and Leveled Libraries important so that each student has the materials to receive instruction at his or her level. In addition, our adaptive Online Learning	benefits our ELs and students in Special Education that benefit the most from 1:1 and small group instruction. We also continued to refine our approach to OLPs this year, by adding Lexia and Lightsail in literacy and Reflex and Freckle in STEM. We also focused on better integration of online curriculum in the Humanities and STEM classrooms by training our teachers to have a deeper understanding of the programs and offering incentives and celebrations for students.	Chromebooks: \$22,167 LCFF S+C (4421) Learning Lab Materials: \$5,000 LCFF S+C (4390)	Chromebooks: \$14,999 LCFF S+C (4421) Learning Lab Materials: \$4,233 LCFF S+C (4390)
Programs (OLPs) are able to adapt to each student's level, ensuring that all aspects of our instructional program are appropriately.	We also piloted a Learning Lab program. The Learning Lab prioritized social emotional learning, technology skills, and incorporation	Leveled Libraries: \$9,600 LCFF S+C	Leveled Libraries: \$9,962 LCFF S+C



Planned Actions/Services	Actual Actions/Services	Budgeted Expenditures	Estimated Actual Expenditures
Students with Disabilities Served	Our ISE team supported our students in Special Education through each of the methods listed to the left. We also provided	Special Education Supports:	Special Education Supports:
Special Education supports	additional training for General Education and Special Education teachers in co-planning and	\$9.172 State Special Education	\$7,931 State Special Education
	Special Education teachers in co-planning and	funding	funding



throughout the school year.

Planned	Actual	Budgeted	Estimated Actual
Actions/Services	Actions/Services	Expenditures	Expenditures
GLAD Training A-4. Our goal is to help our EL students make rapid progress out of levels 1 and 2 and into levels 3 and higher on the CELDT Assessment. We believe that the most effective instructional approach for a school with a high EL population is to embed ELD principles in all aspects of the curriculum and to teach explicit ELD during a portion of the day. To embed ELD principles across all subjects, we work with Project GLAD (Guided Language Acquisition Design) to teach our teachers methods to provide additional instructional support to EL students. Our explicit ELD will focus on developing oral language, grammatical constructs and academic vocabulary in English. This period will take place during the Humanities block when EL students may be leveled by English fluency and provided with explicit ELD instruction. In the Rtl tutoring program, ELs who are not making Significant Gains may receive Literacy instruction as well as ELD as appropriate. Special Education students who are also ELs may have a particularly challenging time acquiring English language. In these cases, we provide Tier II and Tier III tutoring in small group or 1:1 settings. Additionally, we also provide ongoing professional development to our literacy teachers to help them with EL instruction	We held ongoing PD sessions throughout the year to help Literacy teachers master ELD and GLAD strategies. We continued to partner with Project GLAD to ensure all teachers are trained on the GLAD strategies for ELD instruction and are familiar with the new ELD framework developed by the CDE. All new teachers received GLAD training at the beginning of the year, with returning teachers getting a refresher course. GLAD strategies are imbedded in all of our instruction, including STEM, so that students are practicing English skills in all areas of the school day. In Spring of 2018, we partnered with GLAD to rewrite the curriculum for English Language Learners. In 18-19, we implemented this curriculum in order to provide greater accessibility to content for our English Language Learners and all students in Humanities and STEM. We also restructured our network-wide ELL training of teachers to offer two sessions to all teachers and greater differentiation for newer teachers in the Spring to support completion of the GLAD certificate. Our school engaged in one week of on-site coaching on the implementation of ELD strategies. GLAD supported the implementation of Integrated ELD throughout the school day and Designated ELD support in the Humanities block to serve English Language Learners specifically.	GLAD Training: \$15,550 Title III (5804)	GLAD Training: \$28,160 Title III (5804)

Planned	Actual	Budgeted	Estimated Actual Expenditures
Actions/Services	Actions/Services	Expenditures	
EL, Low Income Students Served Love of Reading Campaign Rocketship Discovery Prep will implement a love of reading campaign to increase student participation in reading, with the hope of improving ELA scores. This will include working with our humanities teachers on modeling reading as an everyday activity.	With Love of Reading Campaign successfully established in 17-18, we moved to focus on greater rigor in reading this year by encouraging students to select and engage with challenging texts.	Non-Instructional Materials: \$5,000 LCFF S+C (5803)	Non-Instructional Materials: \$5,877 LCFF S+C (5803)

Analysis

Complete a copy of the following table for each of the LEA's goals from the prior year LCAP. Duplicate the table as needed. Use actual annual measurable outcome data, including performance data from the LCFF Evaluation Rubrics, as applicable.

Describe the overall implementation of the actions/services to achieve the articulated goal.

Each of the action items for this goal is embedded into our Rocketship model, giving these action items the support of school teams and the network support team to help guide high-level thinking, with support and ongoing professional development throughout the school year to ensure it is being implemented with fidelity.

Describe the overall effectiveness of the actions/services to achieve the articulated goal as measured by the LEA.

While SBAC and other state testing data is not yet available, Rocketship uses a cadre of internal assessments to track student progress throughout the year. On NWEA MAP, students at RDP are on track for 1.27 years of growth in math and 1.15 years of growth in reading. This is a slight improvement over last year in both subjects, when students averaged 1.20 years of growth in math and 1.11 years in reading. We don't yet have data on EL progress for the year, but hope that our ELPAC Summative and reclassification results mirror the upward trend we've seen in previous years.

Explain material differences between Budgeted Expenditures and Estimated Actual Expenditures.

The material differences in spending for this goal are due to changes made in the budget development cycle and did not impede the implementation of the actions and services.

Describe any changes made to this goal, expected outcomes, metrics, or actions and services to achieve this goal as a result of this analysis and analysis of the LCFF Evaluation Rubrics, as applicable. Identify where those changes can be found in the LCAP.

To stay in line with adjustments to the English Learner Progress Indicator (ELPI), we've updated our measurable outcomes for our English learners to include performance on the ELPAC as well as reclassification rate.

We have also added subgroup measures to our Smarter Balanced metrics for ELA and math to help us better determine the impact of our action/services on each student group.

Goal 2

Rocketeers will have access to Common Core standards-aligned curriculum across a broad array of content areas taught by appropriately assigned, highly qualified teachers

State and/or Local Priorities addressed by this goal:

State Priorities: 1, 2, 4

Local Priorities:

Annual Measurable Outcomes

Expected Actual

School provides standards-aligned instructional materials

Met

Met

School provides standards-aligned professional development	Met
Met	
100% of full-time teachers have appropriate credentials	2018-19 full-time teachers with appropriate credentials:
Met – 100%	10 teachers with full credential, 9 without, 0 misassignments

Actions / Services


Principals at each school facilitate and organize

Duplicate the Actions/Services from the prior year LCAP and complete a copy of the following table for each. Duplicate the table as needed.

Action 1

Planned	Actual	Budgeted	Estimated Actual
Actions/Services	Actions/Services	Expenditures	Expenditures
Professional Development B-1. Summer PD Each summer, RDP hosts an intensive three week summer training for all teachers that emphasizes foundational knowledge in culture and classroom. We provide training in classroom management and effective planning, including daily lessons, units, and yearlong plans. We also introduce foundational components of the Rocketship program, including the use of data, instructional techniques, and the scope and sequence of curricula. Sessions are differentiated by subject and grade and focus on skill-building to maximize teacher time. Thursday PD Rocketship schools dedicate at least 200 hours throughout the school year for staff PD. We dismiss students two and a half hours early one day a week to allow for an afternoon of	B-1. Summer PD Last summer, Rocketship Discovery Prep hosted an intensive three-week summer training for all teachers that emphasized foundational knowledge in culture and classroom. We provided training in classroom management and effective planning, including daily lessons, units, and yearlong plans. We also introduced foundational components of the Rocketship program, including the use of data, instructional techniques, and the scope and sequence of curricula. Sessions were differentiated by subject and grade and focus on skill-building to maximize teacher time. School leaders also engaged in two weeks of summer p.d. and one week of spring p.d, plus a yearlong leadership development program for assistant principals through Relay Leverage Leadership Institute. Some examples of Summer PD sessions include: GLAD Training Home Visits Assessment Suite Overview Systems and Routines Practice with content in Humanities and STEM blocks	Summer PD: \$114,787 LCFF S+C (1301) Thursday PD: \$69,534 LCFF S+C (1101) PD Fund: \$15,000 LCFF S+C (5804)	Summer PD: \$77,447 LCFF S+C (1301) Thursday PD: \$46,915 LCFF S+C (1101) PD Fund: \$5,000 LCFF S+C (5804)

throughout the school year for staff PD. We



Planned Actions/Services	Actual Actions/Services	Budgeted Expenditures	Estimated Actual Expenditures
All Students Served	In compliance with state law, students took all	Assessments: \$25,649	Assessments: \$17,024
	of the required state assessments. Additionally, as mentioned above, we have a	LCFF S+C	LCFF S+C
Assessments	cadre of internal assessments, and we did in	(4414)	(4414)

RDP held five Data Days this year. During Data Days, School Leaders and NeST staff helped teachers analyze their students' assessment data to identify areas of individual weakness and common trends. From there, teachers monthly interim assessments, the teachers, Assistant Principal, and Principal at RDP will have a full day analyzing interim assessment RDP held five Data Days this year. During Data Days: \$44,149 LCFF S+C (1101, 1301) (1101, 1301)	Planned Actions/Services	Actual Actions/Services	Budgeted Expenditures	Estimated Actual Expenditures
teacher identifies overall positive trends of the entire class and challenges as well. Learning how to better utilize data enables teachers to improve instructional practices and better serve all students.	Data Days B-3. Following administration of these bimonthly interim assessments, the teachers, Assistant Principal, and Principal at RDP will have a full day analyzing interim assessment data. As a key component of these data days, a teacher identifies overall positive trends of the entire class and challenges as well. Learning how to better utilize data enables teachers to improve instructional practices and better serve	RDP held five Data Days this year. During Data Days, School Leaders and NeST staff helped teachers analyze their students' assessment data to identify areas of individual weakness and common trends. From there, teachers revised lesson plans to target the areas of weakness. Teachers also rehearsed lessons	Data Days: \$44,149 LCFF S+C	Data Days: \$29,787 LCFF S+C

Planned Actions/Services	Actual Actions/Services	Budgeted Expenditures	Estimated Actual Expenditures
EL, Low Income Students Served	Coaching is a fundamental piece of	Coaching: \$229,688	Coaching: \$73,041
	Rocketship's instructional model, and, as such, is the main activity for Assistant Principals and	LCFF S+C	LCFF S+C
Coaching	Principals. As planned, each School Leader was	(1301)	(1301)
B-4. The foundational piece of our ongoing staff	paired with a teacher, and they observed in		
development is customized, targeted one-on-	class and offered feedback both in real time		
one coaching provided by Assistant Principals	and during weekly 1:1 coaching sessions. This		
or Principals to teachers. RDP teachers receive	continues to be a cornerstone of Rocketship's		
ongoing coaching and support from the	teacher development.		
Assistant Principal or Principal responsible for			
their grade level. This typically includes about			
three hours per week of support for our newest			
teachers or others who need extra support.			
This helps teachers better instruct all students,			
including ELs and Special Education students.			

Action 5

credential status. RDP partners with the Reach

Institute for credentialing teachers

Planned Actions/Services	Actual Actions/Services	Budgeted Expenditures	Estimated Actual Expenditures
Teacher Credentialing B-5. 100% of core teachers will be appropriately assigned and hold a valid CA Teaching Credential with appropriate English learner authorization as defined by the CA Commission on Teaching Credentialing. All core teacher candidates screened for employment will hold valid CA Teaching Credential with appropriate English learner authorization; RSED Human	100% of core teachers are in compliance with California Credential requirements. Two teachers are enrolled in Reach's Intern Credential program and are on track to obtaining their Preliminary Credential in June 2019.	\$26,000 Title II & Educator Effectiveness Grant (5833)	\$34,587 Title II & Educator Effectiveness Grant (5833)
Resources will annually review assignment and			



Analysis

Complete a copy of the following table for each of the LEA's goals from the prior year LCAP. Duplicate the table as needed. Use actual annual measurable outcome data, including performance data from the LCFF Evaluation Rubrics, as applicable.

Describe the overall implementation of the actions/services to achieve the articulated goal.

Rocketship deeply values our teacher development, and the action items related to this goal demonstrate the seriousness of which we approach ensuring that our students are being taught by high-level instructors. We've been continuing to implement initiatives from last year to ensure that we meet each of these goals, most notable credentialing for this year. As explained above, our program that was implemented last year ensured that our teachers understand the requirements for credentialing and added staffing to further support teachers to meet the goal of 100% compliance with California Credential requirements.

Describe the overall effectiveness of the actions/services to achieve the articulated goal as measured by the LEA.

Rocketship's implemented initiatives from last year ensured that we met our goal of 100% credentialed teachers. We also met our goals around providing standards-aligned materials and providing standards-aligned professional development.

Explain material differences between Budgeted Expenditures and Estimated Actual Expenditures.

The material differences in spending for this goal are due to changes made in the budget development cycle and did not impede the implementation of the actions and services.

Describe any changes made to this goal, expected outcomes, metrics, or actions and services to achieve this goal as a result of this analysis and analysis of the LCFF Evaluation Rubrics, as applicable. Identify where those changes can be found in the LCAP.

No changes planned

Goal 3

School environment will be safe and welcoming for all students.

State and/or Local Priorities addressed by this goal:

State Priorities: 1, 6

Local Priorities:

Annual Measurable Outcomes

Expected Actual

<u>'</u>	
3 rd -5 th grade students believe school is a safe environment to learn	Student survey – Believe school is safe environment to learn: 67%
Increase to 75%	
Parents believe school is safe	Parent survey – Believe school is safe: 81%
Maintain above 85%	

Actions / Services

Duplicate the Actions/Services from the prior year LCAP and complete a copy of the following table for each. Duplicate the table as needed.

BOM C-1. Rocketship Discovery Prep employs a Business Operations Manager to manage support staff and oversee the daily operations of the school including the school breakfast and lunch program, arrival and dismissal, and the safety and cleanliness of all common spaces. Our BOM continues to be an integral part of the tam to coordinate daily operations, student safety and maintaining facilities. This year we shifted the structure as planned so that the principal manages the BOM instead of a regional director. In addition to having a principal as manager, the BOM now has additional coaching from a regional director. Business Operations Manager (BOM): \$103,125 LCFF S+C (2301) (2301)	Planned Actions/Services	Actual Actions/Services	Budgeted Expenditures	Estimated Actual Expenditures
This position is critical to meeting RDP's and the state's goals for student safety and maintaining facilities. Next year, our BOM will report directly to their principal instead of a NeST manager. We hope this integrates the BOM and	BOM C-1. Rocketship Discovery Prep employs a Business Operations Manager to manage support staff and oversee the daily operations of the school including the school breakfast and lunch program, arrival and dismissal, and the safety and cleanliness of all common spaces. This position is critical to meeting RDP's and th state's goals for student safety and maintaining facilities. Next year, our BOM will report directly to their principal instead of a NeST	Our BOM continues to be an integral part of the team to coordinate daily operations, student safety and maintaining facilities. This year we shifted the structure as planned so that the principal manages the BOM instead of a regional director. In addition to having a principal as manager, the BOM now has additional coaching from a regional director.	Business Operations Manager (BOM): \$103,125 LCFF S+C	Business Operations Manager (BOM): \$108,652 LCFF S+C

Planned	Actual	Budgeted	Estimated Actual Expenditures
Actions/Services	Actions/Services	Expenditures	
School Maintenance C-2. We ensure that school facilities are in good repair through preventative maintenance. This includes annual inspections aligned with state Office of Public School Construction Facilities Inspection tool. As a result, we invest in necessary repairs and upgrades to ensure the school is a safe and welcoming environment for students, families and staff. Rocketship Discovery Prep will invest in new furniture to replace aging furniture items. This contributes to a feeling of safety in the classroom.	We continued to maintain our campus throughout the year. There were 3-4 facilities walkthroughs this year conducted by the BOM and the network operations team, during which the school was reviewed for potential items out of compliance with state standards. Additionally, we utilized a portal for BOMs and other school staff to submit maintenance requests. Rocketship employs a handyman to help solve these small repairs. As planned, Rocketship invested in new furniture as needed in order to replace aging furniture items. Teachers were given the stipends as planned for purchase of materials for outfitting and decorating their classrooms.	Building repairs: \$62,120 LCFF Base (5601) Furniture: \$9,120 LCFF Base (4430) Teacher room: \$12,000 LCFF Base (4330)	Building repairs: \$18,279 LCFF Base (5601) Furniture: \$8,803 LCFF Base (4430) Teacher room: \$12,160 LCFF Base (4330)

Teachers will be given a stipend for purchases

Planned	Actual	Budgeted	Estimated Actual
Actions/Services	Actions/Services	Expenditures	Expenditures
Custodial Services + Supplies C-3. In order to provide a safe and clean environment in which teachers can focus on teaching, students can focus on learning, and school leaders can focus on leading, we employ a custodial team to ensure the daily upkeep of the campus and to identify any safety concerns or necessary repairs of the building.	Custodial services occurred once a day, with two deep cleans throughout the school year (usually during winter and spring break). This year, Rocketship contracted with a custodial company to help get better pricing and create more consistent service.	Custodial Services + Supplies: \$73,399 LCFF Base (5821)	Custodial Services + Supplies: \$87,459 LCFF Base (5821)

Planned Actions/Services	Actual Actions/Services	Budgeted Expenditures	Estimated Actual Expenditures	
EL, Low Income Students Served	This year we began using the term of Operations	Support Staff: \$151,079	Support Staff: \$106,738	
	Specialists instead of Support Staff in order to better capture the role. Operations Specialists	LCFF S+C	LCFF S+C	
Support Staff	remain a critical investment providing the	(2201)	(2201)	
C-5. In order to continue to strengthen our	necessary staffing for our universal breakfast program, lunch, arrival and dismissal. Operations			
systems and operations we invest in staff to support daily transition points such as arrival,	Specialists are our families' daily touchpoint with			
dismissal, lunch and recess. These transitions	the school, providing support during arrival and dismissal and are a key aspect of school safety and			
represent a significant percentage of behavior	parent satisfaction. Our Network and BOM teams			
issues on campus. By employing support staff	completed meal service walk-throughs this winter to help Operations Specialists better support our			
during these transitions, the school will ensure that students are provided with a safe and	National School Lunch and Universal Breakfast			
welcoming environment throughout the day.	Programs in a compliant, efficient manner that			
Students with behavior support needs will	increases enjoyment for students.			
benefit from calmer and quieter transitions and	Operations Specialists continued their essential			

Planned	Actual	Budgeted	Estimated Actual
Actions/Services	Actions/Services	Expenditures	Expenditures
Police Partnership The BOM connected with the San Jose police department to train teacher and working on a protocol for lockdowns. The police department also helped communicate these important issues to families and will observe the next lockdown drill.	The school strengthened its partnership with local law enforcement by sending a staff member to attend a lockdown training. The school also connected to a School Liaison officer to arrange for additional future training.	Police Partnership: \$5,000 LCFF S+C (5823)	Police Partnership: \$2,175 LCFF S+C (5823)

Analysis

Complete a copy of the following table for each of the LEA's goals from the prior year LCAP. Duplicate the table as needed. Use actual annual measurable outcome data, including performance data from the LCFF Evaluation Rubrics, as applicable.

Describe the overall implementation of the actions/services to achieve the articulated goal.

We implemented the actions for Goal 3 as planned. Creating a safe environment for our students is one of our top priorities. Our BOM oversees facility and safety issues on the ground, with support from our network operations team. Having better support structures in place has allowed us to make progress in these areas. Having a solid operations leader on campus is a huge priority for our school, and creating a safe environment would not be possible without these systems.

Describe the overall effectiveness of the actions/services to achieve the articulated goal as measured by the LEA.

Creating a safe environment for our students is one of our top priorities. This year, 67% of students responded that they believe the school is a safe place to learn, compared to 65% last year; this is an increase of 2% from last year. When parents were surveyed in regards to safety, 81% believe our school is a safe place for their children, which is an increase of 5% over last year's score of 76%. RDP will continue to make improvements to ensure our students and parents have a healthy, safe, and supportive environment that enables their child to succeed and achieve greatness because the sky's the limit for our Rocketeers.

Explain material differences between Budgeted Expenditures and Estimated Actual Expenditures.

The material differences in spending for this goal are due to changes made in the budget development cycle and did not impede the implementation of the actions and services.

Describe any changes made to this goal, expected outcomes, metrics, or actions and services to achieve this goal as a result of this analysis and analysis of the LCFF Evaluation Rubrics, as applicable. Identify where those changes can be found in the LCAP.

Last year, we made it a goal to find and centralize our custodial efforts. However, we've been unable to find an adequate provider who can serve all Rocketship schools, so now the schools have autonomy to hire who they'd like.

Goal 4

Rocketship students will become self-motivated, competent, and lifelong learners and will develop a deep love of learning.

State and/or Local Priorities addressed by this goal:

State Priorities: 5, 6, 7, 8

Local Priorities:

Annual Measurable Outcomes

Expected Actual

Chronic Absenteeism	Chronic Absence Rate		
Below 10%		2017-18 Actual	2018-19 Estimate
	All Students	16%	15.3%
	SED	17%	
	EL	13%	
ADA	Attendance Rate		
Maintain above 95%		2017-18 Actual	2018-19 Estimate
	All Students	94.4%	94.6%

Actions / Services

Duplicate the Actions/Services from the prior year LCAP and complete a copy of the following table for each. Duplicate the table as needed.


Action 1

Planned	Actual	Budgeted	Estimated Actual
Actions/Services	Actions/Services	Expenditures	Expenditures
Enrichment D-1. Enrichment is a critical component of a students' education at Rocketship. In addition to aligning with CCSS standards, time spent in the Enrichment Center provides students with fun and engaging activities that increase their focus and commitment during core instruction. The Enrichment Center Coordinators provide	Rocketship Discovery Prep offered science, physical education and art enrichment options. Physical Education included both sports and fitness aspects of PE.	Enrichment Coordinators: \$133,200 LCFF S+C (2201)	Enrichment Coordinators: \$194,678 LCFF S+C (2201)

students with the opportunity to engage in physical education, art, and other interests. The

Planned	Actual	Budgeted	Estimated Actual Expenditures
Actions/Services	Actions/Services	Expenditures	
Field Trips D-2. Field Trips provide an important opportunity to both deepen students' learning and increase engagement. Many of the field trips taken are science and/or social studies related, enabling teachers to integrate the learning into their thematic units back in the classroom. In addition, parents often attend field trips with their students, thereby increasing parental engagement as well. The cornerstone of our field trip experience is Fifth Grade Camp. Each year, Rocketship 5th graders goes to Groveland, CA for one week of hiking, science lessons, outdoor exploration and camp fun. For many Rocketeers, this is one of their first experiences leaving home.	Each grade took a field trip together. Throughout the school year, field trips were planned to provide opportunities for students to apply the knowledge/skills they learned in the classroom. Examples of the field trips planned were visits to the Tech Museum, Children's Discovery Museum, Oakland Zoo, Cal Academy, Gilroy Gardens, NASA, Alum Rock Park and the Local library. In addition to this, our fourth graders attended a 3-day overnight outdoor education trip and fifth graders took part in a week long overnight outdoor education trip. For many of our students, this trip is often the first time they spend significant time away from their homes, preparing them for success in middle school.	Field Trips: \$38,500 LCFF S+C (5860)	Field Trips: \$33,749 LCFF S+C (5860)

Planned Actions/Services	Actual Actions/Services	Budgeted Expenditures	Estimated Actual Expenditures
EL, Low Income Students Served	Social emotional learning (SEL) has been an	Instructional Supplies:	Instructional Supplies:
	increasingly large focus, as well as student	\$5,370	\$9,990
Social Emotional Learning	safety. We know that feeling safe can have multiple meaning, which often extend beyond	LCFF S+C	LCFF S+C



Complete a copy of the following table for each of the LEA's goals from the prior year LCAP. Duplicate the table as needed. Use actual annual measurable outcome data, including performance data from the LCFF Evaluation Rubrics, as applicable.

Describe the overall implementation of the actions/services to achieve the articulated goal.

Ensuring that our students and staff enjoy their day-to-day school experience is a large priority for us, and we continued to fully implement our actions and services in support of enrichment, field trips, social emotional learning, and attendance as planned. Enrichment and social emotional learning are built into each child's day, incentives are provided in support of attendance, and field trips bring learning to life for our students.

Describe the overall effectiveness of the actions/services to achieve the articulated goal as measured by the LEA.

Our suspension rate remained at 2% again this year. Our school ADA has increased slightly from 94.4% to 94.6% but our chronic absenteeism decreased from 16% to 15.1%. There is still a significant need for improvement and identification of attendance problems early so applicable support services and interventions can occur to combat chronic absenteeism.

Explain material differences between Budgeted Expenditures and Estimated Actual Expenditures.

The material differences in spending for this goal are due to changes made in the budget development cycle and did not impede the implementation of the actions and services.

Describe any changes made to this goal, expected outcomes, metrics, or actions and services to achieve this goal as a result of this analysis and analysis of the LCFF Evaluation Rubrics, as applicable. Identify where those changes can be found in the LCAP.

In addition to measures for chronic absenteeism and attendance rate (ADA), we have added suspension and expulsion rates to our measurable outcomes for next year. We will be reporting chronic absenteeism, suspension and expulsion rates by subgroup as well to help us better determine the impact of our action/services on each student group.

Goal 5

Rocketship parents are engaged in their students' education.

State and/or Local Priorities addressed by this goal:

State Priorities: 3, 5, 8

Local Priorities:

Annual Measurable Outcomes

Expected Actual

Percentage of parents attending an average of at least one school event per month	Parents attending one school event per month:57%
Maintain above 35%	
Parents are satisfied overall with their school	Parent survey – Satisfied overall with school: 83%
Maintain above 85%	

Actions / Services

Duplicate the Actions/Services from the prior year LCAP and complete a copy of the following table for each. Duplicate the table as needed.

Action 1

Planned	Actual	Budgeted	Estimated Actual
Actions/Services	Actions/Services	Expenditures	Expenditures
Parent involvement E-1. Community Events: RDP hosts many special events during the year to engage parents and families. These events include community meetings, exhibition nights, and other school events. In order to support these efforts, RDP invests in parent appreciation items and provides a materials budget. Parent Volunteer Opportunities: Rocketship Discovery Prep parents will be encouraged to volunteer at the schools to help tighten the link between the families and the school as well as assist RDP teachers and staff with various school operations. These activities will vary widely but will include classroom assistance, translating documents, administrative	Parent engagement is one of the cornerstones of our educational plan. We provided frequent opportunities for parents to engage with school staff. This year, our we hosted community meetings, parent coffees and cultural and academic celebrations throughout the year. Parents frequently led these efforts along with school staff, thereby building their own skills as community leaders. Parents had the opportunity to lead community activities and initiatives throughout the year.	Parent Appreciation and Materials: \$10,170 LCFF Base (5822, 4510)	Parent Appreciation and Materials: \$5,734 LCFF Base (5822, 4510)

assistance, and assisting in special school events.

Planned	Actual	Budgeted	Estimated Actual Expenditures
Actions/Services	Actions/Services	Expenditures	
Parent Outreach E-2. RDP provides many opportunities throughout the school year for parents to interact with RDP staff. The school offers monthly forums for parents to provide feedback as well as learn in depth about school activities. This enables parents to become a more active participant in their child's education. This starts each summer with school orientation. We implemented orientation for the first time last year and found it really successful so will continue to do so. RDP will also hold Office Hours over the summer to help parents with registering their students.	At Rocketship Discovery Prep, we held monthly community meetings and/parent coffees (cafecitos) for parents to meet, interact with and offer feedback to staff. We also hosted a Spring Welcome Party for newly enrolled families and a summer barbecue for all families. These meetings are a great way for parents to build relationships with their students' teachers and school leaders. Every school also hosts an orientation for all families in the summer prior to kicking off the new school year. The Orientation format was well received by parents and we plan on continuing that next year. We also survey our parents annually. We analyzed the data and met with parents to review the results and seek further input on the actions moving forward.	Parent Outreach – School Leader Comp: \$9,727 LCFF S+C (1101)	Parent Outreach – School Leader Comp: \$5,478 LCFF S+C (1101)

Planned Actions/Services	Actual Actions/Services	Budgeted Expenditures	Estimated Actual Expenditures
All Students Served	The Office Manager is the first contact when entering the office, the OM has many roles and maintaining funding for this position is	Office Manager: \$81,875 LCFF Base	Office Manager: \$76,134 LCFF Base
Office Manager E-3. Rocketship's Office Managers are the face of the school to students and families. Office	crucial to the success of the school. In addition to coordinating enrollment and parent	(2401)	(2401)



Analysis

Complete a copy of the following table for each of the LEA's goals from the prior year LCAP. Duplicate the table as needed. Use actual annual measurable outcome data, including performance data from the LCFF Evaluation Rubrics, as applicable.

Describe the overall implementation of the actions/services to achieve the articulated goal.

Parent involvement is one of the cornerstones of our model, and as such, we fully implemented the actions and services for this goal. We're proud of the strong and committed group of parents we have, particularly in the School Site Council. The Principal and the OM are the two staff members that do the most parent work, as well as parent engagement coordinators who work across all Rocketship schools. These people ensure our parents are actively involved in their child's education.

Describe the overall effectiveness of the actions/services to achieve the articulated goal as measured by the LEA.

Parent satisfaction is at 83% this year, a slight decline compared to last year's parent satisfaction of 86%. Our goal for next year is to continue to find ways to improve parent satisfaction, engage our parents, specifically around academic achievement and how parents can support their students at home.

Explain material differences between Budgeted Expenditures and Estimated Actual Expenditures.

The material differences in spending for this goal are due to changes made in the budget development cycle and did not impede the implementation of the actions and services.

Describe any changes made to this goal, expected outcomes, metrics, or actions and services to achieve this goal as a result of this analysis and analysis of the LCFF Evaluation Rubrics, as applicable. Identify where those changes can be found in the LCAP.

No changes planned

Stakeholder Engagement

LCAP Year: 2018-19

Involvement Process for LCAP and Annual Update

How, when, and with whom did the LEA consult as part of the planning process for this LCAP/Annual Review and Analysis?

RDP provides regular opportunities for stakeholders to give input on the running of their school. These opportunities include, but are not limited to, monthly coffee chats with the principal, community meetings, and 1:1 meetings with the school leadership team. In all of these engagement opportunities, RDP encourages school stakeholders to comment on the strengths they see in the school and any operational or instructional concerns they may have, which in turn influence the school's LCAP action items and school initiatives. During the first SSC meeting of the school year, on October 24, 2019, school leaders helped families understand the components of LCAP and to discuss how we could best use the LCFF funds to serve our students and improve services in alignment with the state priorities. In addition to sharing the state's goals, we shared information about services and resources currently offered by the school that align with those priorities and initial proposals for additional services and resources we could offer. The formal engagement process with stakeholders began by administering our annual Parent Satisfaction Survey with our families in February and March 2019. The surveys were available in English, Spanish, Vietnamese, Somali and Arabic so all of our families could participate. 81% of parents responded, a decrease of 13 points from their 94% response rate from last year. The results of the surveys were tallied and then presented to the School Site Council, a school group composed of parents, teachers, school leaders and Rocketship Public Schools Staff, on April 1, 2019. The School Site Council, using the results from the Parent Satisfaction survey, the CA Dashboard and other internal metrics, such as NWEA scores, identified the areas most in need of improvement. Students at RDP were also consulted in regards to their feelings on school safety and climate in a student safety survey. Parents were also asked about school culture in the Parent Satisfaction Survey. Rocketship Public Schools staff both on a school level and network level engaged in the LCAP review process. Teachers provided feedback via online survey starting on January 2, 2019, with 88% responding. In addition, the Rocketship Public Schools Finance Team met with the school leadership team in Spring of 2019 to discuss areas of growth and improvement at their school. Rocketship Public Schools' Board of Directors met on May 30, 2019 to review and finalize RDP's LCAP.

Impact on LCAP and Annual Update

How did these consultations impact the LCAP for the upcoming year?

Impact on LCAP and Annual Update How did these consultations impact the LCAP for the upcoming year? Feedback from our parents, students, teachers, school leadership and staff is crucial for continued success at RDP. The stakeholder engagement opportunities listed above resulted in clear, and often correlating, suggestions for meaningful improvement for the upcoming academic year. In analyzing responses to the Parent Satisfaction Surveys to identify the most critical areas for improvement at RDP, the top three areas were: lunch and recess, safety and efficiency of arrival/dismissal, and school safety. Of students surveyed, 67% of students say they "Always" or "Usually" feel safe at school. Priorities in school safety and the safety and efficiency of arrival and dismissal will continue to be addressed through the work of the Business Operations Manager. Parent desire for focus on improving recess and lunch will be supported through the role and professional development of Operations Specialists.

Goals, Actions, & Services

Strategic Planning Details and Accountability

Complete a copy of the following table for each of the LEA's goals. Duplicate the table as needed.

(Select from New Goal, Modified Goal, or Unchanged Goal)

Unchanged Goal

Goal 1

Improve Rocketeers' proficiency in key content areas, overall and for key subgroups

State and/or Local Priorities addressed by this goal:

State Priorities: 4, 8

Local Priorities: 2

Identified Need:

While RDP has performed well in comparison to neighboring schools with similar demographics, historically not all students have achieved proficiency. There is a subset of students who persistently do not meet the standard, and new students, in particular, who enter RDP, on average, 1.5 years below grade level. With the increased rigor of the CAASPP, it is even more essential that we invest in strategies to support all our students making progress towards proficiency.

ELA performance schoolwide and for all subgroups is orange on the Dashboard

Expected Annual Measurable Outcomes

Metrics/Indicators		Baselin	Э	2017-18	2018-19	2019-20
SBAC ELA: %				2016-17 SBAC ELA	2017-18 SBAC ELA	2018-19 ELA Targets
meeting/exceeding the standard	ELA	14-15	15-16	All Students: 46	All Students: 45	All Students: 50%
Standard	All	30	48	Econ Dis: 46	Econ Dis: 43	Econ Dis: 50%
	ED	30	46	EL: 27	EL: 28	EL: 30%
	EL	18	26	SPED: 0	SPED: 0	SPED: 5%
	SPED	15	7			
SBAC Math: %			2016-17 SBAC Math	2017-18 SBAC Math	2018-19 Math Targets	
meeting/exceeding the standard	Math	14-15	15-16	All Students: 49	All Students: 57	All Students: 60%
Standard	All	44	55	Econ Dis: 49	Econ Dis: 54	Econ Dis: 58%
	ED	42	54	EL: 27	EL: 39	EL: 40%
	EL	28	27	SPED: 11	SPED: 0	SPED: 5%
	SPED	30	0			
ELs: % of students scoring 3 or 4 on ELPAC	•		2017-18: 74%	2018-19: Data not available yet	2019-20 Target: >74%	
EL reclassification rate 2016: 5.2%			2017: 0%	2018: 0%	2019 Target: 10%	

Planned Actions / Services

Complete a copy of the following table for each of the LEA's Actions/Services. Duplicate the table, including Budgeted Expenditures, as needed.

Action 1

For Actions/Services not included as contributing to meeting the Increased or Improved Services Requirement:

Students to be Served:

Location(s):

(Select from All, Students with Disabilities, or Specific Student Groups)

(Select from All Schools, Specific Schools, and/or Specific Grade Spans):

OR

For Actions/Services included as contributing to meeting the Increased or Improved Services Requirement:

Students to be Served:	Scope of Services:	Location(s):
(Select from English Learners, Foster Youth, and/or Low Income)	(Select from LEA-wide, Schoolwide, or Limited to Unduplicated Student Group(s))	(Select from All Schools, Specific Schools, and/or Specific Grade Spans)

Actions/Services

Select from New, Modified, or Unchanged for 2017-18	Select from New, Modified, or Unchanged for 2018-19	Select from New, Modified, or Unchanged for 2019-20
Modified	Unchanged	Unchanged

2017-18 Actions/Services

Common Core-aligned instruction & materials A-1. The Rocketship Discovery Prep curriculum follows the California adoption of the Common Core State Standards ("CCSS") for the subject areas of: English/Language Arts (includes Writing), and Mathematics, as well as the state standards for Social Studies, Art and Music and the Next Generation Science Standards. Rocketship has established ELA and Math focus standards – the most rigorous CCSS at each grade level – as the most important markers of success in order to prioritize the focus of instruction while also ensuring that all grade-level standards are addressed in every course. Rocketship Discovery Prep operates an inclusion model and therefore this core curriculum will benefit all students including Special Education students. Rocketship teachers will use the ELL framework to embed analytical tasks, receptive tasks and productive language functions into the curriculum to aid language acquisition.

Rocketship Discovery Prep utilizes a Balanced

2018-19 Actions/Services


Common Core-aligned instruction & materials A-1. The Rocketship Discovery Prep curriculum follows the California adoption of the Common Core State Standards ("CCSS") for the subject areas of: English/Language Arts (includes Writing), and Mathematics, as well as the state standards for Social Studies, Art and Music and the Next Generation Science Standards. Rocketship has established ELA and Math focus standards - the most rigorous CCSS at each grade level – as the most important markers of success in order to prioritize the focus of instruction while also ensuring that all grade-level standards are addressed in every course. Rocketship Discovery Prep operates an inclusion model and therefore this core curriculum will benefit all students including Special Education students. Rocketship teachers will use the ELL framework to embed analytical tasks, receptive tasks and productive language functions into the curriculum to aid language acquisition.

Rocketship Discovery Prep utilizes a Balanced Literacy approach for ELA instruction with a

2019-20 Actions/Services

Common Core-aligned instruction & materials A-1. The Rocketship Discovery Prep curriculum follows the California adoption of the Common Core State Standards ("CCSS") for the subject areas of: English/Language Arts (includes Writing), and Mathematics, as well as the state standards for Social Studies, Art and Music and the Next Generation Science Standards. Rocketship has established ELA and Math focus standards – the most rigorous CCSS at each grade level – as the most important markers of success in order to prioritize the focus of instruction while also ensuring that all grade-level standards are addressed in every course. Rocketship Discovery Prep operates an inclusion model and therefore this core curriculum will benefit all students including Special Education students. Rocketship teachers will use the ELL framework to embed analytical tasks, receptive tasks and productive language functions into the curriculum to aid language acquisition.

Rocketship Discovery Prep utilizes a Balanced Literacy approach for ELA instruction with a



Year	2017-18	2018-19	2019-20
Amount	Core Curriculum: \$18,000	Core Curriculum: \$12,000	Core Curriculum: \$12,000
	Books: \$35,490	Books: \$26,400	Books: \$26,400
Source	LCFF Base	LCFF Base	LCFF Base
Budget	4100	4100	4100
Reference	4210	4210	4210

Action 2

For Actions/Services not included as contributing to meeting the Increased or Improved Services Requirement:

Students to be Served:

Location(s):

(Select from All, Students with Disabilities, or Specific Student Groups)

(Select from All Schools, Specific Schools, and/or Specific Grade Spans):

For Actions/Services included as contributing to meeting the Increased or Improved Services Requirement:
--

Students to be Served:	Scope of Services:	Location(s):
(Select from English Learners, Foster Youth, and/or Low Income)	(Select from LEA-wide, Schoolwide, or Limited to Unduplicated Student Group(s))	(Select from All Schools, Specific Schools, and/or Specif Grade Spans)
English Learners, Foster, Low Income	Schoolwide	All Schools
Actions/Services		
Select from New, Modified, or Unchanged for 2017-18	Select from New, Modified, or Unchanged for 2018-19	Select from New, Modified, or Unchanged for 2019-20

2017-18 Actions/Services

Personalized Learning

A-2. RDP's key instructional practices include personalization, blended learning, data-driven instruction, Response to Intervention and teacher specialization. The specific investments for RtI include Rtl curriculum and tutors. Our objective every day is to get the right lesson to the right child at the right time. We assume that every child, especially the children in the neighborhoods we serve, will have unique learning needs that must be addressed individually. The Rocketship model combines traditional classroom instruction with blended learning, which enables online learning programs technology, small group instruction and tutoring. All students, including our Special Education students, access and benefit from this instructional model as Rocketship Discovery Prep operates an inclusion model. In particular, our Special Education students benefits from our RtI model in which they receive additional Tier II and Tier III tutoring from the general education, special education, Learning Lab and paraprofessional staff. This personalized instruction occurs in the learning lab, making investments in Learning Lab Materials and Leveled Libraries important so that each student has the materials to receive instruction at

2018-19 Actions/Services

Personalized Learning

A-2. RDP's key instructional practices include personalization, blended learning, data-driven instruction, Response to Intervention and teacher specialization. The specific investments for RtI include **RtI curriculum** and **tutors**.

This personalized instruction occurs in the learning lab, making investments in Learning Lab Materials and Leveled Libraries important so that each student has the materials to receive instruction at his or her level. In addition, our adaptive Online Learning Programs (OLPs) are able to adapt to each student's level, ensuring that all aspects of our instructional program are appropriately differentiated for our Special Education students. We will reflect on the use of the Learning Lab and modify to make better use of the space and time for our EL students. We are planning on integrating more targeted intervention, ELD, and as project based learning opportunities for our English Learners.

We invest in **Chromebooks** and invest budget each year to maintaining a 5:2, student to Chromebook ratio. Additionally, we invest in technology consultants to ensure that our Chromebooks and

2019-20 Actions/Services

Personalized Learning

A-2. RDP's key instructional practices include personalization, blended learning, data-driven instruction, Response to Intervention and teacher specialization. The specific investments for RtI include RtI curriculum and tutors.

This personalized instruction occurs in the learning lab, making investments in Learning Lab Materials and Leveled Libraries important so that each student has the materials to receive instruction at his or her level. In addition, our adaptive Online Learning Programs (OLPs) are able to adapt to each student's level, ensuring that all aspects of our instructional program are appropriately differentiated for our Special Education students. We will reflect on the use of the Learning Lab and modify to make better use of the space and time for our EL students. We are planning on integrating more targeted intervention, ELD, and as project based learning opportunities for our English Learners.

We invest in **Chromebooks** and invest budget each year to maintaining a 5:2, student to Chromebook ratio. Additionally, we invest in technology consultants to ensure that our Chromebooks and

Year	2017-18	2018-19	2019-20
Amount	OLPs: \$41,053	OLPs: \$35,000	OLPs: \$35,000
	Chromebooks: \$30,880	Chromebooks: \$22,167	Chromebooks: \$20,353
	Learning Lab Materials: \$5,000	Learning Lab Materials: \$5,000	Learning Lab Materials: \$5,000
		Leveled Libraries: \$9,600	Leveled Libraries: \$9,600
	Leveled Libraries: \$12,000	Printing and Reproduction: \$6,000	Printing and Reproduction: \$6,000
	Technology Consultants: \$25,000	Technology Consultants: \$25,000	Technology Consultants: \$25,000
	Rtl Curriculum: \$2,527	Rtl Curriculum: \$1,800	Rtl Curriculum: \$1,800
	Tutors: \$198,413	Tutors: \$198,413	Tutors: \$200,397
Source	LCFF S+C (OLPs, Chromebooks, Learning Lab Materials)	LCFF S+C (OLPs, Chromebooks, Learning Lab Materials, Leveled Libraries, Printing and Reproduction, Technology Consultants)	LCFF S+C (OLPs, Chromebooks, Learning Lab Materials, Leveled Libraries, Printing and Reproduction, Technology Consultants)
	LCFF Base (Leveled Libraries, Technology Consultants)		

Title I (Rtl Curriculum, Tutors)

Title I (RtI Curriculum, Tutors)

Budget Reference	4411	4411	4411
Reference	4421	4421	4421
	4390	4390	4390
		4115	4115
	4115	5822	5822
	5807	5807	5807
	4120	4120	4120
	2101	2101	2101

Action 3

For Actions/Services not included as contributing to meeting the Increased or Improved Services Requirement:

Students to be Served: Location(s):

(Select from All, Students with Disabilities, or Specific Student Groups)

(Select from All Schools, Specific Schools, and/or Specific Grade Spans):

Students with Disabilities All Schools

OR

For Actions/Services included as contributing to meeting the Increased or Improved Services Requirement:

Students to be Served:	Scope of Services:	Location(s):
(Select from English Learners, Foster Youth, and/or Low Income)	(Select from LEA-wide, Schoolwide, or Limited to Unduplicated Student Group(s))	(Select from All Schools, Specific Schools, and/or Specific Grade Spans)

Actions/Services

Select from New, Modified, or Unchanged for 2017-18	Select from New, Modified, or Unchanged for 2018-19	Select from New, Modified, or Unchanged for 2019-20
Modified	Modified	Unchanged

2017-18 Actions/Services

Special Education supports

A-3. Although RDP runs an inclusion model, we realize that our special education students may require additional supports to achieve academically and in non-cognitive functions. These additional supports include additional assessments, such as psycho-educational assessments, speech-language assessments and occupational therapy assessments; additional staffing supports, such as adaptive PE instructors, physical therapists, mental health supports and assistive technology specialists; additional materials, including instructional supplies for speech lessons, counseling materials for school psychologists and occupational therapy materials; and adaptive technology.

RDP also runs a Specialized Inclusion Program (SIP) for our Special Education students who require more intensive support. SIP focuses on providing meaningful inclusion opportunities to students with significant learning and/or behavioral needs through a combination of small caseloads, differentiated curriculum, and targeted professional development for special and general education staff.

2018-19 Actions/Services

Special Education supports

A-3. Although RDP runs an inclusion model, we realize that our special education students may require additional supports to achieve academically and in non-cognitive functions. These additional supports include additional assessments, such as psycho-educational assessments, speech-language assessments and occupational therapy assessments; additional staffing supports, such as adaptive PE instructors, physical therapists, mental health supports and assistive technology specialists; additional materials, including instructional supplies for speech lessons, counseling materials for school psychologists and occupational therapy materials; and adaptive technology.

The Rocketship model combines traditional classroom instruction with blended learning, which enables online learning programs technology, small group instruction and tutoring. All students, including our Special Education students, access and benefit from this instructional model as Rocketship Discovery Prep operates an inclusion model. In particular, our Special Education students benefits from our Rtl model in which they receive additional Tier II and Tier III tutoring from the general education, special education, Learning Lab and paraprofessional staff.

RDP also runs a Specialized Inclusion Program (SIP) for our Special Education students who require more intensive support. SIP focuses on providing meaningful inclusion opportunities to students with significant learning and/or behavioral needs through a combination of small caseloads, differentiated curriculum, and targeted

2019-20 Actions/Services

Special Education supports

A-3. Although RDP runs an inclusion model, we realize that students in Special Education may require additional supports to achieve academically and in non-cognitive functions. These additional supports include additional assessments, such as psycho-educational assessments, speech-language assessments and occupational therapy assessments; additional staffing supports, such as adaptive PE instructors, physical therapists, mental health supports and assistive technology specialists; additional materials, including instructional supplies for speech lessons, counseling materials for school psychologists and occupational therapy materials; and adaptive technology.

The Rocketship model combines traditional classroom instruction with blended learning, which enables online learning programs technology, small group instruction and tutoring. All students, including our students in Special Education, access and benefit from this instructional model as Rocketship Discovery Prep operates an inclusion model. In particular, our students in Special Education benefit from our RtI model in which they receive additional Tier II and Tier III tutoring from the general education, special education, Learning Lab and paraprofessional staff.

RDP also runs a Specialized Inclusion Program (SIP) for our students in Special Education who require more intensive support. SIP focuses on providing meaningful inclusion opportunities to students with significant learning and for behavioral peeds.



Year	2017-18	2018-19	2019-20
Amount	Special Education Supports: \$6,600	Special Education Supports: \$9,172	Special Education Supports: \$9,172
	Contracted Services: \$5,500	Contracted Services: \$22,037	Contracted Services: \$22,037
Source	State Special Education funding +	State Special Education funding +	State Special Education funding +
	IDEA	IDEA	IDEA
	State Special Education Funding	State Special Education Funding	State Special Education Funding
Budget Reference	ISE 4360, ISE 4330, ISE 4340, ISE 4421	ISE 4360, ISE 4330, ISE 4340, ISE 4421	ISE 4360, ISE 4330, ISE 4340, ISE 4421
	ISE 5802	ISE 5802	ISE 5802

Action 4

For Actions/Services not included as contributing to meeting the Increased or Improved Services Requirement:

Students to be Served:	Location(s):
(Select from All, Students with Disabilities, or Specific Student Groups)	(Select from All Schools, Specific Schools, and/or Specific Grade Spans):

For Actions/Services included	l as contributing to meeti	ng the Increased or Im	proved Services Requirement:

Students to be Served:	Scope of Services:	Location(s):
(Select from English Learners, Foster Youth, and/or Low Income)	(Select from LEA-wide, Schoolwide, or Limited to Unduplicated Student Group(s))	(Select from All Schools, Specific Schools, and/or Specific Grade Spans)
English Learners	Limited to English Learners	All Schools

Actions/Services

Select from New, Modified, or Unchanged for 2017-18	Select from New, Modified, or Unchanged for 2018-19	Select from New, Modified, or Unchanged for 2019-20
Unchanged	Unchanged	Unchanged

2017-18 Actions/Services

GLAD Training

A-4. Our goal is to help our EL students make rapid progress out of levels 1 and 2 and into levels 3 and higher on the CELDT Assessment. We believe that the most effective instructional approach for a school with a high EL population is to embed ELD principles in all aspects of the curriculum and to teach explicit ELD during a portion of the day. To embed ELD principles across all subjects, we work with **Project GLAD** (Guided Language Acquisition Design) to teach our teachers methods to provide additional instructional support to EL students. Our explicit ELD will focus on developing oral language, grammatical constructs and academic vocabulary in English. This period will take place during the Humanities block when EL students may be leveled by English fluency and provided with explicit ELD instruction. In the RtI tutoring program, ELs who are not making Significant Gains may receive Literacy instruction as well as ELD as appropriate. Special Education students who are also ELs may have a particularly challenging time acquiring English language. In these cases, we provide Tier II and Tier III tutoring in small group or 1:1 settings. Additionally, we also provide ongoing professional development to our literacy teachers to help them with EL instruction throughout the

2018-19 Actions/Services

GLAD Training

A-4. Our goal is to help our EL students make rapid progress out of levels 1 and 2 and into levels 3 and higher on the CELDT Assessment. We believe that the most effective instructional approach for a school with a high EL population is to embed ELD principles in all aspects of the curriculum and to teach explicit ELD during a portion of the day. To embed ELD principles across all subjects, we work with Project GLAD (Guided Language Acquisition Design) to teach our teachers methods to provide additional instructional support to EL students. Our explicit ELD will focus on developing oral language, grammatical constructs and academic vocabulary in English. This period will take place during the Humanities block when EL students may be leveled by English fluency and provided with explicit ELD instruction. In the RtI tutoring program, ELs who are not making Significant Gains may receive Literacy instruction as well as ELD as appropriate. Special Education students who are also ELs may have a particularly challenging time acquiring English language. In these cases, we provide Tier II and Tier III tutoring in small group or 1:1 settings. Additionally, we also provide ongoing professional development to our literacy teachers to help them with EL instruction throughout the

2019-20 Actions/Services

GLAD Training

A-4. Our goal is to help our EL students make rapid progress out of levels 1 and 2 and into levels 3 and higher on the ELPAC Assessment. We believe that the most effective instructional approach for a school with a high EL population is to embed ELD principles in all aspects of the curriculum and to teach explicit ELD during a portion of the day. To embed ELD principles across all subjects, we work with **Project GLAD** (Guided Language Acquisition Design) to teach our teachers methods to provide additional instructional support to EL students. Our explicit ELD will focus on developing oral language, grammatical constructs and academic vocabulary in English. This period will take place during the Humanities block when EL students may be leveled by English fluency and provided with explicit ELD instruction. In the Rtl tutoring program, ELs who are not making Significant Gains may receive Literacy instruction as well as ELD as appropriate. Special Education students who are also ELs may have a particularly challenging time acquiring English language. In these cases, we provide Tier II and Tier III tutoring in small group or 1:1 settings. Additionally, we also provide ongoing **professional development** to our literacy teachers to help them with EL instruction throughout the

Year	2017-18	2018-19	2019-20
Amount	GLAD Training: \$16,303	GLAD Training: \$15,550	GLAD Training: \$15,550
	Ongoing literacy teacher PD: \$36,000		
Source	Title III	Title III	Title III
Budget	5804	5804	5804
Reference	1101		

Action 5

For Actions/Services not included as contributing to meeting the Increased or Improved Services Requirement:

Students to be Served: Location(s):

(Select from All, Students with Disabilities, or Specific Student Groups)

(Select from All Schools, Specific Schools, and/or Specific Grade Spans):

OR

For Actions/Services included as contributing to meeting the Increased or Improved Services Requirement:

Students to be Served:	Scope of Services:	Location(s):
(Select from English Learners, Foster Youth, and/or Low Income)	(Select from LEA-wide, Schoolwide, or Limited to Unduplicated Student Group(s))	(Select from All Schools, Specific Schools, and/or Specific Grade Spans)
English Learners, Low Income	Schoolwide	All Schools

Actions/Services

Select from New, Modified, or Unchanged for 2017-18	Select from New, Modified, or Unchanged for 2018-19	Select from New, Modified, or Unchanged for 2019-20
	New	Unchanged

2017-18 Actions/Services Implemented in 2018-19	2018-19 Actions/Services Love of Reading Campaign	2019-20 Actions/Services Love of Reading Campaign
	A-5. Rocketship Discovery Prep will implement a love of reading campaign to increase student participation in reading, with the hope of improving ELA scores. This will include working with our humanities teachers on modeling reading as an everyday activity.	A-5. Rocketship Discovery Prep will implement a love of reading campaign to increase student participation in reading, with the hope of improving ELA scores. This will include working with our humanities teachers on modeling reading as an everyday activity.

Year	2017-18	2018-19	2019-20
Amount	N/A	Non-Instructional Materials: \$5,000	Non-Instructional Materials: \$10,000
Source	N/A	LCFF S+C	LCFF S+C
Budget Reference	N/A	5803	5803

(Select from New Goal, Modified Goal, or Unchanged Goal)

Unchanged Goal

Goal 2

Rocketeers will have access to Common Core standards-aligned curriculum across a broad array of content areas taught by appropriately assigned, highly qualified teachers

State and/or Local Priorities addressed by this goal:

State Priorities: 4

Local Priorities: 1, 2

Identified Need:

Now that Common Core State Standards are fully implemented, it is essential that we are providing students with aligned curriculum and materials. With the state-wide teacher shortage, it's also critical to hire qualified teachers and support their credentialing needs.

Expected Annual Measurable Outcomes

Metrics/Indicators	Baseline	2017-18	2018-19	2019-20
All students have access to standards-aligned instructional materials	100% of students have access to standards-aligned instructional materials	Actual: Met	Actual: Met	Target: Met
All teachers have access to standards-aligned professional development	Met/Not Met = 320 hours of PD provided each year	Actual: Met 320 hours of PD provided	Actual: Met	Target: Met
100% of full-time teachers have appropriate credentials	2016-17 Actual: 85%	2017-18 Actual:100%	2018-19 Actual: 100%	2018-19 Target: 100%

Planned Actions / Services

Complete a copy of the following table for each of the LEA's Actions/Services. Duplicate the table, including Budgeted Expenditures, as needed.

Action 1

For Actions/Services not included as	contributing to meeting the Increased	or Improved Services Requirement:

Students to be Served:

Location(s):

(Select from All, Students with Disabilities, or Specific Student Groups)

(Select from All Schools, Specific Schools, and/or Specific Grade Spans):

OR

For Actions/Services included as contributing to meeting the Increased or Improved Services Requirement:

Students to be Served:	Scope of Services:	Location(s):
(Select from English Learners, Foster Youth, and/or Low Income)	(Select from LEA-wide, Schoolwide, or Limited to Unduplicated Student Group(s))	(Select from All Schools, Specific Schools, and/or Specific Grade Spans)
English Learners, Foster, Low Income	Schoolwide	All Schools

Actions/Services

Select from New, Modified, or Unchanged for 2017-18	Select from New, Modified, or Unchanged for 2018-19	Select from New, Modified, or Unchanged for 2019-20
Modified	Unchanged	Unchanged

2017-18 Actions/Services

Professional Development

B-1. Summer PD

Each summer, RDP hosts an intensive three week summer training for all teachers that emphasizes foundational knowledge in culture and classroom. We provide training in classroom management and effective planning, including daily lessons, units, and yearlong plans. We also introduce foundational components of the Rocketship program, including the use of data, instructional techniques, and the scope and sequence of curricula. Sessions are differentiated by subject and grade and focus on skill-building to maximize teacher time.

Thursday PD

Rocketship schools dedicate at least 200 hours throughout the school year for staff PD. We dismiss students two and a half hours early one

2018-19 Actions/Services

Professional Development

B-1. Summer PD

Each summer, RDP hosts an intensive three week summer training for all teachers that emphasizes foundational knowledge in culture and classroom. We provide training in classroom management and effective planning, including daily lessons, units, and yearlong plans. We also introduce foundational components of the Rocketship program, including the use of data, instructional techniques, and the scope and sequence of curricula. Sessions are differentiated by subject and grade and focus on skill-building to maximize teacher time.

Thursday PD

Rocketship schools dedicate at least 200 hours throughout the school year for staff PD. We dismiss students two and a half hours early one

2019-20 Actions/Services

Professional Development

B-1. Summer PD

Each summer, RDP hosts an intensive three week summer training for all teachers that emphasizes foundational knowledge in culture and classroom. We provide training in classroom management and effective planning, including daily lessons, units, and yearlong plans. We also introduce foundational components of the Rocketship program, including the use of data, instructional techniques, and the scope and sequence of curricula. Sessions are differentiated by subject and grade and focus on skill-building to maximize teacher time.

Thursday PD

Rocketship schools dedicate at least 200 hours throughout the school year for staff PD. We dismiss students two and a half hours early one day a week to allow for an afternoon of purposeful



Year	2017-18	2018-19	2019-20
Amount	Summer PD: \$114,787	Summer PD: \$114,787	Summer PD: \$114,787
	Thursday PD: \$69,534	Thursday PD: \$69,534	Thursday PD: \$69,534
	PD Fund: \$15,000	PD Fund: \$15,000	PD Fund: \$15,000
Source	LCFF Base (Summer PD)	LCFF S+C	LCFF S+C
	LCFF S+C (Thursday PD)		

Budget	1301, 1101 (Summer PD)	1301 (Summer PD)	1301 (Summer PD)
Reference	1301, 1101 (Thursday PD)	1101 (Thursday PD)	1101 (Thursday PD)
	5804 (PD Fund)	5804 (PD Fund)	5804 (PD Fund)

Action 2

For Actions/Services not included as contributing to meeting the Increased or Improved Services Requirement:

Students to be Served: Location(s):

(Select from All, Students with Disabilities, or Specific Student Groups)

(Select from All Schools, Specific Schools, and/or Specific Grade Spans):

OR

For Actions/Services included as contributing to meeting the Increased or Improved Services Requirement:

Students to be Served:	Scope of Services:	Location(s):
(Select from English Learners, Foster Youth, and/or Low Income)	(Select from LEA-wide, Schoolwide, or Limited to Unduplicated Student Group(s))	(Select from All Schools, Specific Schools, and/or Specific Grade Spans)
English Learners, Foster, Low Income	Schoolwide	All

Actions/Services

Select from New, Modified, or Unchanged for	Select from New, Modified, or Unchanged for	Select from New, Modified, or Unchanged for
2017-18	2018-19	2019-20
Unchanged	Unchanged	Modified

2017-18 Actions/Services 2018-19 Actions/Services 2019-20 Actions/Services Assessments Assessments Assessments

B-2. Students will take a variety of internal and external **assessments** to determine progress and areas of weakness. Assessments include:

- Four rounds of cumulative assessments
- NWEA three times per year
- STEP at least four times per year

external **assessments** to determine progress and areas of weakness. Assessments include:

B-2. Students will take a variety of internal and

- Four rounds of cumulative assessments
- NWEA three times per year
- STEP at least four times per year
- B-2. Students will take a variety of internal and external **assessments** to determine progress and areas of weakness. Assessments include:
 - Four rounds of cumulative assessments
 - NWEA three times per year
 - STEP at least four times per year



Year	2017-18	2018-19	2019-20
Amount	Assessments: \$27,298	Assessments: \$25,649	Assessments: \$25,147
	Temporary Staff: \$20,000	Temporary Staff: \$20,000	Temporary Staff: \$20,000
Source	LCFF Base	LCFF S+C	LCFF S+C
Budget	4414 (Assessments)	4414 (Assessments)	4414, 4360 (Assessments)
Reference			
	5838 (Temporary Staff)	5838 (Temporary Staff)	5838 (Temporary Staff)

Action 3

For Actions/Services not included as contributing to meeting the Increased or Improved Services Requirement:

Students to be Served:

Location(s):

(Select from All, Students with Disabilities, or Specific Student Groups)

(Select from All Schools, Specific Schools, and/or Specific Grade Spans):

OR

For Actions/Services included as contributing to meeting the Increased or Improved Services Requirement:

Students to be Served:	Scope of Services:	Location(s):
(Select from English Learners, Foster Youth, and/or Low Income)	(Select from LEA-wide, Schoolwide, or Limited to Unduplicated Student Group(s))	(Select from All Schools, Specific Schools, and/or Specific Grade Spans)
English Learners, Foster, Low Income	Schoolwide	All Schools

Actions/Services

Select from New, Modified, or Unchanged for 2017-18	Select from New, Modified, or Unchanged for 2018-19	Select from New, Modified, or Unchanged for 2019-20
Unchanged	Unchanged	Unchanged

2017-18 Actions/Services

Data Days

B-3. Following administration of these bi-monthly interim assessments, the teachers, Assistant Principal, and Principal at RDP will have a full day analyzing interim assessment data. As a key component of these data days, a teacher identifies overall positive trends of the entire class and challenges as well. Learning how to better utilize data enables teachers to improve instructional practices and better serve all students.

2018-19 Actions/Services

Data Days

B-3. Following administration of these bi-monthly interim assessments, the teachers, Assistant Principal, and Principal at RDP will have a full day analyzing interim assessment data. As a key component of these data days, a teacher identifies overall positive trends of the entire class and challenges as well. Learning how to better utilize data enables teachers to improve instructional practices and better serve all students.

2019-20 Actions/Services

Data Days

B-3. Following administration of these bi-monthly interim assessments, the teachers, Assistant Principal, and Principal at RDP will have a full day analyzing interim assessment data. As a key component of these data days, a teacher identifies overall positive trends of the entire class and challenges as well. Learning how to better utilize data enables teachers to improve instructional practices and better serve all students.

Budgeted Expenditures

Year	2017-18	2018-19	2019-20
Amount	Data Days: \$44,149	Data Days: \$44,149	Data Days: \$44,149
Source	LCFF Base	LCFF S+C	LCFF S+C
Budget	1101, 1301	1101, 1301	1101, 1301

Reference

Action 4

For Actions/Services not included as contributing to meeting the Increased or Improved Services Requirement:

Students to be Served:

Location(s):

(Select from All, Students with Disabilities, or Specific Student Groups)

(Select from All Schools, Specific Schools, and/or Specific Grade Spans):

OR

For Actions/Services included as contributing to meeting the Increased or Improved Services Requirement:

Students to be Served:	Scope of Services:	Location(s):
(Select from English Learners, Foster Youth, and/or Low Income)	(Select from LEA-wide, Schoolwide, or Limited to Unduplicated Student Group(s))	(Select from All Schools, Specific Schools, and/or Specific Grade Spans)
English Learners, Foster, Low Income	Schoolwide	All Schools

Actions/Services

Select from New, Modified, or Unchanged for 2017-18	Select from New, Modified, or Unchanged for 2018-19	Select from New, Modified, or Unchanged for 2019-20
Unchanged	Unchanged	Unchanged

2017-18 Actions/Services

Coaching

B-4. The foundational piece of our ongoing staff development is customized, targeted one-on-one coaching provided by Assistant Principals or Principals to teachers. RDP teachers receive ongoing coaching and support from the Assistant Principal or Principal responsible for their grade level. This typically includes about three hours per week of support for our newest teachers or others who need extra support. This helps teachers better instruct all students, including ELs and Special Education students.

2018-19 Actions/Services

Coaching

B-4. The foundational piece of our ongoing staff development is customized, targeted one-on-one coaching provided by Assistant Principals or Principals to teachers. RDP teachers receive ongoing coaching and support from the Assistant Principal or Principal responsible for their grade level. This typically includes about three hours per week of support for our newest teachers or others who need extra support. This helps teachers better instruct all students, including ELs and Special Education students.

2019-20 Actions/Services

Coaching

B-4. The foundational piece of our ongoing staff development is customized, targeted one-on-one coaching provided by Assistant Principals or Principals to teachers. RDP teachers receive ongoing coaching and support from the Assistant Principal or Principal responsible for their grade level. This typically includes about three hours per week of support for our newest teachers or others who need extra support. This helps teachers better instruct all students, including ELs and Special Education students.

Year	2017-18	2018-19	2019-20
Amount	Coaching: \$229,688	Coaching: \$229,688	Coaching: \$229,688
Source	AP Compensation, LCFF S+C	LCFF S+C	LCFF S+C
Budget Reference	1301	1301	1301

5 **Action**

For Actions/Services not included as contributing to meeting the Increased or Improved Services Requirement:

Students to be Served:	Location(s):
(Select from All, Students with Disabilities, or Specific Student Groups)	(Select from All Schools, Specific Schools, and/or Specific Grade Spans):
All	All Schools

All Schools

OR

For Actions/Services included as contributing to meeting the Increased or Improved Services Requirement:

Students to be Served:	Scope of Services:	Location(s):
(Select from English Learners, Foster Youth, and/or Low Income)	(Select from LEA-wide, Schoolwide, or Limited to Unduplicated Student Group(s))	(Select from All Schools, Specific Schools, and/or Specific Grade Spans)

Actions/Services

B-5. 100% of core teachers will be appropriately


assigned and hold a valid CA Teaching Credential

Select from New, Modified, or Unchanged for 2017-18	Select from New, Modified, or Unchanged for 2018-19	Select from New, Modified, or Unchanged for 2019-20
Modified	Modified	Modified
2017-18 Actions/Services	2018-19 Actions/Services	2019-20 Actions/Services
Teacher Credentialing	Teacher Credentialing	Teacher Credentialing

B-5. We will continue to ensure 100% of core

B-5. 100% of core teachers will be appropriately

assigned and hold a valid CA Teaching Credential



Year	2017-18	2018-19	2019-20
Amount	\$27,500	\$26,000	\$26,000
Source	Title II & Educator Effectiveness Grant	Title II & Educator Effectiveness Grant	Title II & Educator Effectiveness Grant
Budget Reference	5833	5833	5833

(Select from New Goal, Modified Goal, or Unchanged Goal)

Unchanged Goal

Goal 3

School environment will be safe and welcoming for all students

State and/or Local Priorities addressed by this goal:

State Priorities:

Local Priorities: 1, 6

Identified Need:

In order to be ready to learn, students need to know they are in a safe environment. While Rocketship Discovery Prep has a strong foundation in positive behavioral practices, including implementation of the Positive Behavioral Intervention and Supports (PBIS) framework, we believe it is critical to maintain these high standards.

Expected Annual Measurable Outcomes

Metrics/Indicators	Baseline	2017-18	2018-19	2019-20
3 rd – 5 th grade student survey: % of students that believe school is a safe environment to learn	2016-17 Actual: 74%	2017-18 Actual: 65%	2018-19 Actual: 67%	2019-20 Target: 70%
Parent survey: % of parents that believe school is safe	2016-17 Actual: 82%	2017-18 Actual: 76%	2018-19 Actual: 81%	2019-20 Target: 85%

Planned Actions / Services

Complete a copy of the following table for each of the LEA's Actions/Services. Duplicate the table, including Budgeted Expenditures, as needed.

Action

For Actions/Services not included as contributing to meeting the Increased or Improved Services Requirement:

Students to be Served:

Location(s):

(Select from All, Students with Disabilities, or Specific Student Groups)

(Select from All Schools, Specific Schools, and/or Specific Grade Spans):

OR

For Actions/Services included as contributing to meeting the Increased or Improved Services Requirement:

Students to be Served:	Scope of Services:	Location(s):
(Select from English Learners, Foster Youth, and/or Low Income)	(Select from LEA-wide, Schoolwide, or Limited to Unduplicated Student Group(s))	(Select from All Schools, Specific Schools, and/or Specific Grade Spans)
English Learners, Low Income	Schoolwide	All Schools

Actions/Services

Select from New, Modified, or Unchanged for 2017-18	Select from New, Modified, or Unchanged for 2018-19	Select from New, Modified, or Unchanged for 2019-20
Unchanged	Modified	Modified

2017-18 Actions/Services

BOM

C-1. Rocketship Discovery Prep employs a Business Operations Manager to manage support staff and oversee the daily operations of the school including the school breakfast and lunch program, arrival and dismissal, and the safety and cleanliness of all common spaces. This position is critical to meeting RDP's and the state's goals for student safety and maintaining facilities.

2018-19 Actions/Services

BOM

C-1. Rocketship Discovery Prep employs a Business Operations Manager to manage support staff and oversee the daily operations of the school including the school breakfast and lunch program, arrival and dismissal, and the safety and cleanliness of all common spaces. This position is critical to meeting RDP's and the state's goals for student safety and maintaining facilities. Next year, our BOM will report directly to their principal instead of a NeST manager. We hope this integrates the BOM and Principal work more closely.

2019-20 Actions/Services

BOM

C-1. Rocketship Discovery Prep employs a Business Operations Manager to manage support staff and oversee the daily operations of the school including the school breakfast and lunch program, arrival and dismissal, and the safety and cleanliness of all common spaces. This position is critical to meeting Rocketship Discovery Prep's and the state's goals for student safety and maintaining facilities. Next year, our BOM will continue to report directly to their principal instead of a NeST manager so the BOM and the Principal work more closely together. We will continue to provide the additional regional director coaching support for the BOM.

Year	2017-18	2018-19	2019-20
Amount	BOM: \$103,125	Business Operations Manager (BOM): \$103,125	Business Operations Manager (BOM): \$104,156
Source	LCFF S+C	LCFF S+C	LCFF S+C
Budget Reference	2301	2301	2301

Action 2

For Actions/Services not included as contributing to meeting the Increased or Improved Services Requirement:

Students to be Served:	Location(s):
(Select from All, Students with Disabilities, or Specific Student Groups)	(Select from All Schools, Specific Schools, and/or Specific Grade Spans):
All	All Schools

OR

For Actions/Services included as contributing to meeting the Increased or Improved Services Requirement:

Students to be Served:	Scope of Services:	Location(s):
(Select from English Learners, Foster Youth, and/or Low Income)	(Select from LEA-wide, Schoolwide, or Limited to Unduplicated Student Group(s))	(Select from All Schools, Specific Schools, and/or Specific Grade Spans)

Actions/Services

Select from New, Modified, or Unchanged for 2017-18	Select from New, Modified, or Unchanged for 2018-19	Select from New, Modified, or Unchanged for 2019-20
Unchanged	Unchanged	Unchanged

2017-18 Actions/Services

School Maintenance

C-2. We ensure that school facilities are in good repair through preventative maintenance. This includes annual inspections aligned with state Office of Public School Construction Facilities Inspection tool. As a result, we invest in necessary repairs and upgrades to ensure the school is a safe and welcoming environment for students, families and staff.

Rocketship Discovery Prep will invest in new furniture to replace aging furniture items. This contributes to a feeling of safety in the classroom.

Teachers will be given a stipend for purchases related to decorating their room, and/or outfitting their classroom with additional materials not covered under the instructional supply budget.

2018-19 Actions/Services

School Maintenance

C-2. We ensure that school facilities are in good repair through preventative maintenance. This includes annual inspections aligned with state Office of Public School Construction Facilities Inspection tool. As a result, we invest in necessary repairs and upgrades to ensure the school is a safe and welcoming environment for students, families and staff.

Rocketship Discovery Prep will invest in new furniture to replace aging furniture items. This contributes to a feeling of safety in the classroom.

Teachers will be given a stipend for purchases related to decorating their room, and/or outfitting their classroom with additional materials not covered under the instructional supply budget.

2019-20 Actions/Services

School Maintenance

C-2. We ensure that school facilities are in good repair through preventative maintenance. This includes annual inspections aligned with state Office of Public School Construction Facilities Inspection tool. As a result, we invest in necessary repairs and upgrades to ensure the school is a safe and welcoming environment for students, families and staff.

Rocketship Discovery Prep will invest in new furniture to replace aging furniture items. This contributes to a feeling of safety in the classroom.

Teachers will be given a stipend for purchases related to decorating their room, and/or outfitting their classroom with additional materials not covered under the instructional supply budget.

Budgeted Expenditures

Year	2017-18	2018-19	2019-20
Amount	Building repairs: \$57,566	Building repairs: \$62,120	Building repairs: \$62,120
		Furniture: \$9,120	Furniture: \$8,374
		Teacher room: \$12,000	Teacher room: \$12,000
Source	LCFF Base	LCFF Base	LCFF Base
Budget	5601	5601	5601
Reference		4430	4430
		4330	4330

Action

For Actions/Services not included as contributing to meeting the Increased or Improved Services Requirement:			
		Location(s): (Select from All Schools, Specific Schools, and/or Specific Grade Spans):	
All		All Schools	
	(OR	
For Actions/Services included as contributing	g to meeting the Increa	sed or Improved Service	ces Requirement:
Students to be Served:	Scope of Services:		Location(s):
(Select from English Learners, Foster Youth, and/or Low Income)	(Select from LEA-wide, School Unduplicated Student Group		(Select from All Schools, Specific Schools, and/or Specific Grade Spans)
Actions/Services Select from New, Modified, or Unchanged for 2017-18	Select from New, Modifie 2018-19	d, or Unchanged for	Select from New, Modified, or Unchanged for 2019-20
Modified	Modified		Modified
2017-18 Actions/Services Custodial Services + Supplies C-3. In order to provide a safe and clean environment in which teachers can focus on teaching, students can focus on learning, and school leaders can focus on leading, we employ a custodial team to ensure the daily upkeep of the campus and to identify any safety concerns or necessary repairs of the building. The quality of custodial services can vary dramatically. The Rocketship network is in the process of negotiating a network-wide contract for custodial services. This will provide more	2018-19 Actions/Serv Custodial Services + Supp C-3. In order to provide a environment in which tea teaching, students can focus chool leaders can focus of custodial team to ensure campus and to identify an necessary repairs of the best of the services of the services.	safe and clean chers can focus on cus on learning, and on leading, we employ a the daily upkeep of the by safety concerns or	2019-20 Actions/Services Custodial Services + Supplies C-3. In order to provide a safe and clean environment in which teachers can focus on teaching, students can focus on learning, and school leaders can focus on leading, we utilize a custodial service to ensure the daily upkeep of the campus and to identify any safety concerns or necessary repairs of the building.

Year	2017-18	2018-19	2019-20
Amount	Custodial Services: \$75,719	Custodial Services + Supplies: \$73,399	Custodial Services + Supplies: \$73,399
Source	LCFF Base	LCFF Base	LCFF Base
Budget Reference	5821	5821	5821

Action 4

For Actions/Services not included as contributing to meeting the Increased or Improved Services Requirement:

Students to be Served:	Location(s):
(Select from All, Students with Disabilities, or Specific Student Groups)	(Select from All Schools, Specific Schools, and/or Specific Grade Spans):

OR

For Actions/Services included as contributing to meeting the Increased or Improved Services Requirement:

Students to be Served:	Scope of Services:	Location(s):
(Select from English Learners, Foster Youth, and/or Low Income)	(Select from LEA-wide, Schoolwide, or Limited to Unduplicated Student Group(s))	(Select from All Schools, Specific Schools, and/or Specific Grade Spans)
English Learners, Low Income	Schoolwide	All Schools

Actions/Services

Select from New, Modified, or Unchanged for 2017-18	Select from New, Modified, or Unchanged for 2018-19	Select from New, Modified, or Unchanged for 2019-20
Unchanged	Unchanged	

2017-18 Actions/Services

Support Staff

C-4. In order to continue to strengthen our systems and operations we invest in staff to support daily transition points such as arrival, dismissal, lunch and recess. These transitions represent a significant percentage of behavior issues on

2018-19 Actions/Services

Support Staff

C-4. In order to continue to strengthen our systems and operations we invest in staff to support daily transition points such as arrival, dismissal, lunch and recess. These transitions represent a significant percentage of behavior issues on

2019-20 Actions/Services

Operations Specialists

C-4. In order to continue to strengthen our systems and operations we invest in staff to support daily transition points such as arrival, dismissal, lunch and recess. These transitions represent a significant percentage of behavior issues on



Year	2017-18	2018-19	2019-20
Amount	Support Staff: \$149,378	Support Staff: \$151,070	Operations Specialists: \$152,849
Source	Support Staff Compensation, LCFF S+C	LCFF S+C	LCFF S+C
Budget Reference	2201	2201	2201

Action 5

For Actions/Services not included as contributing to meeting the Increased or Improved Services Requirement:

Students to be Served:	Location(s):
(Select from All, Students with Disabilities, or Specific Student Groups)	(Select from All Schools, Specific Schools, and/or Specific Grade Spans):

OR

For Actions/Services included as contributing to meeting the Increased or Improved Services Requirement:

Students to be Served:	Scope of Services:	Location(s):
(Select from English Learners, Foster Youth, and/or Low Income)	(Select from LEA-wide, Schoolwide, or Limited to Unduplicated Student Group(s))	(Select from All Schools, Specific Schools, and/or Specific Grade Spans)
English Learners, Foster, Low Income	Schoolwide	All

Actions/Services

Select from New, Modified, or Unchanged for	Select from New, Modified, or Unchanged for	Select from New, Modified, or Unchanged for
2017-18	2018-19	2019-20
New	Modified	Modified

2017-18 Actions/Services

Security Services

Rocketship Discovery Prep will be able to hire additional security services for their campus. These include patrols for weekends to ensure no one is using our space unauthorized or during nights. The goal is to reduce unauthorized people on campus and issues that make families feel unsafe, such as graffiti.

2018-19 Actions/Services

Police Partnership

The BOM connected with the San Jose police department to train teacher and working on a protocol for lockdowns. The police department also helped communicate these important issues to families and will observe the next lockdown drill.

2019-20 Actions/Services

Police Partnership

The school will build upon the 18-19 work of the Community Engagement team to establish safety training opportunities with local law enforcement in which School Liaison officers will train key staff members who can then train additional school staff for drills and procedures.

Budgeted Expenditures

Year	2017-18	2018-19	2019-20
Amount	Security Services: \$7,000	Security - \$5,000	Security - \$5,000
Source	LCFF S+C	LCFF S+C	LCFF S+C
Budget Reference	5823	5823	5823

(Select from New Goal, Modified Goal, or Unchanged Goal)

Unchanged Goal

Goal 4

Rocketship students will become self-motivated, competent, and lifelong learners and will develop a deep love of learning

State and/or Local Priorities addressed by this goal:

State Priorities: 5, 6

Local Priorities: 7, 8

Identified Need:

In order to close the achievement gap, Rocketeers must continue to value education beyond their time at Rocketship. We recognize our students must develop life-long academic skills in elementary school in order to success once their graduate from Rocketship. We see a need to increase our level of student engagement to ensure that students are invest in their education. We want our students to come to school every day and enjoy it.

Suspension rate indicator, schoolwide and by subgroup

Expected Annual Measurable Outcomes

Metrics/Indicators	Baseline	2017-18	2018-19	2019-20
Chronic absenteeism	2016-17 Actuals	2017-18 Actuals	2018-19 Estimates	2019-20 Targets
rate	All Students: 14%	All Students: 16%	All Students: 15.3%	All Students: <10%
	SED: 14%	SED: 17%	SED:	SED:
	EL:11%	EL: 13%	EL:	EL:
	SPED: 26%	SPED: 15%	SPED:	SPED:
Attendance rate (ADA)	2016-17 Actuals	2017-18 Actuals	2018-19 Estimates	2019-20 Targets
	All Students: 94.2%	All Students: 94.4%	All Students: 94.6%	All Students: >95%

Suspension rate	2016-17 Actuals	2017-18 Actuals	2018-19 Estimates	2019-20 Targets
	All Students: 2.7%	All Students: 2.0%	All Students: 2.1%	All Students: <1%
	SED: 2.8%	SED: 1.8%	SED:	SED:
	EL: 3%	EL: 1.5%	EL:	EL:
	SPED: 8.1%	SPED: 8.1%	SPED:	SPED:
Expulsion rate	2016-17 Actuals	2017-18 Actuals	2018-19 Estimates	2019-20 Targets
	All Students: 0%	All Students: 0%	All Students: 0%	All Students: 0%

Planned Actions / Services

Complete a copy of the following table for each of the LEA's Actions/Services. Duplicate the table, including Budgeted Expenditures, as needed.

Action 1

For Actions/Services not included as contributing to meeting the Increased or Improved Services Requirement:

Students to be Served:	Location(s):
(Select from All, Students with Disabilities, or Specific Student Groups)	(Select from All Schools, Specific Schools, and/or Specific Grade Spans):

OR

For Actions/Services included as contributing to meeting the Increased or Improved Services Requirement:

Students to be Served:	Scope of Services:	Location(s):
(Select from English Learners, Foster Youth, and/or Low Income)	(Select from LEA-wide, Schoolwide, or Limited to Unduplicated Student Group(s))	(Select from All Schools, Specific Schools, and/or Specific Grade Spans)
English Learners, Foster, Low Income	Schoolwide	All Schools

Actions/Services

Select from New, Modified, or Unchanged for 2017-18	Select from New, Modified, or Unchanged for 2018-19	Select from New, Modified, or Unchanged for 2019-20
Unchanged	Unchanged	Unchanged

2017-18 Actions/Services

Enrichment

D-1. Enrichment is a critical component of a students' education at Rocketship. In addition to aligning with CCSS standards, time spent in the Enrichment Center provides students with fun and engaging activities that increase their focus and commitment during core instruction. The **Enrichment Center Coordinators provide students** with the opportunity to engage in physical education, art, and various other enrichment activities. The Coordinators play a critical role in strengthening school culture. Importantly, enrichment also provides an opportunity for students to excel and show off talents that may not be immediately apparent in a general education setting. For our Special Education students, this can be an especially motivating and engaging portion of their day.

2018-19 Actions/Services

Enrichment

D-1. Enrichment is a critical component of a students' education at Rocketship. In addition to aligning with CCSS standards, time spent in the Enrichment Center provides students with fun and engaging activities that increase their focus and commitment during core instruction. The Enrichment Center Coordinators provide students with the opportunity to engage in physical education, art, and other interests. The Coordinators play a critical role in strengthening school culture. Importantly, enrichment also provides an opportunity for students to excel and show off talents that may not be immediately apparent in a general education setting.

2019-20 Actions/Services

Enrichment

D-1. Enrichment is a critical component of a students' education at Rocketship. In addition to aligning with CCSS standards, time spent in the Enrichment Center provides students with fun and engaging activities that increase their focus and commitment during core instruction. The Enrichment Center Coordinators provide students with the opportunity to engage in physical education, art, and other interests. The Coordinators play a critical role in strengthening school culture. Importantly, enrichment also provides an opportunity for students to excel and show off talents that may not be immediately apparent in a general education setting.

Budgeted Expenditures

Year	2017-18	2018-19	2019-20
Amount	Enrichment Coordinators: \$133,200	Enrichment Coordinators: \$133,200	Enrichment Coordinators: \$134,532
Source	LCFF S+C	LCFF S+C	LCFF S+C
Budget Reference	2101	2201	2201

Action 2

For Actions/Services not included as contributing to meeting the Increased or Improved Services Requirement:

Students to be Served:

Location(s):

(Select from All, Students with Disabilities, or Specific Student Groups)

(Select from All Schools, Specific Schools, and/or Specific Grade Spans):

OR

For Actions/Services included as contributing to meeting the Increased or Improved Services Requirement:

Scone of Services:

Students to be Served.	ocope of definices.	Location(s).
(Select from English Learners, Foster Youth, and/or Low Income)	(Select from LEA-wide, Schoolwide, or Limited to Unduplicated Student Group(s))	(Select from All Schools, Specific Schools, and/or Specific Grade Spans)
English Learners, Low Income	Schoolwide	All Schools
Actions/Services		
Select from New, Modified, or Unchanged for	Select from New, Modified, or Unchanged for	Select from New, Modified, or Unchanged for
2017-18	2018-19	2019-20

2017-18 Actions/Services

Students to be Served.

Field Trips

D-2. Field Trips provide an important opportunity to both deepen students' learning and increase engagement. Many of the field trips taken are science and/or social studies related, enabling teachers to integrate the learning into their thematic units back in the classroom. In addition, parents often attend field trips with their students, thereby increasing parental engagement as well. The cornerstone of our field trip experience is Fifth Grade Camp. Each year, Rocketship 5th graders goes to Groveland, CA for one week of hiking, science lessons, outdoor exploration and camp fun. For many Rocketeers, this is one of their first experiences leaving home.

2018-19 Actions/Services

Field Trips

D-2. Field Trips provide an important opportunity to both deepen students' learning and increase engagement. Many of the field trips taken are science and/or social studies related, enabling teachers to integrate the learning into their thematic units back in the classroom. In addition, parents often attend field trips with their students, thereby increasing parental engagement as well. The cornerstone of our field trip experience is Fifth Grade Camp. Each year, Rocketship 5th graders goes to Groveland, CA for one week of hiking, science lessons, outdoor exploration and camp fun. For many Rocketeers, this is one of their first experiences leaving home.

2019-20 Actions/Services

Field Trips

Location(s):

D-2. Field Trips provide an important opportunity to both deepen students' learning and increase engagement. Many of the field trips taken are science and/or social studies related, enabling teachers to integrate the learning into their thematic units back in the classroom. In addition, parents often attend field trips with their students, thereby increasing parental engagement as well. The cornerstones of our field trip experience are Fourth and Fifth Grade Camp. Each year, Rocketship 4th graders attend a three-day overnight Outdoor Education program, and Rocketship 5th graders go to Groveland, CA for one week of hiking, science lessons, outdoor exploration and fun. For many Rocketeers, this is one of their first experiences leaving home.

Budgeted Expenditures

Year	2017-18	2018-19	2019-20
Amount	Field Trips: \$38,500	Field Trips: \$38,500	Field Trips: \$38,500
Source	LCFF S+C	LCFF S+C	LCFF S+C
Budget Reference	5860	5860	5860

Action 3

For Actions/Services not included as contributing to meeting the Increased or Improved Services Requirement:

Students to be Served: Location(s):

(Select from All, Students with Disabilities, or Specific Student Groups)

(Select from All Schools, Specific Schools, and/or Specific Grade Spans):

OR

For Actions/Services included as contributing to meeting the Increased or Improved Services Requirement:

Students to be Served:	Scope of Services:	Location(s):
(Select from English Learners, Foster Youth, and/or Low Income)	(Select from LEA-wide, Schoolwide, or Limited to Unduplicated Student Group(s))	(Select from All Schools, Specific Schools, and/or Specific Grade Spans)
English Learners, Foster, Low Income	Schoolwide	All Schools

Actions/Services

Select from New, Modified, or Unchanged for 2017-18	Select from New, Modified, or Unchanged for 2018-19	Select from New, Modified, or Unchanged for 2019-20
Modified	Modified	

2017-18 Actions/Services

Social Emotional Learning

D-3. RDP has been using Positive Behavior Intervention and Supports (PBIS) since the school opened. The fundamental purpose of PBIS is to create learning environments that are more consistent, predictable, positive, and safe, which helps our students develop their socio-emotional intelligence. One key component of PBIS is

2018-19 Actions/Services


Social Emotional Learning

D-3. RDP has been using Positive Behavior Intervention and Supports (PBIS) since the school opened. The fundamental purpose of PBIS is to create learning environments that are more consistent, predictable, positive, and safe, which helps our students develop their socio-emotional intelligence. One key component of PBIS is

2019-20 Actions/Services

Social Emotional Learning

D-3. RDP has been using Positive Behavior Intervention and Supports (PBIS) since the school opened. The fundamental purpose of PBIS is to create learning environments that are more consistent, predictable, positive, and safe, which helps our students develop their socio-emotional intelligence. One key component of PBIS is



Year	2017-18	2018-19	2019-20
Amount	Instructional Supplies: \$5,740	Instructional Supplies: \$5,370	Instructional Supplies: \$5,184
	Educational Consultants: \$7,000	Educational Consultants: \$14,000	Educational Consultants: \$14,000
Source	LCFF Base	LCFF S+C	LCFF S+C
Budget	4340	4340	4340
Reference	5804	5804	5804

Action 4

For Actions/Services not included as contributing to meeting the Increased or Improved Services Requirement:

Students to be Served: (Select from All, Students with Disabilities, or Specific Student Groups) Location(s): (Select from All Schools, Specific Schools, and/or Specific Grade Spans):

For Actions/Services included as contributing	g to meeting the Increased or Improved Services Requirement:

Students to be Served: (Select from English Learners, Foster Youth, and/or Low Income)	Scope of Services: (Select from LEA-wide, Schoolwide, or Limited to Unduplicated Student Group(s))	Location(s): (Select from All Schools, Specific Schools, and/or Specific Grade Spans)
English Learners, Foster Youth, Low Income	Schoolwide	All Schools
Actions/Services Select from New, Modified, or Unchanged for 2017-18	Select from New, Modified, or Unchanged for 2018-19	Select from New, Modified, or Unchanged for 2019-20
Implemented in 2019-20	Implemented in 2019-20	New
2017-18 Actions/Services N/A	2018-19 Actions/Services N/A	2019-20 Actions/Services After School Programming D-4. RDP will run an afterschool program to provide our students with additional academic exposure. The after-school program combines homework help/tutoring, enrichment, including opportunity for physical activity and family education services. The after school program helps our unduplicated pupils by providing additional time to focus on structured academics, as well as helps our parents who are in need of high-quality after school options for their children.

Year	2017-18	2018-19	2019-20
Amount	N/A	N/A	After School Program: \$150,000
Source			LCFF S+C
Budget Reference			5911

(Select from New Goal, Modified Goal, or Unchanged Goal)

Unchanged Goal

Goal 5

Rocketship parents are engaged in their students' education

State and/or Local Priorities addressed by this goal:

State Priorities:

Local Priorities: 3, 5, 8

Identified Need:

We seek to increase engagement among parents and students alike. We view parents as critical partners in our work of educating students. Rocketship Discovery Prep has a number of effective parent engagement strategies, including a sophisticated parent council structure, upon which we will continue to build.

Expected Annual Measurable Outcomes

Metrics/Indicators	Baseline	2017-18	2018-19	2019-20
Parent attendance: % of parents attending an average of at least one school event per month	2016-17 Actual: 26%	2017-18 Actual: 38%	2018-19 Actual:	2019-20 Target:

Parent survey: % of	2016-17 Actual: 82%	2017-18 Actual: 86%	2018-19 Actual: 83%	2019-20 Target: >85%
parents that are				
satisfied overall with				
their school				

Planned Actions / Services

Complete a copy of the following table for each of the LEA's Actions/Services. Duplicate the table, including Budgeted Expenditures, as needed.

Action 1

For Actions/Services not included as contributing to meeting the Increased or Improved Services Requirement:

Students to be Served: (Select from All, Students with Disabilities, or Specific Student Groups) All Location(s): (Select from All Schools, Specific Schools, and/or Specific Grade Spans): All

OR

For Actions/Services included as contributing to meeting the Increased or Improved Services Requirement:

Students to be Served:	Scope of Services:	Location(s):
(Select from English Learners, Foster Youth, and/or Low Income)	(Select from LEA-wide, Schoolwide, or Limited to Unduplicated Student Group(s))	(Select from All Schools, Specific Schools, and/or Specific Grade Spans)

Actions/Services

Select from New, Modified, or Unchanged for 2017-18	Select from New, Modified, or Unchanged for 2018-19	Select from New, Modified, or Unchanged for 2019-20
Modified	Modified	Modified

2017-18 Actions/Services

Parent involvement E-1. Community Events: RDP hosts many special events during the year to engage parents and families. These events include community meetings, exhibition nights, and other school events. In order to support these efforts, RDP

2018-19 Actions/Services


Parent involvement

E-1. Community Events: RDP hosts many special events during the year to engage parents and families. These events include community meetings, exhibition nights, and other school events. In order to support these efforts, RDP

2019-20 Actions/Services

Parent involvement

E-1. **Community Events:** RDP hosts many special events during the year to engage parents and families. These events include community meetings, exhibition nights, and other school events. In order to support these efforts, RDP



Year	2017-18	2018-19	2019-20
Amount	Parent Appreciation and Materials: \$10,780	Parent Appreciation and Materials: \$10,170	Parent Appreciation and Materials: \$9,984
Source	LCFF Base	LCFF Base	LCFF Base
Budget	5822	5822	5822
Reference	4510	4510	4510

Action 2

For Actions/Services not included as contributing to meeting the Increased or Improved Services Requirement:

Students to be Served:

OR

For Actions/Services included as contributing to meeting the Increased or Improved Services Requirement:

The state of the s			
Students to be Served: (Select from English Learners, Foster Youth, and/or Low Income)	Scope of Services: (Select from LEA-wide, Schoolwide, or Limited to Unduplicated Student Group(s))	Location(s): (Select from All Schools, Specific Schools, and/or Specific Grade Spans)	
English Learners, Low Income	Schoolwide	All	
Actions/Services Select from New, Modified, or Unchanged for 2017-18	Select from New, Modified, or Unchanged for 2018-19	Select from New, Modified, or Unchanged for 2019-20	
Modified	Modified	Modified	
2017-18 Actions/Services Parent Outreach	2018-19 Actions/Services Parent Outreach	2019-20 Actions/Services Parent Outreach	

the school year for parents to interact with RDP staff. The school offers monthly forums for parents to provide feedback as well as learn in depth about school activities. This enables parents to become a more active participant in their child's education. This will start over the summer. The registration days before school, which have typically just been a day to turn in paperwork, will focus more on school culture and parental engagement so that parents have a better understanding of expectations for behavior, attendance and truancy before the school year starts.

E-2. RDP provides many opportunities throughout

E-2. RDP provides many opportunities throughout the school year for parents to interact with RDP staff. The school offers monthly forums for parents to provide feedback as well as learn in depth about school activities. This enables parents to become a more active participant in their child's education.

This starts each summer with school orientation. We implemented orientation for the first time last year and found it really successful so will continue to do so. RDP will also hold Office Hours over the summer to help parents with registering their students.

E-2. RDP provides many opportunities throughout the school year for parents to interact with RDP staff. The school offers monthly forums for parents to provide feedback as well as learn in depth about school activities. This enables parents to become a more active participant in their child's education.

We also survey our parents annually. We analyze the data and meet with parents to review the results and seek further input on the actions moving forward.

Budgeted Expenditures

Year	2017-18	2018-19	2019-20
Amount	Parent Outreach: \$9,727	Parent Outreach – School Leader Comp: \$9,727	Parent Outreach – School Leader Comp: \$9,727

Source	LCFF S+C	LCFF S+C	LCFF S+C
Budget Reference	1101	1101	1101

Action 3

For Actions/Services not included as contributing to meeting the Increased or Improved Services Requirement:

Students to be Served: Location(s):

(Select from All, Students with Disabilities, or Specific Student Groups) (Select from All Schools, Specific Schools, and/or Specific Grade Spans):

All Schools

OR

For Actions/Services included as contributing to meeting the Increased or Improved Services Requirement:

Students to be Served: Scope of Services: Location(s):

(Select from English Learners, Foster Youth, and/or Low Income)

(Select from LEA-wide, Schoolwide, or Limited to Unduplicated Student Group(s))

(Select from All Schools, Specific Schools, and/or Specific Grade Spans)

Actions/Services

Select from New, Modified, or Unchanged for Select from N 2017-18 2018-19

Select from New, Modified, or Unchanged for 2018-19

Select from New, Modified, or Unchanged for 2019-20

Modified Modified Modified

2017-18 Actions/Services

Office Manager

E-3. Rocketship's Office Managers are the face of the school to students and families. Office Managers oversee much of the communication that goes directly to families and coordinate many parent engagement efforts, including parent volunteerism and community events. Office Managers are critical to our efforts to engage families in their children's learning and the school

2018-19 Actions/Services

Office Manager

E-3. Rocketship's Office Managers are the face of the school to students and families. Office Managers oversee much of the communication that goes directly to families and coordinate many parent engagement efforts, including parent volunteerism and community events. Office Managers are critical to our efforts to engage families in their children's learning and the school

2019-20 Actions/Services

Office Manager

E-3. Rocketship's Office Managers are the face of the school to students and families. Office Managers oversee much of the communication that goes directly to families and coordinate many parent engagement efforts, including parent volunteerism and community events. Office Managers are critical to our efforts to engage



Budgeted Expenditures

Year	2017-18	2018-19	2019-20
Amount	Office Manager: \$79,875	Office Manager: \$81,875	Office Manager: \$82,694
Source	OM Compensation, LCFF Base	LCFF Base	LCFF Base
Budget Reference	2401	2401	2401

Demonstration of Increased or Improved Services for Unduplicated Pupils

LCAP Year: 2019-20

Estimated Supplemental and Concentration Grant Funds	Percentage to Increase or Improve Services
\$733,849	15.40%

Describe how services provided for unduplicated pupils are increased or improved by at least the percentage identified above, either qualitatively or quantitatively, as compared to services provided for all students in the LCAP year.

Identify each action/service being funded and provided on a schoolwide or LEA-wide basis. Include the required descriptions supporting each schoolwide or LEA-wide use of funds (see instructions).

The three most significant ways that RDP improves services for our unduplicated pupils are through our Personalized Learning Program, our intensive teacher professional development and coaching, and our commitment to involving parents in their student's education. Personalized learning is about reaching each student with the right content at the right time using the right method of instruction. Our teachers lead the learning process for every single student we serve in both whole group grade level instruction and differentiated instruction that meets students at their individual level. We use tutors and adaptive online learning programs to augment teacher led instruction and provide valuable time for students to practice new concepts and develop the mastery they need to advance. This is especially helpful for our unduplicated students who may have very different needs from their peer students. Every week, all teachers receive at least four hours of support outside the classroom, are observed by Assistant Principals at least twice, receive at least two hours of professional development, and have a one-on-one meeting with their coaches. This helps our teachers better understand how to meet the needs of their students, particularly EL, Foster Youth and low-income students. Finally, Rocketship parents are actively engaged in our schools, from reading in the classroom to chaperoning field trips. We also develop parent leaders in our schools and communities to become powerful advocates for their children. These are opportunities that parents of EL and low income students are not always afforded, and research shows that students with involved parents do better in school.

Following are the specific Actions and Services contributing to meeting the Increased or Improved Services Requirement:

Goal 1 Action 2 (EL, Foster, Low Income):

Personalized Learning: RTI Curriculum and Tutors, Learning Lab Materials, Leveled Libraries, Online Learning Programs, Chromebooks, Technology Support Consultants, Printing and Reproduction Budget

Goal 1 Action 4 (English Learners):

Guided Language Acquisition Design (GLAD) Professional Development through Project GLAD to support staff to embed ELD principles throughout program, deliver explicit ELD instruction, and tutoring as needed.

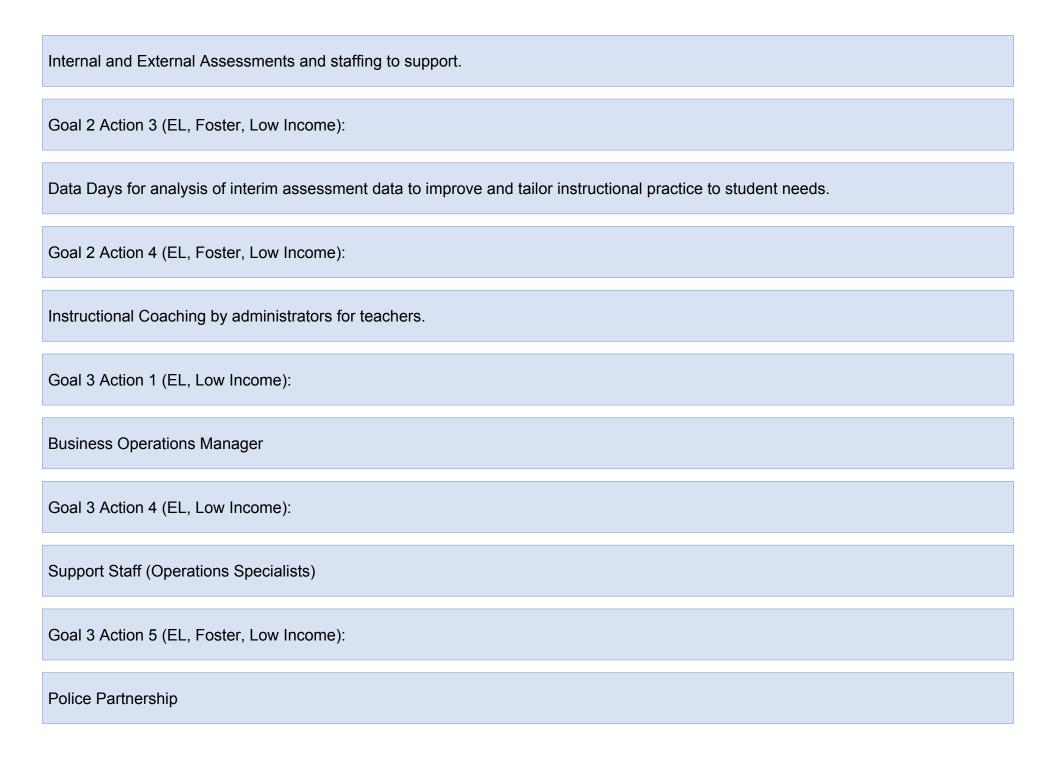
Goal 1 Action 5 (ELs, Low Income):

Love of Reading Campaign

Goal 2 Action 1 (EL, Foster, Low Income):

Summer Professional Development to ensure foundational knowledge in culture and classroom. Weekly PD targeting areas of need and personalizing supports for teachers. PD Fund to provide additional learning opportunities to veteran teachers.

Goal 2 Action 2 (EL, Foster, Low Income)



Goal 4 Action 1 (EL, Foster, Low Income):
Enrichment offerings such as PE, arts, science.
Goal 4 Action 2 (EL, Foster, Low Income):
Field Trips
Goal 4 Action 3 (EL, Foster, Low Income):
Social Emotional Learning instruction and supports
Goal 4 Action 4 (EL, Foster, Low Income):
Afterschool Program
Goal 5 Action 2 (EL, Foster, Low Income):
Parent Outreach

Addendum

The Local Control and Accountability Plan (LCAP) and Annual Update Template documents and communicates local educational agencies' (LEAs) actions and expenditures to support student outcomes and overall performance. The LCAP is a three-year plan, which is reviewed and updated annually, as required. Charter schools may complete the LCAP to align with the term of the charter school's budget, typically one year, which is submitted to the school's authorizer. The LCAP and Annual Update Template must be completed by all LEAs each year.

For school districts, the LCAP must describe, for the school district and each school within the district, goals and specific actions to achieve those goals for all students and each student group identified by the Local Control Funding Formula (LCFF) (ethnic, socioeconomically disadvantaged, English learners, foster youth, pupils with disabilities, and homeless youth), for each of the state priorities and any locally identified priorities.

For county offices of education, the LCAP must describe, for each county office of education-operated school and program, goals and specific actions to achieve those goals for all students and each LCFF student group funded through the county office of education (students attending juvenile court schools, on probation or parole, or expelled under certain conditions) for each of the state priorities and any locally identified priorities. School districts and county offices of education may additionally coordinate and describe in their LCAPs services funded by a school district that are provided to students attending county-operated schools and programs, including special education programs.

If a county superintendent of schools has jurisdiction over a single school district, the county board of education and the governing board of the school district may adopt and file for review and approval a single LCAP consistent with the requirements in Education Code (EC) sections 52060, 52062, 52066, 52068, and 52070. The LCAP must clearly articulate to which entity's budget (school district or county superintendent of schools) all budgeted and actual expenditures are aligned.

Charter schools must describe goals and specific actions to achieve those goals for all students and each LCFF subgroup of students including students with disabilities and homeless youth, for each of the state priorities that apply for the grade levels served or the nature of the program operated by the charter school, and any locally identified priorities. For charter schools, the inclusion and description of goals for state priorities in the LCAP may be modified to meet the grade levels served and the nature of the programs provided, including modifications to reflect only the statutory requirements explicitly applicable to charter schools in the EC. Changes in LCAP goals and actions/services for charter schools that result from the annual update process do not necessarily constitute a material revision to the school's charter petition.

For questions related to specific sections of the template, please see instructions below:

Instructions: Linked Table of Contents

Plan Summary

Annual Update

Stakeholder Engagement

Goals, Actions, and Services

Planned Actions/Services

Demonstration of Increased or Improved Services for Unduplicated Students

For additional questions or technical assistance related to completion of the LCAP template, please contact the local county office of education, or the CDE's Local Agency Systems Support Office at: 916-319-0809 or by email at: lcff@cde.ca.gov.

Plan Summary

The LCAP is intended to reflect an LEA's annual goals, actions, services and expenditures within a fixed three-year planning cycle. LEAs must include a plan summary for the LCAP each year.

When developing the LCAP, enter the appropriate LCAP year, and address the prompts provided in these sections. When developing the LCAP in year 2 or year 3, enter the appropriate LCAP year and replace the previous summary information with information relevant to the current year LCAP.

In this section, briefly address the prompts provided. These prompts are not limits. LEAs may include information regarding local program(s), community demographics, and the overall vision of the LEA. LEAs may also attach documents (e.g., the California School Dashboard data reports) if desired and/or include charts illustrating goals, planned outcomes, actual outcomes, or related planned and actual expenditures.

An LEA may use an alternative format for the plan summary as long as it includes the information specified in each prompt and the budget summary table.

The reference to California School Dashboard means the California School Dashboard adopted by the State Board of Education under *EC* Section 52064.5.

Comprehensive Support and Improvement

An LEA with a school or schools identified for comprehensive support and improvement (CSI) under the Every Student Succeeds Act must respond to the following prompts:

- Schools Identified: Identify the schools within the LEA that have been identified for CSI.
- **Support for Identified Schools:** Describe how the LEA supported the identified schools in developing CSI plans that included a school-level needs assessment, evidence-based interventions, and the identification of any resource inequities to be addressed through the implementation of the CSI plan.
- Monitoring and Evaluating Effectiveness: Describe how the LEA will monitor and evaluate the implementation and effectiveness of the CSI plan to support student and school improvement.

Annual Update

The planned goals, expected outcomes, actions/services, and budgeted expenditures must be copied verbatim from the previous year's* approved LCAP; in addition, list the state and/or local priorities addressed by the planned goals. Minor typographical errors may be corrected.

* For example, for LCAP year 2017/18 of the 2017/18 – 2019/20 LCAP, review the goals in the 2016/17 LCAP. Moving forward, review the goals from the most recent LCAP year. For example, LCAP year 2020/21 will review goals from the 2019/20 LCAP year, which is the last year of the 2017/18 – 2019/20 LCAP.

Annual Measurable Outcomes

For each goal in the prior year, identify and review the actual measurable outcomes as compared to the expected annual measurable outcomes identified in the prior year for the goal.

Actions/Services

Identify the planned Actions/Services and the budgeted expenditures to implement these actions toward achieving the described goal. Identify the **actual** actions/services implemented to meet the described goal and the estimated actual annual expenditures to implement the actions/services. As applicable, identify any changes to the students or student groups served, or to the planned location of the actions/services provided.

Analysis

Using actual annual measurable outcome data, including data from the California School Dashboard, analyze whether the planned actions/services were effective in achieving the goal. Respond to the prompts as instructed.

- Describe the overall implementation of the actions/services to achieve the articulated goal. Include a discussion of relevant challenges and successes experienced with the implementation process.
- Describe the overall effectiveness of the actions/services to achieve the articulated goal as measured by the LEA.

- Explain material differences between Budgeted Expenditures and Estimated Actual Expenditures. Minor variances in expenditures or a dollar-for-dollar accounting is not required.
- Describe any changes made to this goal, expected outcomes, metrics, or actions and services to achieve this goal as a
 result of this analysis and analysis of the data provided in the California School Dashboard, as applicable. Identify where
 those changes can be found in the LCAP.

Stakeholder Engagement

Meaningful engagement of parents, students, and other stakeholders, including those representing the student groups identified by LCFF, is critical to the development of the LCAP and the budget process. *EC* identifies the minimum consultation requirements for school districts and county offices of education as consulting with teachers, principals, administrators, other school personnel, local bargaining units of the school district, parents, and pupils in developing the LCAP. *EC* requires charter schools to consult with teachers, principals, administrators, other school personnel, parents, and pupils in developing the LCAP. In addition, *EC* Section 48985 specifies the requirements for the translation of notices, reports, statements, or records sent to a parent or guardian.

The LCAP should be shared with, and LEAs should request input from, school site-level advisory groups, as applicable (e.g., school site councils, English Learner Advisory Councils, student advisory groups, etc.), to facilitate alignment between school-site and district-level goals and actions. An LEA may incorporate or reference actions described in other plans that are being undertaken to meet specific goals.

Instructions: The stakeholder engagement process is an ongoing, annual process. The requirements for this section are the same for each year of a three-year LCAP. When developing the LCAP, enter the appropriate LCAP year, and describe the stakeholder engagement process used to develop the LCAP and Annual Update. When developing the LCAP in year 2 or year 3, enter the appropriate LCAP year and replace the previous stakeholder narrative(s) and describe the stakeholder engagement process used to develop the current year LCAP and Annual Update.

School districts and county offices of education: Describe the process used to consult with the Parent Advisory Committee, the English Learner Parent Advisory Committee, parents, students, school personnel, the LEA's local bargaining units, and the community to inform the development of the LCAP and the annual review and analysis for the indicated LCAP year.

Charter schools: Describe the process used to consult with teachers, principals, administrators, other school personnel, parents, and students to inform the development of the LCAP and the annual review and analysis for the indicated LCAP year.

Describe how the consultation process impacted the development of the LCAP and annual update for the indicated LCAP year, including the goals, actions, services, and expenditures.

Goals, Actions, and Services

LEAs must include a description of the annual goals, for all students and each LCFF identified group of students, to be achieved for each state priority as applicable to type of LEA. An LEA may also include additional local priorities. This section shall also include a description of the specific planned actions an LEA will take to meet the identified goals, and a description of the expenditures required to implement the specific actions.

School districts and county offices of education: The LCAP is a three-year plan, which is reviewed and updated annually, as required.

Charter schools: The number of years addressed in the LCAP may align with the term of the charter schools budget, typically one year, which is submitted to the school's authorizer. If year 2 and/or year 3 is not applicable, charter schools must specify as such.

New, Modified, Unchanged

As part of the LCAP development process, which includes the annual update and stakeholder engagement, indicate if the goal, identified need, related state and/or local priorities, and/or expected annual measurable outcomes for the current LCAP year or future LCAP years are modified or unchanged from the previous year's LCAP; or, specify if the goal is new.

Goal

State the goal. LEAs may number the goals using the "Goal #" box for ease of reference. A goal is a broad statement that describes the desired result to which all actions/services are directed. A goal answers the question: What is the LEA seeking to achieve?

Related State and/or Local Priorities

List the state and/or local priorities addressed by the goal. The LCAP must include goals that address each of the state priorities, as applicable to the type of LEA, and any additional local priorities; however, one goal may address multiple priorities. (Link to State Priorities)

Identified Need

Describe the needs that led to establishing the goal. The identified needs may be based on quantitative or qualitative information, including, but not limited to, results of the annual update process or performance data from the California School Dashboard, as applicable.

Expected Annual Measurable Outcomes

For each LCAP year, identify the metric(s) or indicator(s) that the LEA will use to track progress toward the expected outcomes. LEAs may identify metrics for specific student groups. Include in the baseline column the most recent data associated with this metric or indicator available at the time of adoption of the LCAP for the first year of the three-year plan. The most recent data

associated with a metric or indicator includes data as reported in the annual update of the LCAP year immediately preceding the three-year plan, as applicable. The baseline data shall remain unchanged throughout the three-year LCAP. In the subsequent year columns, identify the progress to be made in each year of the three-year cycle of the LCAP. Consider how expected outcomes in any given year are related to the expected outcomes for subsequent years.

The metrics may be quantitative or qualitative, but at minimum an LEA must use the applicable required metrics for the related state priorities, in each LCAP year as applicable to the type of LEA. For the student engagement priority metrics, as applicable, LEAs must calculate the rates as described in the <u>LCAP Template Appendix</u>, sections (a) through (d).

Planned Actions/Services

For each action/service, the LEA must complete either the section "For Actions/Services not included as contributing to meeting Increased or Improved Services Requirement" or the section "For Actions/Services included as contributing to meeting the Increased or Improved Services Requirement." The LEA shall not complete both sections for a single action.

For Actions/Services Not Contributing to Meeting the Increased or Improved Services Requirement

Students to be Served

The "Students to be Served" box is to be completed for all actions/services except for those which are included by the LEA as contributing to meeting the requirement to increase or improve services for unduplicated students. Indicate in this box which students will benefit from the actions/services by entering "All", "Students with Disabilities", or "Specific Student Group(s)". If "Specific Student Group(s)" is entered, identify the specific student group(s) as appropriate.

Location(s)

Identify the location where the action/services will be provided. If the services are provided to all schools within the LEA, the LEA must identify "All Schools". If the services are provided to specific schools within the LEA or specific grade spans only, the LEA must enter "Specific Schools" or "Specific Grade Spans". Identify the individual school or a subset of schools or grade spans (e.g., all high schools or grades K-5), as appropriate.

Charter schools operating more than one site, authorized within the same charter petition, may choose to distinguish between sites by entering "Specific Schools" and identifying the site(s) where the actions/services will be provided. For charter schools operating only one site, "All Schools" and "Specific Schools" may be synonymous and, therefore, either would be appropriate. Charter schools may use either term provided they are used in a consistent manner through the LCAP.

For Actions/Services Contributing to Meeting the Increased or Improved Services Requirement:

Students to be Served

For any action/service contributing to the LEA's overall demonstration that it has increased or improved services for unduplicated students above what is provided to all students (see Demonstration of Increased or Improved Services for Unduplicated Students section, below), the LEA must identify the unduplicated student group(s) being served.

Scope of Service

For each action/service contributing to meeting the increased or improved services requirement, identify the scope of service by indicating "LEA-wide", "Schoolwide", or "Limited to Unduplicated Student Group(s)". The LEA must identify one of the following three options:

- If the action/service is being funded and provided to upgrade the entire educational program of the LEA, enter "LEA-wide."
- If the action/service is being funded and provided to upgrade the entire educational program of a particular school or schools, enter "schoolwide".
- If the action/service being funded and provided is limited to the unduplicated students identified in "Students to be Served", enter "Limited to Unduplicated Student Group(s)".

For charter schools and single-school school districts, "LEA-wide" and "Schoolwide" may be synonymous and, therefore, either would be appropriate. For charter schools operating multiple schools (determined by a unique CDS code) under a single charter, use "LEA-wide" to refer to all schools under the charter and use "Schoolwide" to refer to a single school authorized within the same charter petition. Charter schools operating a single school may use "LEA-wide" or "Schoolwide" provided these terms are used in a consistent manner through the LCAP.

Location(s)

Identify the location where the action/services will be provided. If the services are provided to all schools within the LEA, the LEA must indicate "All Schools". If the services are provided to specific schools within the LEA or specific grade spans only, the LEA must enter "Specific Schools" or "Specific Grade Spans". Identify the individual school or a subset of schools or grade spans (e.g., all high schools or grades K-5), as appropriate.

Charter schools operating more than one site, authorized within the same charter petition, may choose to distinguish between sites by entering "Specific Schools" and identify the site(s) where the actions/services will be provided. For charter schools operating only one site, "All Schools" and "Specific Schools" may be synonymous and, therefore, either would be appropriate. Charter schools may use either term provided they are used in a consistent manner through the LCAP.

Actions/Services

For each LCAP year, identify the actions to be performed and services provided to meet the described goal. Actions and services that are implemented to achieve the identified goal may be grouped together. LEAs may number the action/service using the "Action #" box for ease of reference.

New/Modified/Unchanged:

- Enter "New Action" if the action/service is being added in any of the three years of the LCAP to meet the articulated goal.
- Enter "Modified Action" if the action/service was included to meet an articulated goal and has been changed or modified in any way from the prior year description.
- Enter "Unchanged Action" if the action/service was included to meet an articulated goal and has not been changed or modified in any way from the prior year description.
 - o If a planned action/service is anticipated to remain unchanged for the duration of the plan, an LEA may enter "Unchanged Action" and leave the subsequent year columns blank rather than having to copy/paste the action/service into the subsequent year columns. Budgeted expenditures may be treated in the same way as applicable.

Note: The goal from the prior year may or may not be included in the current three-year LCAP. For example, when developing year 1 of the LCAP, the goals articulated in year 3 of the preceding three-year LCAP will be from the prior year.

Charter schools may complete the LCAP to align with the term of the charter school's budget that is submitted to the school's authorizer. Accordingly, a charter school submitting a one-year budget to its authorizer may choose not to complete the year 2 and year 3 portions of the "Goals, Actions, and Services" section of the template. If year 2 and/or year 3 is not applicable, charter schools must specify as such.

Budgeted Expenditures

For each action/service, list and describe budgeted expenditures for each school year to implement these actions, including where those expenditures can be found in the LEA's budget. The LEA must reference all fund sources for each proposed expenditure. Expenditures must be classified using the California School Accounting Manual as required by *EC* sections 52061, 52067, and 47606.5.

Expenditures that are included more than once in an LCAP must be indicated as a duplicated expenditure and include a reference to the goal and action/service where the expenditure first appears in the LCAP.

If a county superintendent of schools has jurisdiction over a single school district, and chooses to complete a single LCAP, the LCAP must clearly articulate to which entity's budget (school district or county superintendent of schools) all budgeted expenditures are aligned.

Demonstration of Increased or Improved Services for Unduplicated Students

This section must be completed for each LCAP year. When developing the LCAP in year 2 or year 3, copy the "Demonstration of Increased or Improved Services for Unduplicated Students" table and enter the appropriate LCAP year. Using the copy of the section, complete the section as required for the current year LCAP. Retain all prior year sections for each of the three years within the LCAP.

Estimated Supplemental and Concentration Grant Funds

Identify the amount of funds in the LCAP year calculated on the basis of the number and concentration of low income, foster youth, and English learner students as determined pursuant to *California Code of Regulations*, Title 5 (5 *CCR*) Section 15496(a)(5).

Percentage to Increase or Improve Services

Identify the percentage by which services for unduplicated pupils must be increased or improved as compared to the services provided to all students in the LCAP year as calculated pursuant to 5 *CCR* Section 15496(a)(7).

Consistent with the requirements of 5 *CCR* Section 15496, describe how services provided for unduplicated pupils are increased or improved by at least the percentage calculated as compared to services provided for all students in the LCAP year. To improve services means to grow services in quality and to increase services means to grow services in quantity. This description must address how the action(s)/service(s) limited for one or more unduplicated student group(s), and any schoolwide or districtwide action(s)/service(s) supported by the appropriate description, taken together, result in the required proportional increase or improvement in services for unduplicated pupils.

If the overall increased or improved services include any actions/services being funded and provided on a schoolwide or districtwide basis, identify each action/service and include the required descriptions supporting each action/service as follows.

For those services being provided on an LEA-wide basis:

- For school districts with an unduplicated pupil percentage of 55% or more, and for charter schools and county offices of education: Describe how these services are **principally directed to** and **effective in** meeting its goals for unduplicated pupils in the state and any local priorities.
- For school districts with an unduplicated pupil percentage of less than 55%: Describe how these services are principally directed
 to and effective in meeting its goals for unduplicated pupils in the state and any local priorities. Also describe how the services
 are the most effective use of the funds to meet these goals for its unduplicated pupils. Provide the basis for this determination,
 including any alternatives considered, supporting research, experience or educational theory.

For school districts only, identify in the description those services being funded and provided on a schoolwide basis, and include the required description supporting the use of the funds on a schoolwide basis:

- For schools with 40% or more enrollment of unduplicated pupils: Describe how these services are **principally directed to** and **effective in** meeting its goals for its unduplicated pupils in the state and any local priorities.
- For school districts expending funds on a schoolwide basis at a school with less than 40% enrollment of unduplicated pupils: Describe how these services are **principally directed to** and how the services are **the most effective use of the funds to** meet its goals for English learners, low income students and foster youth, in the state and any local priorities.

State Priorities

Priority 1: Basic Services addresses the degree to which:

- A. Teachers in the LEA are appropriately assigned and fully credentialed in the subject area and for the pupils they are teaching;
- B. Pupils in the school district have sufficient access to the standards-aligned instructional materials; and
- C. School facilities are maintained in good repair.

Priority 2: Implementation of State Standards addresses:

- A. The implementation of state board adopted academic content and performance standards for all students, which are:
 - a. English Language Arts Common Core State Standards (CCSS) for English Language Arts
 - b. Mathematics CCSS for Mathematics
 - c. English Language Development (ELD)
 - d. Career Technical Education
 - e. Health Education Content Standards
 - f. History-Social Science
 - g. Model School Library Standards
 - h. Physical Education Model Content Standards
 - i. Next Generation Science Standards
 - j. Visual and Performing Arts
 - k. World Language; and
- B. How the programs and services will enable English learners to access the CCSS and the ELD standards for purposes of gaining academic content knowledge and English language proficiency.

Priority 3: Parental Involvement addresses:

- A. The efforts the school district makes to seek parent input in making decisions for the school district and each individual school site;
- B. How the school district will promote parental participation in programs for unduplicated pupils; and
- C. How the school district will promote parental participation in programs for individuals with exceptional needs.

Priority 4: Pupil Achievement as measured by all of the following, as applicable:

- A. Statewide assessments:
- B. The percentage of pupils who have successfully completed courses that satisfy University of California (UC) or California State University (CSU) entrance requirements, or programs of study that align with state board approved career technical educational standards and framework;
- C. The percentage of English learner pupils who make progress toward English proficiency as measured by the English Language Proficiency Assessments for California (ELPAC);
- D. The English learner reclassification rate;
- E. The percentage of pupils who have passed an advanced placement examination with a score of 3 or higher; and
- F. The percentage of pupils who participate in, and demonstrate college preparedness pursuant to, the Early Assessment Program, or any subsequent assessment of college preparedness.

Priority 5: Pupil Engagement as measured by all of the following, as applicable:

- A. School attendance rates;
- B. Chronic absenteeism rates;
- C. Middle school dropout rates;
- D. High school dropout rates; and
- E. High school graduation rates;

Priority 6: School Climate as measured by all of the following, as applicable:

- A. Pupil suspension rates;
- B. Pupil expulsion rates; and
- C. Other local measures, including surveys of pupils, parents, and teachers on the sense of safety and school connectedness.

Priority 7: Course Access addresses the extent to which pupils have access to and are enrolled in:

- A. A broad course of study including courses described under EC sections 51210 and 51220(a)-(i), as applicable;
- B. Programs and services developed and provided to unduplicated pupils; and
- C. Programs and services developed and provided to individuals with exceptional needs.

Priority 8: Pupil Outcomes addresses pupil outcomes, if available, for courses described under *EC* sections 51210 and 51220(a)-(i), as applicable.

Priority 9: Coordination of Instruction of Expelled Pupils (COE Only) addresses how the county superintendent of schools will coordinate instruction of expelled pupils.

Priority 10. Coordination of Services for Foster Youth (COE Only) addresses how the county superintendent of schools will coordinate services for foster children, including:

- A. Working with the county child welfare agency to minimize changes in school placement
- B. Providing education-related information to the county child welfare agency to assist in the delivery of services to foster children, including educational status and progress information that is required to be included in court reports;
- C. Responding to requests from the juvenile court for information and working with the juvenile court to ensure the delivery and coordination of necessary educational services; and
- D. Establishing a mechanism for the efficient expeditious transfer of health and education records and the health and education passport.

Local Priorities address:

- A. Local priority goals; and
- B. Methods for measuring progress toward local goals.

APPENDIX A: PRIORITIES 5 AND 6 RATE CALCULATION INSTRUCTIONS

For the purposes of completing the LCAP in reference to the state priorities under *EC* sections 52060 and 52066, as applicable to type of LEA, the following shall apply:

- (a) "Chronic absenteeism rate" shall be calculated as follows:
 - (1) The number of K-8 students who were absent 10 percent or more of the school days excluding students who were:
 - (A) enrolled less than 31 days
 - (B) enrolled at least 31 days but did not attend at least one day
 - (C) flagged as exempt in the district attendance submission. K-8 students are considered to be exempt if they:
 - (i) are enrolled in a Non-Public School
 - (ii) receive instruction through a home or hospital instructional setting
 - (iii) are attending a community college full-time.
 - (2) The number of students who meet the enrollment requirements.
 - (3) Divide (1) by (2).
- (b) "High school dropout rate" shall be calculated as follows:
 - (1) The number of cohort members who dropout by the end of year 4 in the cohort where "cohort" is defined as the number of first-time grade 9 pupils in year 1 (starting cohort) plus pupils who transfer in, minus pupils who transfer out, emigrate, or die during school years 1, 2, 3, and 4.
 - (2) The total number of cohort members.
 - (3) Divide (1) by (2).
- (c) "High school graduation rate" shall be calculated as follows:
 - (1) For a 4-Year Cohort Graduation Rate:
 - (A) The number of students in the cohort who earned a regular high school diploma by the end of year 4 in the cohort.
 - (B) The total number of students in the cohort.
 - (C) Divide (1) by (2).
 - (2) For a Dashboard Alternative Schools Status (DASS) Graduation Rate:
 - (A) The number of students who either graduated as grade 11 students or who earned any of the following:
 - (i) a regular high school diploma

- (ii) a High School Equivalency Certificate
- (iii) an adult education diploma
- (iv) a Certificate of Completion and was eligible for the California Alternative Assessment if under the age of 20.
- (B) The number of students in the DASS graduation cohort.
- (C) Divide (1) by (2).
- (d) "Suspension rate" shall be calculated as follows:
 - (1) The unduplicated count of pupils involved in one or more incidents for which the pupil was suspended during the academic year (July 1 June 30).
 - (2) The unduplicated count of pupils with a primary, secondary, or short-term enrollment during the academic year (July 1 June 30).
 - (3) Divide (1) by (2).
- (e) "Expulsion rate" shall be calculated as follows:
 - (1) The unduplicated count of pupils involved in one or more incidents for which the pupil was expelled during the academic year (July 1 June 30).
 - (2) The unduplicated count of pupils with a primary, secondary, or short-term enrollment during the academic year (July 1 June 30).
 - (3) Divide (1) by (2).

NOTE: Authority cited: Sections 42238.07 and 52064, *Education Code*. Reference: Sections 2574, 2575, 42238.01, 42238.02, 42238.03, 42238.07, 47605, 47605.6, 47606.5, 48926, 52052, 52060, 52061, 52062, 52063, 52064, 52066, 52067, 52068, 52069, 52070, 52070.5, and 64001,; 20 U.S.C. Sections 6312 and 6314.

APPENDIX B: GUIDING QUESTIONS

Guiding Questions: Annual Review and Analysis

- 1) How have the actions/services addressed the needs of all pupils and did the provisions of those services result in the desired outcomes?
- 2) How have the actions/services addressed the needs of all subgroups of pupils identified pursuant to *EC* Section 52052, including, but not limited to, English learners, low-income pupils, and foster youth; and did the provision of those actions/services result in the desired outcomes?
- 3) How have the actions/services addressed the identified needs and goals of specific school sites and were these actions/services effective in achieving the desired outcomes?
- 4) What information (e.g., quantitative and qualitative data/metrics) was examined to review progress toward goals in the annual update?
- 5) What progress has been achieved toward the goal and expected measurable outcome(s)? How effective were the actions and services in making progress toward the goal? What changes to goals, actions, services, and expenditures are being made in the LCAP as a result of the review of progress and assessment of the effectiveness of the actions and services?
- 6) What differences are there between budgeted expenditures and estimated actual annual expenditures? What were the reasons for any differences?

Guiding Questions: Stakeholder Engagement

- 1) How have applicable stakeholders (e.g., parents and pupils, including parents of unduplicated pupils and unduplicated pupils identified in *EC* Section 42238.01; community members; local bargaining units; LEA personnel; county child welfare agencies; county office of education foster youth services programs, court-appointed special advocates, and other foster youth stakeholders; community organizations representing English learners; and others as appropriate) been engaged and involved in developing, reviewing, and supporting implementation of the LCAP?
- 2) How have stakeholders been included in the LEA's process in a timely manner to allow for engagement in the development of the LCAP?
- 3) What information (e.g., quantitative and qualitative data/metrics) was made available to stakeholders related to the state priorities and used by the LEA to inform the LCAP goal setting process? How was the information made available?

- 4) What changes, if any, were made in the LCAP prior to adoption as a result of written comments or other feedback received by the LEA through any of the LEA's engagement processes?
- 5) What specific actions were taken to meet statutory requirements for stakeholder engagement pursuant to *EC* sections 52062, 52068, or 47606.5, as applicable, including engagement with representatives of parents and guardians of pupils identified in *EC* Section 42238.01?
- 6) What specific actions were taken to consult with pupils to meet the requirements 5 CCR Section 15495(a)?
- 7) How has stakeholder involvement been continued and supported? How has the involvement of these stakeholders supported improved outcomes for pupils, including unduplicated pupils, related to the state priorities?

Guiding Questions: Goals, Actions, and Services

- 1) What are the LEA's goal(s) to address state priorities related to "Conditions of Learning": Basic Services (Priority 1), the Implementation of State Standards (Priority 2), and Course Access (Priority 7)?
- 2) What are the LEA's goal(s) to address state priorities related to "Pupil Outcomes": Pupil Achievement (Priority 4), Pupil Outcomes (Priority 8), Coordination of Instruction of Expelled Pupils (Priority 9 COE Only), and Coordination of Services for Foster Youth (Priority 10 COE Only)?
- 3) What are the LEA's goal(s) to address state priorities related to parent and pupil "Engagement": Parental Involvement (Priority 3), Pupil Engagement (Priority 5), and School Climate (Priority 6)?
- 4) What are the LEA's goal(s) to address any locally-identified priorities?
- 5) How have the unique needs of individual school sites been evaluated to inform the development of meaningful district and/or individual school site goals (e.g., input from site level advisory groups, staff, parents, community, pupils; review of school level plans; in-depth school level data analysis, etc.)?
- 6) What are the unique goals for unduplicated pupils as defined in *EC* Section 42238.01 and groups as defined in *EC* Section 52052 that are different from the LEA's goals for all pupils?
- 7) What are the specific expected measurable outcomes associated with each of the goals annually and over the term of the LCAP?
- 8) What information (e.g., quantitative and qualitative data/metrics) was considered/reviewed to develop goals to address each state or local priority?
- 9) What information was considered/reviewed for individual school sites?
- 10) What information was considered/reviewed for subgroups identified in EC Section 52052?
- 11)What actions/services will be provided to all pupils, to subgroups of pupils identified pursuant to *EC* Section 52052, to specific school sites, to English learners, to low-income pupils, and/or to foster youth to achieve goals identified in the LCAP?
- 12) How do these actions/services link to identified goals and expected measurable outcomes?

13) What expenditures support changes to actions/services as a result of the goal identified? Where can these expenditures be found in the LEA's budget?

Prepared by the California Department of Education, January 2019